

NON-AGENDA

October 25, 2019

Board Policy EL-7 Communication and Support to the Board The BAOs shall inform and support the Board in its work.

Page	CEO BULLETIN & NEWSLETTERS
3	CEO Bulletin: 10/18/19 – 10/24/19
	BOARD MEMBER REQUESTS & INFORMATIONAL ITEMS
8	BMR/IBMR Weekly Reports: 10/24/19
9	Memo from Sue Tippets to the Board, dated 10/21/9, regarding summary of spending and activities related to homeless encampments provided to the Office of Councilmember Dev Davis (BMR-19-0013).
13	Memo from Nina Hawk to the Board, dated 10/18/19, regarding redline version of Resolution 19-69 support of Governor Newsome's proposed Delta Conveyance.
36	Memo from Darin Taylor to the Board, dated 10/25/19, providing the Monthly and Quarterly Report of Investments as of September 30, 2019.
	INCOMING BOARD CORRESPONDENCE
78	Board Correspondence Weekly Report: 10/247/19
79	Letter from Pam Tobin, Director, San Juan Water District, to the Board, dated 10/18/19, informing of her nomination to the office of ACWA Vice President.
80	Email from Param Mehtra to the Board, dated 10/18/19, requesting assistance with researching trends of water usage by looking at public awareness methods (C-19-0245).
81	Email from Eddie Truong, Director of Government and Community Relations, The Silicon Valley Organization, to the Board, dated 10/21/19, conveying opposition to any consideration of a Project Labor Agreement for the District's capital projects (C-19-0246).
83	Email from Ok Sun and Richard Kim to the Board, dated 10/22/19, regarding low income senior parcel tax exemption (C-19-0247).
85	Email from Mary Lou Hughes to the Board, dated 10/22/19, regarding garbage along Penitencia Creek (C-19-0248).
87	Email from Sharon Root to the Board, dated 10/21/19, regarding creek campers on Upper Penitencia Creek (C-19-0249).
	OUTGOING BOARD CORRESPONDENCE
89	Email from Candice Kwok-Smith on behalf of Director Kremen to Marina Lipkind, dated 10/21/19 regarding request to re-evaluate easement on her property (C-19-0235)

- 91 Email for Chair LeZotte, dated 10/24/19, to Param Mehtra, providing information on researching trends of water usage (C-19-0245)
- Email for Chair LeZotte, dated 10/24/19, to Dhruv Khanna providing answers to his questions on the groundwater zones and charges (C-19-0243).

Board correspondence has been removed from the online posting of the Non-Agenda to protect personal contact information. Lengthy reports/attachments may also be removed due to file size limitations. Copies of board correspondence and/or reports/attachments are available by submitting a public records request to publicrecords@valleywater.org.

CEO BULLETIN



To: **Board of Directors**

From: Norma J. Camacho, CEO

Week of October 18 - October 24, 2019

Board Executive Limitation Policy EL-7:

The Board Appointed Officers shall inform and support the Board in its work. Further, a BAO shall 1) inform the Board of relevant trends, anticipated adverse media coverage, or material external and internal changes, particularly changes in the assumptions upon which any Board policy has previously been established and 2) report in a timely manner an actual or anticipated noncompliance with any policy of the Board.

Item	IN THIS ISSUE
<u>1</u>	California Flood Preparedness Week October 19-26, 2019
<u>2</u>	Governor Newsom's Actions on Legislation
<u>3</u>	Public Auction Status of Surplus Property Located at 110 South Sunset Avenue, San Jose, CA 95116
<u>4</u>	Thomson Creek Outfall Repair Safety Protocols
<u>5</u>	U.S. Army Corps of Engineers: Downtown Guadalupe River Public Law 84-99 Bank Repairs
<u>6</u>	Valley Water Recognized as a Healthiest Employer

1. California Flood Preparedness Week | October 19-26, 2019

The California Department of Water Resources is commemorating the 8th Annual California Flood Preparedness Week (CFPW), which runs from October 19-26, 2019. What started as a single event in Sacramento County in 2012 is now being recognized statewide. The purpose of CFPW is to empower local agencies and entities to inform residents about flood risk and flood preparedness using best practices for flood risk communication. CFPW also coordinates federal and state agencies to support local communities' efforts. The goals of this statewide effort are to increase public awareness of flooding and to improve public safety for all Californians.

This year's CFPW theme "The Many Faces of Flooding" highlights how flooding is a statewide problem. California experiences many types of floods, such as alluvial fan, debris flow, coastal, and flash floods. Not every part of California experiences every type of flooding, but the results are the same: without proper preparedness, lives, homes, infrastructure and agriculture are lost, and damage to the environment and economy is likely. Thus, preparing for devastating floods is critical.

A resolution declaring the week of October 19-26, 2019 as Flood Awareness Week in Santa Clara County is being presented to the Valley Water's Board of Directors on October 22, 2019. This

Week of October 18 - October 24, 2019

resolution is in alignment with the Department of Water Resources' CFPW and expresses support for increased public awareness of flood threats and encourages all Santa Clara County residents and businesses to take action to know their flood threat and prepare appropriately for the flood season.

Please come view the CFPW display in the HQ lobby! The display includes an overarching "Get Flood Ready" theme, complete with banners and a PowerPoint presentation with messaging on what to do "Before, During, and After" a flood to be flood ready. There is also a table displaying flood related collateral and samples of items included in an emergency kit. Employees and members of the public visiting our lobby can download one or both emergency apps (ReadySCC and American Red Cross Flood app) to receive a free emergency preparedness starter kit.

Please come by our display and learn about how to keep you and your families safe and prepared during the flood season!

For further information, please contact Rick Callender at (408) 630-2017.

2. Governor Newsom's Actions on Legislation

October 13, 2019 marked the final day for Governor Gavin Newsom to sign or veto legislation passed by the Legislature in 2019. For the year, there were 3,033 bills introduced with 1,042 bills making it to the Governor's desk. Ultimately, he signed 870 bills and vetoed 172. That's a veto rate of 16.5 percent, matching Governor Brown's highest veto rate which occurred in his final year in office.

Most notable for Valley Water are the following legislative actions by Governor Newsom:

- * SIGNED AB 707 (Kalra) Valley Water Minor Public Works Contracting Sponsored by Valley Water, and effective January 1, 2020, raises our agency's competitive bid threshold from \$25,000 to \$50,000.
- * VETOED SB 1 (Atkins) The California Environmental, Public Health, and Workers Defense Act Valley Water had taken a position of "oppose unless amended" due to the negative impacts on the Voluntary Agreements and endangered species in the Delta.
- * VETOED SB 268 (Wiener) Enhanced Transparency for Local Tax Measures Due to challenges in existing law for tiered-rate, progressive taxes, such as Valley Water's Safe, Clean Water parcel tax, the Board had taken a position of "support" and staff had played a leading role in the coalition advocating for the bill. Staff is developing a strategy for how Safe, Clean Water may be renewed under the current law.

In 2019, staff reviewed all 3,033 state bills introduced, tracked 604 with potential impacts to Valley Water, and the Board took positions on 25 bills, supporting 20 and opposing 5. The Office of Government Relations will inform Valley Water staff of new laws taking effect in 2020 and will assist with any implementation as appropriate. You can see the Governor's recent actions on bills with Valley Water positions in the table found in the Monthly Legislative Update provided in the October 22, 2019 Board meeting.

For further information, please contact Bart Broome at (408) 630-4508.

3. Public Auction Status of Surplus Property Located at 110 South Sunset Avenue, San Jose, CA 95116

On October 15, 2019 the Real Estate Unit successfully held the public sale of a surplus property located at 110 South Sunset Avenue, San Jose. There were seven (7) registered bidders. The highest bid was \$573,000, \$108,000 more than the initial asking price of \$465,000. Valley Water is holding a non-refundable deposit of \$46,000 from the successful bidder. The next steps are to go to the Board for approval in November and then close escrow in January 2020.

For further information, please contact Ngoc Nguyen at (408) 630-2632.

4. Thomson Creek Outfall Repair Safety Protocols

In partnership with the City of San Jose, Valley Water performed outfall and soil erosion repairs along Thompson Creek near Yerba Buena Drive in San Jose. Due to aging infrastructure, the existing outfall pipe corroded in various locations resulting in water leaks that led to soil erosion around the pipe. The leaks created a large void/cavern underneath the pipe, sacrificing the integrity of the outfall and causing the creek bank to shift closer to residential properties.

Since the outfall is under the City of San Jose's jurisdiction, Valley Water partnered with the City of San Jose under a Stream Maintenance Program agreement to perform the necessary repairs. Under the agreement, the City of San Jose funded the repairs and Valley Water performed the repairs. In summary, the corroded outfall pipe was removed and replaced with a new 36"x60' pipe. The large void was filled using engineered-fill material and the outfall was reinforced using boulders.

In order to perform this work safely, Valley Water provided contacts for confined space rescue, provided guidance on what forms/permits were needed to be completed, updated staff safety training on the use of personal protective equipment, confined space entry, and control of hazardous energy procedures to prevent accidental water engulfment during repair operations. Additionally, due to jack hammering and chipping the concrete outfall, Valley Water staff were outfitted with the appropriate personal protective equipment, including respiratory protection, and air monitoring for airborne respirable crystalline silica was also conducted.

For further information, please contact Tina Yoke at (408) 630-2385.

5. U.S. Army Corps of Engineers: Downtown Guadalupe River Public Law 84-99 Bank Repairs

Following the winter storms of 2017, the U.S. Army Corps of Engineers (USACE) contacted Valley Water to determine if Valley Water would be seeking rehabilitation assistance for damages to flood control projects within the Public Law 84-99 Rehabilitation Program (PL 84-99). The Downtown Guadalupe River, Lower Coyote Creek, and Uvas Creek Flood Protection Projects, constructed by USACE and maintained by Valley Water, are all eligible for PL 84-99 assistance.

Valley Water requested rehabilitation assistance for several sites on Downtown Guadalupe River and Lower Coyote Creek. After site visits and evaluations, USACE confirmed that two of the sites on Downtown Guadalupe River would be addressed. Both sites, one along the secondary channel downstream of Hedding Street and the other between the Union Pacific Railroad bridge and Julian Street, experienced significant erosion during the storm events.

Week of October 18 - October 24, 2019

Due to delays in regulatory permitting, obtaining temporary access, and construction contracting, USACE was unable to conduct the work in 2017 or 2018. During this period, Valley Water provided review and feedback on USACE's design, and participated in discussions with USACE and regulatory agencies regarding permitting.

USACE awarded a \$600,000 construction contract in summer 2019, and the contractor conducted repair work between September and October 2019. Valley Water attended construction meetings and site visits, provided recommendations to USACE during construction, and accompanied USACE on final walk-through inspections.

For further information, please contact Sue Tippets at (408) 630-2253.

6. Valley Water Recognized as a Healthiest Employer

On Wednesday, September 25, 2019, Valley Water was recognized as the "Healthiest Employer in the San Francisco Bay Area" by Healthiest Employers, LLC and Sequoia Consulting Group for Valley Water's commitment to employee health and wellbeing. The competitive award placed Valley Water first among companies with 500 to 1,999 employees for the second year in a row. Selection and placement were based on a variety of criteria, including culture and leadership commitment, foundational components, strategic planning, communication and marketing, programming and interventions, and reporting and analysis.

This award is in recognition of all the tremendous work done by Valley Water employees to improve their health through exercise, nutrition, meditation and all-around healthy living. The June 2019 ValleyWaterWELL(ness) Fair saw an increase in employee participation and the Valley Water sponsored wellness portal Virgin Pulse is widely used. All this healthy living has led to an actual reduction of over \$600,000 (4%) in our annual health insurance premiums in 2019.

For further information, please contact Norma Camacho at (408) 630-2084.

BOARD MEMBER REQUESTS and Informational Items

Report Name: Board Member Requests

Request	Request Date	Director	BAO/Chief	Staff	Description	20 Days Due Date	Expected Completion Date	Disposition
I-19-0017	10/08/19	Kremen	Richardson	Nguyen	Provide Director Kremen with copies of all letters that have been sent constituents in Director Kremen's district in the last two years regarding CPRU inquires and development proposals.	10/28/19		
R-19-0013	10/08/19	Keegan	Richardson	Tippets	Provide Councilmember Deb Davis office with a brief summary of funds spend and activities perforated in Homeless Encampments.	10/29/19		



MEMORANDUM

FC 14 (08-21-19)

TO: Board of Directors

FROM:

Sue Tippets

SUBJECT:

Summary of Valley Water spending and

DATE:

October 21, 2019

activities related to Homeless Encampments provided to the Office of Councilmember Dev Davis – Responding to BMR No. R-19-0013.

Per a request from San Jose City Councilmember Dev Davis to Director Keegan on October 6 (Board Member Request R-19-0013), Valley Water staff assembled a fact sheet that describes activities performed and funds expended in response to the impact of homeless encampments. This fact sheet was provided to the Councilmember's staff on October 15, 2019.

For additional information, please contact me at 408-630-2253.

Sue Tippets

Deputy Operating Officer

Watersheds Operations and Maintenance

Cc: M. Richardson, J. Collins, M. Ganjoo

Attachment: Homeless Encampment Cleanup Fact Sheet





Homeless Encampment Cleanups (DRAFT)

Valley Water conducts creekside homeless encampment cleanups in coordination with cities and agencies to reduce the amount of trash and pollutants entering local waterways, where it can harm water quality and wildlife as well as increase flood risk.

In addition, Valley Water enters into partnerships with other public agencies and provides grants to nonprofit organizations and public agencies to engage the homeless community through outreach and education.

These efforts are primarily funded by the voter-approved Safe, Clean Water and Natural Flood Protection Program. During FY2014-19, Valley Water expended \$6.53 million on homeless encampment cleanups.

Fast Facts

During FY2014-19, Valley Water has reached the following milestones:

- Encampment cleanups¹: 1,646
- Average number of cleanups annually: 417
- Safe, Clean Water Key Performance Indicator: 52 annual cleanups
- Dollars spent on encampment cleanups: \$6.53 million
- Tons of trash removed: 5,900
- Grants and partnership engaging the homeless population: \$1.26 million

Community Benefits

- Reduces trash and other pollutants entering local waterways
- Improves riparian habitat
- Protects District facilities and reduces flood risk
- Improves the aesthetics of creeks in neighborhoods and parks
- Coordinates efforts among multiple agencies to create lasting solutions

Working with Partners

Since Valley Water does not have police powers or the supportive housing and social services authority, it partners with local cities, agencies and nonprofit advocacy groups to cleanup large encampments along creeks. Through this cooperative effort, local agencies provide police and security

¹ 1 or more structures occupied by an individual or family that is located illegally on Valley Water or other public property. An area where there are no structures, but where personal property is stored is also considered an encampment.

support, and social services, while nonprofit advocacy groups also help provide alternatives to homelessness. Many encampment cleanups are carried out in San José and Gilroy cities. Under this partnership model, the city provides 72-hour notice to encampment residents via posting, security during clean up, sorting, bagging and storage of personal belongings as required by the State for at least 90 days following the cleanup, outreach and support services, landfill disposal costs and disposal of any hazardous wastes. Valley Water provides the cleanup crews and any protective equipment, transportation of the trash to the landfill, and any other equipment needed at the site, and permit coverage.

Grants and Partnerships

Additionally, Valley Water provides funding and grants to other agencies and not-for-profit organizations to reduce the impacts of homeless encampments. Since FY2014, Valley Water has provided \$1.26 million in grants and partnerships. These are part of \$6.57 million Pollution Prevention Partnerships and Grants that Valley Water has awarded during FY14-19.

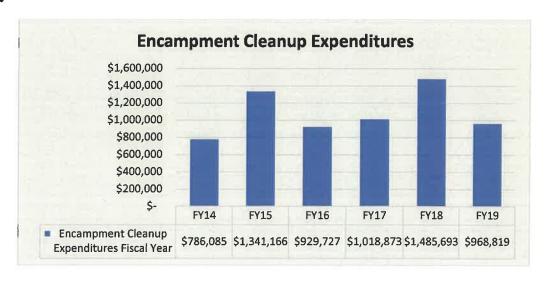
Besides, Valley Water also provides grants and partnerships for cleanup, education, outreach and watershed stewardship activities as well as supports volunteer cleanup efforts, including National River Cleanup Day, California Coast Cleanup Day, the Great American Pick Up and Adopt-A-Creek.

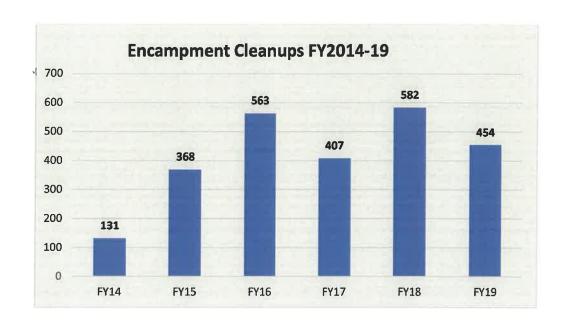
As a result of these efforts by Valley Water, its partners and volunteers, the total volume of trash removed during FY14-19 is estimated at 6,642 tons.

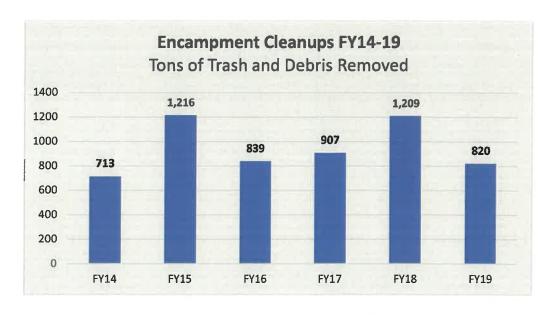
This year, Valley Water also signed an agreement with the City of San José to pay \$200,000 for its police department to conduct patrols targeting criminal activities along local waterways, including Coyote Creek and the Guadalupe River. This pilot program is in response to a growing concern about the potential health and safety risks faced by Valley Water staff and volunteers working along the streams.

Furthermore, Valley Water also works with other stakeholders and agencies on county and Bay Area strategies and initiatives, including the Park Ranger Task Force with the City of San José.

Outcomes:









MEMORANDUM

FC 14 (08-21-19)

TO: Board of Directors

FROM:

Nina Hawk

SUBJECT:

Redline Version of Resolution No. 19-69

Support of Governor Newsom's Proposed

Delta Conveyance

DATE:

10/18/2019

In Valley Water's Board of Directors meeting on September 24, 2019, under Agenda Item 4.1, staff presented the Board with a proposed Resolution and Guiding Principles for participation in the Delta Conveyance Project. In discussion of that Item, the Board requested two changes to the text. The Chair requested staff to follow up by providing the Board with a redline version of the Resolution and Guiding Principles incorporating the requested changes.

The purpose of this memo is to provide a red-line version of the Resolution and Guiding Principles showing the changes that were directed by the Board in the September 24 meeting. Also attached is a conformed copy of the Resolution and Guiding Principles provided by the Clerk of the Board.

Nina Hawk

Chief Operating Officer Water Utility Enterprise

Attachment 1: Board Resolution No. 19-69 Redline Version

BOARD OF DIRECTORS SANTA CLARA VALLEY WATER DISTRICT

RESOLUTION NO. 19 -SUPPORT OF GOVERNOR NEWSOM'S PROPOSED DELTA CONVEYANCE ("GOVERNOR'S PROPOSED PROJECT")

WHEREAS, our mission at the Santa Clara Valley Water District (Valley Water) is to provide Silicon Valley with safe, clean water to support healthy lives, the environment, and economy; and

WHEREAS, the Board of Directors endeavor through our policies and actions to affirm to the residents of Silicon Valley that we are dependable stewards and that Valley Water can be trusted to provide clean, safe, affordable water, and guarantee our water supply for the future; and

WHEREAS, Santa Clara County relies on State Water Project (SWP) and Central Valley Project (CVP) water conveyed through the Sacramento-San Joaquin Bay-Delta (Delta) for 40 percent of its water supply on average; and

WHEREAS, imported water from the Delta and its watershed has played a significant role in recharging the County's groundwater basin, protecting against further land subsidence, and providing for the well-being of the citizens of Santa Clara County; and

WHEREAS, substantial local investments in water use efficiency and conservation, recycled water and groundwater management are essential but cannot cost-effectively replace imported water; and

WHEREAS, Valley Water has long been committed to sustained reliable water supplies as well as environmental stewardship; and

WHEREAS, if no action is taken, Valley Water's SWP and CVP supplies will be vulnerable to risks from declining ecosystem conditions, increasing regulatory restrictions, seismic risks, climate change and sea level rise, resulting in reduced water supply reliability for Santa Clara County; and

WHEREAS, the "Bay-Delta Plan" as proposed by the State Water Resources Control Board may materially cut water deliveries to the San Francisco Public Utility Commission served areas of Santa Clara County, potentially creating more demand upon Valley Water; and

WHEREAS, Governor Newsom, through the California Department of Water Resources (DWR) proposes to develop a single tunnel Delta Conveyance Project; and

WHEREAS, the Delta Conveyance Project is a critical component of the Governor's "balanced portfolio approach" to water, the State of California's blueprint for a "sustainable and resilient future": and

WHEREAS, the Governor's Proposed Project has the potential to protect Valley Water's water supply reliability by upgrading aging infrastructure, thereby reducing the vulnerability of SWP and CVP water supplies to seismic events in the Delta and climate change impacts; and

WHEREAS, the Governor's Proposed Project has the potential to improve access to transfer supplies and increase storage project yield while conveying water across the Delta in a way that is safer for the environment; and

WHEREAS, Valley Water supports the use of unionized labor and Project Labor Agreements (PLAs) to participate in the construction of the Governor's Proposed Project.

NOW, THEREFORE BE IT RESOLVED that the Board of Directors of Valley Water does hereby find, determine, and order as follows:

- Valley Water hereby declares its support for Governor Newsom in his development of a single tunnel Delta Conveyance Project (the Governor's Proposed Project) and adopts the Guiding Principles, attached hereto as Attachment 1, for Participation in the Governor's Proposed Project; and
- 2. Valley Water Directors and staff will use these Guiding Principles to shape Valley Water's participation in the Governor's Proposed Project, including evaluating the Governor's Proposed Project, identifying ways to meet Valley Water's goals, and shaping the project development and any agreements necessary to secure the conditions needed for Valley Water's continued participation and support.

PASSED AND ADOPTED by the Board of Directors of Valley Water by the following vote on September 24, 2019: AYES: Directors NOES: **Directors** ABSENT: Directors ABSTAIN: Directors SANTA CLARA VALLEY WATER DISTRICT By: LINDA LEZOTTE Chair/Board of Directors ATTEST: Michele L. King, CMC

Attachment: Guiding Principles for Participation in Governor Newsom's Proposed Delta Conveyance Project ("Governor's Proposed Project")

Clerk/Board of Directors

Attachment 1

Guiding Principles for Participation in Governor Newsom's Proposed Delta Conveyance Project ("Governor's Proposed Project")

<u>Guiding Principle #1 - Santa Clara County needs are the primary drivers in all our decisions involving the Governor's Proposed Project</u>

Fresno, Huron, Southern California, Discovery Bay, Rio Vista and other places in California have important desires, but providing safe, clean, affordable water for the people, businesses, wildlife and habitat of *Santa Clara County* is our primary focus.

Guiding Principle #2 - We will not allow Silicon Valley values and priorities to be placed at a disadvantage relative to Central Valley Agriculture or Southern California.

We support the Governor's Proposed Project in which all parties pay their fair share and avoid cost shifting to urban users.

Santa Clara County rate payers and *I* or taxpayers should *pay no subsidies* to Central Valley Agriculture or Southern California water users. If anyone pays less than Valley Water on a per acre-foot basis, their benefit from the Governor's Proposed Project should be less than Valley Water's benefit.

Guiding Principle #3 - We are advocating for a flexible approach that addresses Silicon Valley stakeholder and community input.

We take public input seriously, having had over 60 agenda items at properly noticed, public meetings on Delta Conveyance and Valley Water's water master supply plan alone (see Appendix A for a partial list of such meetings).

We support the Governor's Proposed Project that provides for environmental protections for the Delta, that is part of an overall State effort for a portfolio of science-based actions, balanced water portfolio, and that takes into account climate change.

To quote from the recent Baykeeper Issue Brief on the Delta Tunnels:

With a portfolio of science-based actions we can stabilize the Delta ecosystem to prevent fish extinctions while permitting sustainable water exports. Signs of hope and solutions include:

Reduction in tunnel scope to a single smaller tunnel. Several groups, including the Natural Resources Defense Council and the Public Policy Institute of California, have suggested that a single tunnel could help achieve the reliability and resiliency sought by water contractors while maintaining an engineered limit to diversions that would be less susceptible to over-extraction and abuse."

Additionally, to quote Governor: Newsom in his 2019 "State of the State" speech:

"That's why I do support a single tunnel."

"The status quo is not an option."

Attachment 1, Page 3 of 9 "We need to protect our water supply from earthquakes and rising sea levels, preserve delta fisheries and meet the needs of cities and farms."

"We have to get past the old binaries, like farmers versus environmentalists, or North versus South. Our approach can't be 'either/or.' It must be 'yes/and.""

Given that Westlands Water District and certain other agriculture districts have declined to participate in the WaterFix project, we are supportive of a *lower-cost*, *scaled-down*, project relative to the previously planned California WaterFix. Other than one tunnel instead of two which is mandatory, we support considering an approach that incorporates the following objectives:

- a) A reduced intake volume from the original 9,000 cubic feet per second;
- b) A reduced number of intakes on the Sacramento River;
- c) A project that incorporates and ensures less impacts on fisheries and the environment relative to current operations; and
- d) Allows Valley Water elected officials to be actively involved as leaders in the governance of the Governor's Proposed Project to ensure the project is implemented appropriately and to prevent any Southern California or big agriculture water grab.

Any changes to the Governor's Proposed Project that diverge from this principle must be brought before the board before any final agreement is announced.

Guiding Principle #4 - As water is a human right, we must make investments to make sure our water supply meets future needs at a cost affordable by everyone

Valley Water believes in an "all-of-the-above approach" to water supply. We have significant ongoing investments in water conservation. We are looking seriously at highly purified (drinkable) water, recycled water, storm water capture, rainwater capture, grey water usage, etc. We take into account the importance of local supplies and resiliency.

At the same time, the cost of water is an important consideration to our rate payers and we believe that water is a basic human right. Of the options that produce a significant quantity of supply, our imported supply is the lowest cost per unit source available to Valley Water, and the Governor's Proposed Project could help stabilize the increasing cost of our overall supply portfolio. The cost of water is a social justice issue; the Governor's Proposed Project would help keep down the cost of our water supply portfolio and make safe, clean water more affordable.

Consistent with this principle, our support of the Governor's Proposed Project is conditioned on the per acre-foot cost remaining similar to the prior estimates of per acre-foot cost for the California WaterFix, adjusted for the loss of scale inherent in one tunnel.

Guiding Principle #5 - Equity and costs are important.

Those communities and/ or organizations that pay SWP property taxes (funds) and receive on average 85% of their water supply from sources other than Valley Water managed supplies will receive, directly or indirectly and not exceeding the amount of SWP property tax paid as estimated by Valley Water, those funds back in the form of additional, incremental, dedicated, segregated funds exclusively for water conservation programs, potable recycled water, non-potable recycled water (including salinity reductions), options to purchase wastewater, purified water, wastewater treatment plant environmental upgrades, Automatic Meter Infrastructure (AMI) updates, or dedicated environmental focused grants starting in FY 2019 until FY 2024. Upon Valley Water approval of award for a program within the FY 2019-2024 timeframe, the funds shall be reserved for the recipient,

including interest earned, to reimburse eligible expenditures through FY 2033. To unlock these additional, incremental, dedicated funds, the communities and organizations will be required to make at least a 20% match of Valley Water's contribution (with no match required for facilities where Valley Water would have a long-term water supply contract or option for such). If an eligible agency has not gained Valley Water approval for a program by 6/30/2024, the dedicated, segregated funds go back to Valley Water by FY 2026.

Guiding Principle #6 - Any final arrangement must provide flexibility to acquire supplemental water by taking advantage of future wet years to ensure residents have a reliable water supply, no matter what extreme weather the changing climate brings.

Valley Water supports a participation approach, that would allocate the benefits and costs of the Governor's Proposed Project to Valley Water in proportion to its current 2.5% level of participation in the State Water Project ("SWP").

Given the uncertainty around Central Valley Project ("CVP") use of the facilities contemplated under the Governor's Proposed Project, Valley Water shall acquire an additional increment of SWP water supply benefit enabled by the Governor's Proposed Project that would offset projected declines in long-term CVP deliveries as well as strongly advocate for moving our current or future CVP supplies through the Governor's Proposed Project. This objective will lead to our participation in the Governor's Proposed Project for State Water Project deliveries at a higher percentage level than 2.5%.

Additionally, Valley Water shall commit to and/or purchase enough supplies from the Governor's Proposed Project to replace the projected deficit in current imported water supplies over time, and to ensure against future uncertainty. More specifically, we commit to securing sufficient supplemental water supplies if they become available at a reasonable price to avoid a deficit in our water supply, with potentially additional investments to provide insurance against future uncertainty. To optimize the benefits available through participation in the Governor's Proposed Project, we will also seek and evaluate additional storage opportunities.

If we do not act, given competition for limited water supplies in California, undoubtedly, water made available through improvements in the State Water Project and the Bay-Delta will instead go to Central Valley Agriculture and Southern California.

Guiding Principle #7 - Keep negotiating for the best deal for Santa Clara County

Staff shall continue participating in planning discussions with State and federal agencies as well as other prospective Project participants to further define the project, and to develop agreements to secure the conditions needed for Valley Water's support.

Guiding Principle #8 - Public Engagement to be part of the Proposed Project

Stakeholder engagement within the Delta as well as outside the Delta is paramount for the success of the proposed project; therefore public engagement throughout the duration of the project planning, design and construction is necessary by the Delta Conveyance Design and Construction Authority, Delta Conveyance Finance Authority as well as the California Department of Water Resources.

Board Agenda Items and Workshops

- 1. May 10, 2011 Overview of Delta Issues
- 2. August 26, 2011 (Board Workshop)- Secretary of California Natural Resources Agency, John Laird, and several representatives of environmental groups discussed the ecosystem restoration goal of the BDCP.
- 3. October 14, 2011 (Board Workshop) Deputy Secretary of the California Natural Resources Agency, Gerald Meral, and several general managers of California water agencies discussed the water supply reliability goal of the BDCP.
- 4. March 28, 2012 (Board Workshop) Several elected officials and residents of Delta counties discussed the in-Delta perspective on BDCP, along with perspectives from Senior Policy Fellow at the Public Policy Institute of California, Ellen Hanak.
- 5. May 15, 2012 (Board Agenda Item)- Staff prepared a BDCP update following release of the preliminary administrative draft of the BDCP.
- 6. August 7, 2012 (Board Agenda Item) Following the July 25th announcement by the Governor and Obama Administration on key elements of the BDCP proposed project, staff provided an update on the Bay Delta Conservation Plan and results of an opinion survey.
- 7. February 26, 2013 (Board Agenda Item) Prior to the release of the second Administrative Draft of the BDCP, staff provided an update on the BDCP and established a Board Ad Hoc Committee to assist the Board with developing policies relating to the District's engagement in the BDCP.
- 8. October 11, 2013 (Board Workshop)- Director of California Department of Water Resources, Mark Cowin, Undersecretary of California Department of Food and Agriculture, Sandra Schubert, and Economist David Sunding provided an overview of BDCP in relation to other State planning efforts and discussed the statewide economic impacts and perspective on BDCP.
- 9. November 8, 2013 (Board Workshop) California Department of Fish and Wildlife staff and several representatives of environmental and in-Delta interests discussed habitat restoration and conservation in the Delta and the perspectives of in-Delta users
- 10. November 13, 2013 (Board Workshop) Director of Department of Fish and Wildlife Chuck Bonham, technical experts in Delta risks, and BDCP project managers discussed Delta risks, the relevance of BDCP to Delta fisheries, and plan components and analysis.
- 11. December 9, 2013 (Board Workshop) Secretary of California Natural Resources Agency, John Laird and other invited guests provided perspectives on the importance of BDCP to the State, County and economy of Silicon Valley. Staff provided a preliminary analysis of BDCP benefits and costs to Santa Clara County
- 12. January 27, 2014 (Board Workshop) Former Director of the San Francisco Public Utilities Commission's Water System Improvement Program, Julie Labonte, and President and CEO of Hallmark Group Capital Program Management, Chuck Gardner, described implementation of large water supply infrastructure construction projects.
- 13. May 27, 2014 (Board Agenda Item) Following the five 2013–2014 District Board Workshops on BDCP, staff provided an update on Bay Delta Conservation Plan, a summary of the workshops, and responses to Board questions raised during and after the workshops
- 14. July 22, 2014 (Board Agenda Item) Staff presented draft District comments on the Public Review Draft BDCP and its EIR/EIS and on the draft BDCP Implementing Agreement for Board review for consistency with Board Policy. Staff also presented an update on the BDCP and responses to additional Board questions.
- 15. September 23, 2014 (Board Agenda Item) Staff responded to questions and concerns raised by Board Members and the League of Women Voters of California with various aspects of the BDCP

- 16. January 22, 2015 (Board Workshop) Staff and a panel of invited guests described the BDCP adaptive management strategy and the current scientific understanding of habitat restoration in general as well as with respect to BDCP restoration actions.
- 17. May 26, 2015 (Board Agenda Item) Staff provided an update on the BDCP and described the new approach proposed by the State to separately develop California WaterFix and EcoRestore.
- 18. October 27, 2015 (Board Agenda Item) Staff provided an update on the BDCP and the re-circulated draft environmental documents including draft staff comments on the re-circulated documents.
- 19. January 26, 2016 (Workshop) A panel of guests provided updated information and resource agency perspectives on the California WaterFix and California EcoRestore.
- 20. April 15, 2016 (Board Agenda Item) Staff provided an overview of imported water and current issues
- 21. July 12, 2016 (Board Agenda Item) Staff provided an updated business case analysis and a draft District policy statement for the State Water Board hearing on the petition to change the point of diversion for the SWP and CVP
- 22. September 27, 2016 (Board Agenda Item) Update on Implementation of the 2012 Water Supply and Infrastructure Master Plan and Development of the 2017 Water Supply Master Plan (WSMP)
- 23. January 31, 2017 (Board Agenda Item) Update on the 2017 Water Supply Master Plan and Potential Storage Options
- 24. March 14, 2017(Board Agenda Item) Review and confirm proposed Principles related to the Waterfix and receive WaterFix update
- 25. April 25, 2017 (Board Agenda Item) Update on the 2017 Water Supply Master Plan and Alternative Water Supply Strategies
- 26. May 9, 2017(Board Agenda Item) Updated information on the Delta Stewarship Council's Delta Plan, the District's CWF Principles relevant to the Delta Plan amendments
- 27. May 25, 2017 (Board Workshop) Guests Chuck Gardner, John Bednarski, Pat Pettiette, and Bob Goodfellow provide presentation on cost estimation, risk assessment and management, and cost control for the WaterFix
- 28. July 11, 2017 (Board Agenda Item) Update on WaterFix and providing a schedule for future presentations through Fall 2017
- 29. August 22, 2017 1) Analysis of issues facing imported water supply reliability; 2) Update on WaterFix including proposed design and construction management and governance.
- 30. September 12, 2017(Board Agenda Item) California WaterFix water supply analysis, cost and water allocations, and financing.
- 31. October 17, 2017 (Board Workshop) Conditional Support for California WaterFix
- 32. May 2, 2018 (Board Workshop) Update on California WaterFix, Authorization to Execute Agreements, Designation of District Representative, and Adoption of CEQA Findings.
- 33. May 8, 2018 (Board Workshop)- Update on California WaterFix, Authorization to Execute Agreements, Designation of District Representative, and Adoption of CEQA Findings (Continued from May 2, 2018)
- 34. July 6, 2018 (Board Agenda Item) Update on California WaterFix; Approve and Execute the Delta Conveyance Finance Authority Joint Powers Agreement; and Adopt a Resolution for approval of the Delta Conveyance Finance Authority Joint Powers Agreement.
- 35. August 14, 2018 (Board Agenda Item) Update on California WaterFix to Execute agreement between the Department of Water Resources (DWR) and Santa Clara Valley Water District for the advance contribution of money to DWR for preconstruction planning costs for the California WaterFix.
- 36. January 22, 2019 (Board Agenda Item) Receive an update on California WaterFix including updates on implementation and governance, regulatory processes, and various agreements.

37. August 13, 2019 (Board Agenda Item) -- Update on Delta Conveyance Project and Request for Board Direction on Participation in the Delta Conveyance Project

Ad Hoc and Advisory Committee Meetings

- March 18, 2013 BDCP Initial meeting, discuss and define the BDCP Ad Hoc Committee's purpose and intended outcome
- 2. April 9, 2013 BDCP 1) Review scope and purpose of the Committee; 2) Discuss the Delta Stewardship Council's Delta Plan; 3) Overview of BDCP, Chapters 104; 4) Discuss the Natural Resource Defense Council's proposed portfolio-based BDCP alternative
- 3. April 22, 2013 BDCP 1) Overview of BDCP, Chapters 104 (continued from 4/9/13); 2) Overview of BDCP, Chapters 5-7; 3) Discuss the Natural Resource Defense Council's proposed portfolio-based BDCP alternative (continued from 4/9/13)
- May 28, 2013 BDCP 1) Discussion of BDCP EIR/EIS alternatives; 2) Discussion of Conservation Measure 1 Construction Mgmt Structure; 3) delta Dialogues – Discussion Group; 4) BDCP Schedule and Board Workshops
- 5. June 25, 2013 BDCP 1) Overview and discussion of Chapters 8-10; 2) Discussion of Board member communication and outreach
- 6. August 22, 2013 BDCP 1) Overview of the role of science in Delta planning; 2) Schedule for Bay Delta issues and Board communication
- 7. October 9, 2013 BDCP 1) Overview of the Role of Science in Delta Planning (carryover from August 22, 2013 meeting); 2) Update on BDCP; 3) Schedule and future agendas
- 8. December 17, 2013 BDCP 1) Discuss 2013 Board Workshops on BDCP; 2) Discuss potential 2014 Board items; 3) Discuss next steps for public outreach and engagement
- 9. January 13, 2014 BDCP 1) Discuss 2013 Special Board Workshops on BDCP; 2) Report out by Committee members on BDCP and related issues
- January 24, 2014 BDCP Discuss 2013 Special Board Workshops on BDCP (Continued from 1/13/14);
 Report out by Committee members on BDCP and related issues
- 11. June 3, 2014 BDCP 1) Updates on the BDCP and BDCP EIR/EIS; 2) Report out by Committee members on BDCP and related issues
- 12. July 10, 2014 BDCP 1) Updates on the BDCP and BDCP EIR/EIS; 2) Report out by Committee members on BDCP and related issues
- 13. September 9, 2014 BDCP 1) Discuss staff responses to Board member questions on the BDCP;2) Discuss staff responses to the BDCP comment letter from the League of Women Voters of CA; 3) Schedule for Board communication on BDCP
- 14. October 6, 2014 Agricultural Water Advisory Committee (BDCP Update)
- 15. May 13, 2015 BDCP 1) Update on BDCP; 2) Election of Chair and Vice Chair; 3) Report out by Committee members on BDCP and related issues
- 16. October 5, 2015 Agricultural Water Advisory Committee (BDCP Update)
- 17. October 13, 2015 BDCP 1) Update on BDCP and the recirculated draft environmental documents; 2) Report out by Committee members on BDCP and related issues
- 18. November 24, 2015 BDCP 1) Update on WaterFix Business Case; 2) Report out by Committee members on BDCP and related issues

- February 22, 2016 BDCP 1) Update on Waterfix Business Case;
 Update on the Design Construction Enterprise and related agreements;
 Draft Policy Statement for State Water Resources Control Board proceedings
- 20. April 4, 2016 Agricultural Water Advisory Committee (BDCP Update)
- 21. June 21, 2016 BDCP Update on WaterFix
- 22. October 3, 2016 Agricultural Water Advisory Committee Water Supply Update, including WSMP
- 23. October 17, 2016 Environmental & Water Resources Committee Water Supply Update, including WSMP
- 24. October 25, 2016 BDCP Update on WaterFix, EcoRestore and other Delta planning efforts
- 25. October 26, 2016 Santa Clara Valley Water Commission Water Supply Update, including WSMP
- 26. November 8, 2016 BDCP disbanded
- 27. January 17, 2017 Joint Board meeting with Open Space Authority WSMP Update
- 28. April 12, 2017 Santa Clara Valley Water Commission 2017 WSMP Update
- 29. August 2, 2017 Agricultural Water Advisory Committee Update on California WaterFix
- 30. August 2, 2017 Joint Water Resources Committee (South County) Update on WaterFix
- 31. August 16, 2017 Environmental & Water Resources Committee Update on Cal WaterFix
- 32. August 25, 2017 Santa Clara Valley Water Commission Update on Cal WaterFix

The following pages contain a conformed copy of the Board's September 24, 2019 Resolution and Guiding Priciples for participation in the Delta Conveyance Project

BOARD OF DIRECTORS SANTA CLARA VALLEY WATER DISTRICT

RESOLUTION NO. 19 - 69

SUPPORT OF GOVERNOR NEWSOM'S PROPOSED DELTA CONVEYANCE ("GOVERNOR'S PROPOSED PROJECT")

WHEREAS, our mission at the Santa Clara Valley Water District (Valley Water) is to provide Silicon Valley with safe, clean water to support healthy lives, the environment, and economy; and

WHEREAS, the Board of Directors endeavor through our policies and actions to affirm to the residents of Silicon Valley that we are dependable stewards and that Valley Water can be trusted to provide clean, safe, affordable water, and guarantee our water supply for the future; and

WHEREAS, Santa Clara County relies on State Water Project (SWP) and Central Valley Project (CVP) water conveyed through the Sacramento-San Joaquin Bay-Delta (Delta) for 40 percent of its water supply on average; and

WHEREAS, imported water from the Delta and its watershed has played a significant role in recharging the County's groundwater basin, protecting against further land subsidence, and providing for the well-being of the citizens of Santa Clara County; and

WHEREAS, substantial local investments in water use efficiency and conservation, recycled water and groundwater management are essential but cannot cost-effectively replace imported water; and

WHEREAS, Valley Water has long been committed to sustained reliable water supplies as well as environmental stewardship; and

WHEREAS, if no action is taken, Valley Water's SWP and CVP supplies will be vulnerable to risks from declining ecosystem conditions, increasing regulatory restrictions, seismic risks, climate change and sea level rise, resulting in reduced water supply reliability for Santa Clara County; and

WHEREAS, the "Bay-Delta Plan" as proposed by the State Water Resources Control Board may materially cut water deliveries to the San Francisco Public Utility Commission served areas of Santa Clara County, potentially creating more demand upon Valley Water; and

WHEREAS, Governor Newsom, through the California Department of Water Resources (DWR) proposes to develop a single tunnel Delta Conveyance Project; and

WHEREAS, the Delta Conveyance Project is a critical component of the Governor's "balanced portfolio approach" to water, the State of California's blueprint for a "sustainable and resilient future"; and

WHEREAS, the Governor's Proposed Project has the potential to protect Valley Water's water supply reliability by upgrading aging infrastructure, thereby reducing the vulnerability of SWP and CVP water supplies to seismic events in the Delta and climate change impacts; and

RL14446

1

WHEREAS, the Governor's Proposed Project has the potential to improve access to transfer supplies and increase storage project yield while conveying water across the Delta in a way that is safer for the environment; and

WHEREAS, Valley Water supports the use of unionized labor and Project Labor Agreements (PLAs) to participate in the construction of the Governor's Proposed Project.

NOW, THEREFORE BE IT RESOLVED that the Board of Directors of the Santa Clara Valley Water District does hereby find, determine, and order as follows:

- 1. Valley Water hereby declares its support for Governor Newsom in his development of a single tunnel Delta Conveyance Project (the Governor's Proposed Project) and adopts the Guiding Principles, attached hereto as Attachment 1, for Participation in the Governor's Proposed Project; and
- 2. Valley Water Directors and staff will use these Guiding Principles to shape Valley Water's participation in the Governor's Proposed Project, including evaluating the Governor's Proposed Project, identifying ways to meet Valley Water's goals, and shaping the project development and any agreements necessary to secure the conditions needed for Valley Water's continued participation and support.

PASSED AND ADOPTED by the Board of Directors of the Santa Clara Valley Water District by the following vote on September 24, 2019:

AYES:

Directors T. Estremera, J. Varela, N. Hsueh, B. Keegan, G. Kremen,

R. Santos, L. LeZotte

NOES:

Directors None

ABSENT:

Directors None

ABSTAIN: Directors None

SANTA CLARA VALLEY WATER DISTRICT

LINDA J. LEZOTTE

Chair, Board of Directors

ATTEST: MICHELE L. KING, CMC

Clerk, Board of Directors

ATTACHMENT 1

Guiding Principles for Participation in Governor Newsom's Proposed Delta Conveyance Project ("Governor's Proposed Project")

Guiding Principle #1 - Santa Clara County needs are the primary drivers in all our decisions involving the Governor's Proposed Project.

Fresno, Huron, Southern California, Discovery Bay, Rio Vista and other places in California have important desires, but providing safe, clean, affordable water for the people, businesses, wildlife and habitat of *Santa Clara County* is our primary focus.

Guiding Principle #2 - We will not allow Silicon Valley values and priorities to be placed at a disadvantage relative to Central Valley Agriculture or Southern California.

We support the Governor's Proposed Project in which all parties pay their fair share and avoid cost shifting to urban users.

Santa Clara County rate payers and *I* or taxpayers should *pay no subsidies* to Central Valley Agriculture or Southern California water users. If anyone pays less than Valley Water on a per acre-foot basis, their benefit from the Governor's Proposed Project should be less than Valley Water's benefit.

Guiding Principle #3 - We are advocating for a flexible approach that addresses Silicon Valley stakeholder and community input.

We take public input seriously, having had over 60 agenda items at properly noticed, public meetings on Delta Conveyance and Valley Water's water master supply plan alone (see Appendix A for a partial list of such meetings).

We support the Governor's Proposed Project that provides for environmental protections for the Delta, that is part of an overall State effort for a portfolio of science-based actions, and that takes into account climate change.

To quote from the recent Baykeeper Issue Brief on the Delta Tunnels:

'With a portfolio of science-based actions we can stabilize the Delta ecosystem to prevent fish extinctions while permitting sustainable water exports. Signs of hope and solutions include:

Reduction in tunnel scope to a single smaller tunnel. Several groups, including the Natural Resources Defense Council and the Public Policy Institute of California, have suggested that a single tunnel could help achieve the reliability and resiliency sought by water contractors while maintaining an engineered limit to diversions that would be less susceptible to over-extraction and abuse."

Additionally, to quote Governor: Newsom in his 2019 "State of the State" speech:

"That's why I do support a single tunnel."

"The status quo is not an option."

"We need to protect our water supply from earthquakes and rising sea levels, preserve delta fisheries and meet the needs of cities and farms."

"We have to get past the old binaries, like farmers versus environmentalists, or North versus South. Our approach can't be 'either/or.' It must be 'yes/and."

Given that Westlands Water District and certain other agriculture districts have declined to participate in the WaterFix project, we are supportive of a *lower-cost*, *scaled-down*, project relative to the previously planned California WaterFix. Other than one tunnel instead of two which is mandatory, we support considering an approach that incorporates the following objectives:

- a. A reduced intake volume from the original 9,000 cubic feet per second; and
- b. A reduced number of intakes on the Sacramento River; and
- c. A project that incorporates and ensures less impacts on fisheries and the environment relative to current operations; and
- d. Allows Valley Water elected officials to be actively involved as leaders in the governance of the Governor's Proposed Project to ensure the project is implemented appropriately and to prevent any Southern California or big agriculture water grab.

Any changes to the Governor's Proposed Project that diverge from this principle must be brought before the board before any final agreement is announced.

Guiding Principle #4 - As water is a human right, we must make investments to make sure our water supply meets future needs at a cost affordable by everyone.

Valley Water believes in an "all-of-the-above approach" to water supply. We have significant ongoing investments in water conservation. We are looking seriously at highly purified (drinkable) water, recycled water, storm water capture, rainwater capture, grey water usage, etc. We take into account the importance of local supplies and resiliency.

At the same time, the cost of water is an important consideration to our rate payers and we believe that water is a basic human right. Of the options that produce a significant quantity of supply, our imported supply is the lowest cost per unit source available to Valley Water, and the Governor's Proposed Project could help stabilize the increasing cost of our overall supply portfolio. The cost of water is a social justice issue; the Governor's Proposed Project would help keep down the cost of our water supply portfolio and make safe, clean water more affordable.

Consistent with this principle, our support of the Governor's Proposed Project is conditioned on the per acre-foot cost remaining similar to the prior estimates of per acre-foot cost for the California WaterFix, adjusted for the loss of scale inherent in one tunnel.

RL14446

Attachment 1 Page 2 of 9

Guiding Principle #5 - Equity and costs are important.

Those communities and/or organizations that pay SWP property taxes (funds) and receive on average 85% of their water supply from sources other than Valley Water managed supplies will receive, directly or indirectly and not exceeding the amount of SWP property tax paid as estimated by Valley Water, those funds back in the form of additional, incremental, dedicated. segregated funds exclusively for water conservation programs, potable recycled water, nonpotable recycled water (including salinity reductions), options to purchase wastewater, purified water, wastewater treatment plant environmental upgrades, Automatic Meter Infrastructure (AMI) updates, or dedicated environmental focused grants starting in FY 2019 until FY 2024. Upon Valley Water approval of award for a program within the FY 2019-2024 timeframe, the funds shall be reserved for the recipient, including interest earned, to reimburse eligible expenditures through FY 2033. To unlock these additional, incremental, dedicated funds, the communities and organizations will be required to make at least a 20% match of Valley Water's contribution (with no match required for facilities where Valley Water would have a long-term water supply contract or option for such). If an eligible agency has not gained Valley Water approval for a program by 6/30/2024, the dedicated, segregated funds go back to Valley Water by FY 2026.

Guiding Principle #6 - Any final arrangement must provide flexibility to acquire supplemental water by taking advantage of future wet years to ensure residents have a reliable water supply, no matter what extreme weather the changing climate brings.

Valley Water supports a participation approach, that would allocate the benefits and costs of the Governor's Proposed Project to Valley Water in proportion to its current 2.5% level of participation in the State Water Project ("SWP").

Given the uncertainty around Central Valley Project ("CVP") use of the facilities contemplated under the Governor's Proposed Project, Valley Water shall acquire an additional increment of SWP water supply benefit enabled by the Governor's Proposed Project that would offset projected declines in long-term CVP deliveries as well as strongly advocate for moving our current or future CVP supplies through the Governor's Proposed Project. This objective will lead to our participation in the Governor's Proposed Project for State Water Project deliveries at a higher percentage level than 2.5%.

Additionally, Valley Water shall commit to and/or purchase enough supplies from the Governor's Proposed Project to replace the projected deficit in current imported water supplies over time, and to ensure against future uncertainty. More specifically, we commit to securing sufficient supplemental water supplies if they become available at a reasonable price to avoid a deficit in our water supply, with potentially additional investments to provide insurance against future uncertainty. To optimize the benefits available through participation in the Governor's Proposed Project, we will also seek and evaluate additional storage opportunities.

If we do not act, given competition for limited water supplies in California, undoubtedly, water made available through improvements in the State Water Project and the Bay-Delta will instead go to Central Valley Agriculture and Southern California.

RL14446

Attachment 1 Page 3 of 9

Guiding Principle #7 - Keep negotiating for the best deal for Santa Clara County.

Staff shall continue participating in planning discussions with State and federal agencies as well as other prospective Project participants to further define the project, and to develop agreements to secure the conditions needed for Valley Water's support.

Guiding Principle #8 - Public Engagement to be part of the Proposed Project.

Stakeholder engagement within the Delta as well as outside the Delta is paramount for the success of the proposed project; therefore public engagement throughout the duration of the project planning, design and construction is necessary by the Delta Conveyance Design and Construction Authority, Delta Conveyance Finance Authority as well as the California Department of Water Resources.

APPENDIX A Valley Water Public Meetings Regarding Delta Conveyance

Board Agenda Items and Workshops

- 1. May 10, 2011 Overview of Delta Issues
- 2. August 26, 2011 (Board Workshop)- Secretary of California Natural Resources Agency, John Laird, and several representatives of environmental groups discussed the ecosystem restoration goal of the BDCP.
- 3. October 14, 2011 (Board Workshop) Deputy Secretary of the California Natural Resources Agency, Gerald Meral, and several general managers of California water agencies discussed the water supply reliability goal of the BDCP.
- 4. March 28, 2012 (Board Workshop) Several elected officials and residents of Delta counties discussed the in-Delta perspective on BDCP, along with perspectives from Senior Policy Fellow at the Public Policy Institute of California, Ellen Hanak.
- 5. May 15, 2012 (Board Agenda Item)- Staff prepared a BDCP update following release of the preliminary administrative draft of the BDCP.
- 6. August 7, 2012 (Board Agenda Item) Following the July 25th announcement by the Governor and Obama Administration on key elements of the BDCP proposed project, staff provided an update on the Bay Delta Conservation Plan and results of an opinion survey.
- 7. February 26, 2013 (Board Agenda Item) Prior to the release of the second Administrative Draft of the BDCP, staff provided an update on the BDCP and established a Board Ad Hoc Committee to assist the Board with developing policies relating to the District's engagement in the BDCP.
- 8. October 11, 2013 (Board Workshop)- Director of California Department of Water Resources, Mark Cowin, Undersecretary of California Department of Food and Agriculture, Sandra Schubert, and Economist David Sunding provided an overview of BDCP in relation to other State planning efforts and discussed the statewide economic impacts and perspective on BDCP.
- 9. November 8, 2013 (Board Workshop) California Department of Fish and Wildlife staff and several representatives of environmental and in-Delta interests discussed habitat restoration and conservation in the Delta and the perspectives of in-Delta users
- 10. November 13, 2013 (Board Workshop) Director of Department of Fish and Wildlife Chuck Bonham, technical experts in Delta risks, and BDCP project managers discussed Delta risks, the relevance of BDCP to Delta fisheries, and plan components and analysis.

- 11. December 9, 2013 (Board Workshop) Secretary of California Natural Resources Agency, John Laird and other invited guests provided perspectives on the importance of BDCP to the State, County and economy of Silicon Valley. Staff provided a preliminary analysis of BDCP benefits and costs to Santa Clara County
- 12. January 27, 2014 (Board Workshop) Former Director of the San Francisco Public Utilities Commission's Water System Improvement Program, Julie Labonte, and President and CEO of Hallmark Group Capital Program Management, Chuck Gardner, described implementation of large water supply infrastructure construction projects.
- 13. May 27, 2014 (Board Agenda Item) Following the five 2013–2014 District Board Workshops on BDCP, staff provided an update on Bay Delta Conservation Plan, a summary of the workshops, and responses to Board questions raised during and after the workshops
- 14. July 22, 2014 (Board Agenda Item) Staff presented draft District comments on the Public Review Draft BDCP and its EIR/EIS and on the draft BDCP Implementing Agreement for Board review for consistency with Board Policy. Staff also presented an update on the BDCP and responses to additional Board questions.
- September 23, 2014 (Board Agenda Item) Staff responded to questions and concerns raised by Board Members and the League of Women Voters of California with various aspects of the BDCP
- 16. January 22, 2015 (Board Workshop) Staff and a panel of invited guests described the BDCP adaptive management strategy and the current scientific understanding of habitat restoration in general as well as with respect to BDCP restoration actions.
- 17. May 26, 2015 (Board Agenda Item) Staff provided an update on the BDCP and described the new approach proposed by the State to separately develop California WaterFix and EcoRestore.
- October 27, 2015 (Board Agenda Item) Staff provided an update on the BDCP and the re-circulated draft environmental documents including draft staff comments on the recirculated documents.
- 19. January 26, 2016 (Workshop) A panel of guests provided updated information and resource agency perspectives on the California WaterFix and California EcoRestore.
- April 15, 2016 (Board Agenda Item) Staff provided an overview of imported water and current issues
- 21. July 12, 2016 (Board Agenda Item) Staff provided an updated business case analysis and a draft District policy statement for the State Water Board hearing on the petition to change the point of diversion for the SWP and CVP
- 22. September 27, 2016 (Board Agenda Item) Update on Implementation of the 2012 Water Supply and Infrastructure Master Plan and Development of the 2017 Water Supply Master Plan (WSMP)

- 23. January 31, 2017 (Board Agenda Item) Update on the 2017 Water Supply Master Plan and Potential Storage Options
- 24. March 14, 2017 (Board Agenda Item) Review and confirm proposed Principles related to the Waterfix and receive WaterFix update
- 25. April 25, 2017 (Board Agenda Item) Update on the 2017 Water Supply Master Plan and Alternative Water Supply Strategies
- 26. May 9, 2017(Board Agenda Item) Updated information on the Delta Stewardship Council's Delta Plan, the District's CWF Principles relevant to the Delta Plan amendments
- 27. May 25, 2017 (Board Workshop) Guests Chuck Gardner, John Bednarski, Pat Pettiette, and Bob Goodfellow provide presentation on cost estimation, risk assessment and management, and cost control for the WaterFix
- 28. July 11, 2017 (Board Agenda Item) Update on WaterFix and providing a schedule for future presentations through Fall 2017
- 29. August 22, 2017 1) Analysis of issues facing imported water supply reliability; 2) Update on WaterFix including proposed design and construction management and governance.
- 30. September 12, 2017 (Board Agenda Item) California WaterFix water supply analysis, cost and water allocations, and financing.
- 31. October 17, 2017 (Board Workshop) Conditional Support for California WaterFix
- 32. May 2, 2018 (Board Workshop) Update on California WaterFix, Authorization to Execute Agreements, Designation of District Representative, and Adoption of CEQA Findings.
- 33. May 8, 2018 (Board Workshop) Update on California WaterFix, Authorization to Execute Agreements, Designation of District Representative, and Adoption of CEQA Findings (Continued from May 2, 2018)
- 34. July 6, 2018 (Board Agenda Item) Update on California WaterFix; Approve and Execute the Delta Conveyance Finance Authority Joint Powers Agreement; and Adopt a Resolution for approval of the Delta Conveyance Finance Authority Joint Powers Agreement.
- 35. August 14, 2018 (Board Agenda Item) Update on California WaterFix to Execute agreement between the Department of Water Resources (DWR) and Santa Clara Valley Water District for the advance contribution of money to DWR for preconstruction planning costs for the California WaterFix.
- 36. January 22, 2019 (Board Agenda Item) Receive an update on California WaterFix including updates on implementation and governance, regulatory processes, and various agreements.

37. August 13, 2019 (Board Agenda Item) -- Update on Delta Conveyance Project and Request for Board Direction on Participation in the Delta Conveyance Project

Ad Hoc and Advisory Committee Meetings

- 1. March 18, 2013 BDCP Initial meeting, discuss and define the BDCP Ad Hoc Committee's purpose and intended outcome
- 2. April 9, 2013 BDCP 1) Review scope and purpose of the Committee; 2) Discuss the Delta Stewardship Council's Delta Plan; 3) Overview of BDCP, Chapters 104; 4) Discuss the Natural Resource Defense Council's proposed portfolio-based BDCP alternative
- April 22, 2013 BDCP 1) Overview of BDCP, Chapters 104 (continued from 4/9/13); 2)
 Overview of BDCP, Chapters 5-7; 3) Discuss the Natural Resource Defense Council's proposed portfolio-based BDCP alternative (continued from 4/9/13)
- May 28, 2013 BDCP 1) Discussion of BDCP EIR/EIS alternatives; 2) Discussion of Conservation Measure 1 Construction Mgmt Structure; 3) delta Dialogues – Discussion Group; 4) BDCP Schedule and Board Workshops
- 5. June 25, 2013 BDCP 1) Overview and discussion of Chapters 8-10; 2) Discussion of Board member communication and outreach
- 6. August 22, 2013 BDCP 1) Overview of the role of science in Delta planning; 2) Schedule for Bay Delta issues and Board communication
- 7. October 9, 2013 BDCP 1) Overview of the Role of Science in Delta Planning (carryover from August 22, 2013 meeting); 2) Update on BDCP; 3) Schedule and future agendas
- 8. December 17, 2013 BDCP 1) Discuss 2013 Board Workshops on BDCP; 2) Discuss potential 2014 Board items; 3) Discuss next steps for public outreach and engagement
- 9. January 13, 2014 BDCP 1) Discuss 2013 Special Board Workshops on BDCP; 2) Report out by Committee members on BDCP and related issues
- January 24, 2014 BDCP Discuss 2013 Special Board Workshops on BDCP (Continued from 1/13/14); 2) Report out by Committee members on BDCP and related issues
- 11. June 3, 2014 BDCP 1) Updates on the BDCP and BDCP EIR/EIS; 2) Report out by Committee members on BDCP and related issues
- 12. July 10, 2014 BDCP 1) Updates on the BDCP and BDCP EIR/EIS; 2) Report out by Committee members on BDCP and related issues
- 13. September 9, 2014 BDCP 1) Discuss staff responses to Board member questions on the BDCP;2) Discuss staff responses to the BDCP comment letter from the League of Women Voters of CA; 3) Schedule for Board communication on BDCP
- 14. October 6, 2014 Agricultural Water Advisory Committee (BDCP Update)

RL14446

Attachment 1 Page 8 of 9

- May 13, 2015 BDCP 1) Update on BDCP; 2) Election of Chair and Vice Chair;
 Report out by Committee members on BDCP and related issues
- 16. October 5, 2015 Agricultural Water Advisory Committee (BDCP Update)
- 17. October 13, 2015 BDCP 1) Update on BDCP and the recirculated draft environmental documents; 2) Report out by Committee members on BDCP and related issues
- 18. November 24, 2015 BDCP 1) Update on WaterFix Business Case; 2) Report out by Committee members on BDCP and related issues
- 19. February 22, 2016 BDCP 1) Update on Waterfix Business Case; 2) Update on the Design Construction Enterprise and related agreements; 3) Draft Policy Statement for State Water Resources Control Board proceedings
- 20. April 4, 2016 Agricultural Water Advisory Committee (BDCP Update)
- 21. June 21, 2016 BDCP Update on WaterFix
- 22. October 3, 2016 Agricultural Water Advisory Committee Water Supply Update, including WSMP
- 23. October 17, 2016 Environmental & Water Resources Committee Water Supply Update, including WSMP
- 24. October 25, 2016 BDCP Update on WaterFix, EcoRestore and other Delta planning efforts
- 25. October 26, 2016 Santa Clara Valley Water Commission Water Supply Update, including WSMP
- 26. November 8, 2016 BDCP disbanded
- 27. January 17, 2017 Joint Board meeting with Open Space Authority WSMP Update
- 28. April 12, 2017 Santa Clara Valley Water Commission 2017 WSMP Update
- August 2, 2017 Agricultural Water Advisory Committee Update on California WaterFix
- 30. August 2, 2017 Joint Water Resources Committee (South County) Update on WaterFix
- 31. August 16, 2017 Environmental & Water Resources Committee Update on Cal WaterFix
- 32. August 25, 2017 Santa Clara Valley Water Commission Update on Cal WaterFix

THIS PAGE INTENTIONALLY LEFT BLANK

RL14446

Attachment 1 Page 10 of 9



MEMORANDUM

FC 14 (02-08-19)

TO: Board of Directors

FROM:

Darin Taylor,

Chief Financial Officer

SUBJECT:

Monthly and Quarterly Report of Investments

DATE:

October 25, 2019

as of September 30, 2019

SUMMARY:

In accordance with District Board Investment Policy and California Government Code sections 53607 and 53646, the Treasurer's Monthly and Quarterly Report of Investments as of September 30, 2019, is attached. This report complies with Executive Limitation-4 Financial Management.

RATIONALE:

California Government Code section 53607 requires the Treasurer of the local agency who has been delegated with the authority to invest funds to provide a monthly report of the investment transactions to the legislative body. Furthermore, Government Code Section 53646 recommends that the Treasurer submit a quarterly report to the legislative body of the local agency to assist with its fiscal oversight role. The quarterly report shall include the types of investment, issuer, date of maturity, par, market value and dollar amount for all securities, investments and moneys held by the local agency. The report shall also confirm compliance of the portfolio with the investment policy as well as a statement denoting the agency's ability to meet its expenditure requirements for the next six months. This report is provided to the Board in compliance with Board Investment Policy and Government Code sections 53607 and 53646.

STAFF ANALYSIS:

Interest Rates

The yield-to-maturity of the District's portfolio as of September 30, 2019, was 2.15%. This represents a slight decrease of 0.01% compared to the yield of 2.16% for June 2019.

Table 1 below summarizes the historical yield-to-maturity of the District's portfolio.

Table 1 - District Portfolio Yield-to-Maturity (365 days equivalent)									
Fiscal Year	September Q1	December Q2	March Q3	June Q4					
2019	1.93%	2.06%	2.18%	2.16%					
2020	2.15%								

Investment Strategy

In accordance with the strategy recommended by the Investment Committee and approved by the Board, staff continues to ladder the portfolio. When funds mature, if the money is not needed for current expenditures, they are reinvested in securities that have maturities of up to five years.

The average life of the portfolio on September 30, 2019 was 628 days (1.7 years), well within the 2.5-year average life threshold permitted by the Investment Policy. During the quarter, the Treasury Officer purchased 12 securities with total par amount of \$26.2 million and yield-to-maturity ranging from 1.60% to 2.61% and weighted average yield-to-maturity of 1.92%.

The District's portfolio is invested with a primary goal of safety. To accomplish this goal, we only invest in securities that are permitted by California Government Code and the Board Investment Policy. These securities have high credit ratings and maturities of no more than 5 years. As of September 30, 2019, approximately 76% of the portfolio was held in US Government Treasury/Agency Notes and Municipal Bonds, 15% was held in liquid funds (Local Area Investment Fund/money market mutual fund) and 9% in supranational/corporate medium-term notes.

Driving the flattening in the overall yield of the portfolio over the last few years is the low re-investment rate the District receives. The low short-term interest rate environment is primarily driven by the continued low Federal Funds target rate. In late 2008, the Federal Open Market Committee ("FOMC") lowered the Federal Funds target rate to a range of between 0% and 0.25%. The Committee maintained this rate through October 28, 2015 but has since gradually increased the rate. At the September 18, 2019 meeting, the FOMC stated: "In view of realized and expected labor market conditions and inflation, the Committee decided to lower the target range for the federal funds rate to 1-3/4 to 2 percent."

Staff recommends continuing the strategy of investing in short-term, liquid instruments such as money market mutual funds, LAIF, high grade corporate medium term notes and short-term U.S. government treasury and agency securities until financial markets show clear and continued signs of stabilization and improvement. While this strategy has the effect of achieving a lower investment yield compared to a longer-term investment strategy, safety and liquidity of the District portfolio will be maintained. Staff will look for value within the five-year horizon and will match maturities with cash flow requirements as opportunities arise.

https://www.federalreserve.gov/newsevents/pressreleases/monetary20190918a.html

Interest Income

For the quarter ended September 30, 2019, the District received total interest earnings of \$3.67 million. Table 2 below illustrates the historical interest earnings of the District's investment portfolio.

Table 2 – Dist	rict Portfolio Quarterly l	nterest Earnings
Fiscal Year	Quarter Ending:	Earnings*
2018-19	September	2,754,544
	December	2,984,795
	March	3,443,714
	June**	\$3,615,339
	Total	\$12,798,392
2019-20	September	3,668,081
	·	
	Total	\$3,668,081

^{*} Earnings include interest earned plus accrued interest and adjustments for premiums/discounts for the period.

Performance Measurement

The District benchmarks its portfolio performance against the 24-month floating average of the 2-year Treasury note. This benchmark approximates relatively closely to the holdings of the District. However, there is no benchmark that will exactly mimic the District's mix of investments.

For the quarter ended September 30, 2019, the District portfolio yield-to-maturity was 2.15% while the benchmark yield was 2.25% for a slight difference of -0.10%. Yields on the 2-year Treasury note reflect the gradually rising interest rate in the short end of the yield curve. The District's yields are slightly lower because of the staggered maturity investment strategy described above and holding to maturity certain securities purchased in times of lower rates.

As a result of low interest rates in the current market environment, the redemption of higher-yielding callable securities and the continued maturities of securities bought in better economic times, the yield on the District's investment portfolio is expected to remain modest over the next few quarters but may gradually increase over time as the U.S. economy improves and global uncertainties wane. The portfolio will continue to be invested according to the tenets of safety, liquidity and yield in conformance with the California Government Code and District Investment Policy.

^{**} This represents a \$5,714 increase from the June 2019 investment report due to a system update – see attached updated Portfolio Summary report as of June 30, 2019

Summary of Cumulative Changes in the District Portfolio

The book value of the portfolio was approximately \$626 million on September 30, 2019 compared to \$657 million on June 30, 2019, a decrease of \$31 million or -4.8%. This decrease reflects the normal fluctuations of the District's investment portfolio due to receipt of expected revenues. (e.g. property taxes, water utility revenues, etc.) which are offset by planned expenditures for debt service, operating and capital projects incurred during the quarter.

The historical quarterly changes in book value are summarized in Table 3 below.

	Table 3 – District Po	rtfolio Book Value		
Fiscal Year	Quarter Ending:	Book Value	\$ Change	% Change
2018-19	September	\$569,055,572	(\$24,262,020)	-4.1%
	December	\$578,467,963	\$9,412,391	1.7%
	March	\$609,566,995	\$31,099,032	5.4%
	June*	\$657,570,589	\$45,003,594	7.4%
2019-20	September	\$626,255,919	(\$28,314,670)	-4.8%
	December			
	March			
	June			

^{*}This represents a \$3 million increase from the June 2019 Investment report due to a system update – see attached updated Portfolio Summary report as of June 30, 2019

Portfolio Market Valuation

In accordance with California Government Code, all public agencies must report unrealized gains and losses in their investment portfolios on a quarterly basis. Table 4 below shows the market value of the District's investments as reported by ICE Data Pricing & Reference Data, LLC on September 30, 2019 compared to the amortized book value.

Table 4 – District Portfolio Ma	arket Value
Market Value	\$630,899,108
Amortized Book Value	\$626,255,919
Unrealized Gain (Loss)	\$4,643,190

If the entire portfolio had been liquidated on September 30, 2019, the District would have received \$4,463,190 more than the total amortized cost of the portfolio. This is the result of a direct relationship between changes in market interest rates and the value of investment securities. As general market interest rates increase, the value of investments purchased at lower yields decrease, and as general market interest rates decrease, the value of investments purchased at higher yields increase.

The District's Investment Policy dictates a buy-and-hold strategy in which the District holds all securities to their maturity under normal operating conditions. When an investment matures, the District is paid the full-face value of that security and therefore incurs no loss or gain. Since the portfolio was not liquidated, the "gain" was unrealized and had no impact on the portfolio size or yield.

Collateralization of Outstanding Repurchase Agreements

As of September 30, 2019, the District had no outstanding repurchase agreements.

Debt Information

The District Investment Policy and governmental regulations require that the District report on the investment of bond proceeds. Investment of bond proceeds is governed by the legal bond documents and applicable governmental regulations. In particular, these funds can be invested for longer periods to match the terms of the outstanding bonds.

Investment of Debt Proceeds

Table 5 below summarizes the debt proceeds investment information as of September 30, 2019. The investments of the debt proceeds are in accordance with the provisions for Permitted Investments as specified in each corresponding Indenture/Trust Agreement.

Table 5 – Debt Proceeds Market Value			
Description	Market Value 09/30/2019	Yield at market	Maturity Date
Series 2012A Reserve Fund	\$5,342,155	1.875%	09/30/2022
Series 2017A Acquisition and Construction Fund	\$2,002,468	1.50%	02/28/2020

Compliance with State Law and District Policy

For the quarter ended September 30, 2019, all investments were in compliance with the Board Investment Policy which include relevant laws and regulations. The investment portfolio has been structured to ensure that sufficient monies will be available to cover anticipated expenditures in the coming six months.

Socially Responsible Investments

In a unanimous vote on December 12, 2017, the board voted to amend the district's investment policy to promote socially responsible investment (SRI) practices, and adopted a set of moral, ethical, environmental, social and governance guiding principles (ESG) to lead investment decisions. The board also approved prioritizing local investment possibilities with California based banks and banks with less than \$10 billion in assets, to keep funds in the local economy and promote local job growth.

To implement the Board's directive, staff conducted a comprehensive research of various banks and credit unions in the Bay Area to evaluate and measure risks and financial impacts. The financial impacts include assessing ESG factors to optimize risk-adjusted returns, influencing corporate behavior to enhance long-term outcomes, and contributing to the integrity of the financial market. The non-financial impacts include assessing the long-term investment horizon to reflect concerns and values of stakeholders and managing the reputation and business risk of the organization.

Staff researched eligible Bay Area banks and credit unions based on Federal Deposit Insurance Corporation (FDIC) and National Credit Union Administration (NCUA) data. Staff has acquired the following Certificates of Deposit (CDs) to-date: Alliance Credit Union (San Jose), Bank of San Francisco (San Francisco), Community Bank of the Bay (Oakland), Mechanics Bank (Walnut Creek), MERIWEST Credit Union (San Jose), Provident Credit Union (San Jose), Technology Credit Union (San Jose), and Summit State Bank (Santa Rosa). The rates published on the website for these institutions range from 0.45% to 2.28%. Staff negotiated for higher rates ranging from 2.00% to 2.78%. Staff also negotiated and established collateralized business deposit accounts with the following local institutions: Community Bank of the Bay (Oakland), MERIWEST Credit Union (San Jose) and Technology Credit Union (San Jose), with special interest rates to match or exceed the State of California Pooled Money Investment Account rates (click here to see monthly LAIF interest rates). These accounts are secured by letters of credit each bank has arranged to be issued by the Federal Home Loan Bank in an amount equal to 105% of the deposit amount, pursuant to the California Government Code and our Investment Policy. Staff will continue to monitor for local investment opportunities to meet the Board directed investment objective.

A summary of the change in the District's investment in certificates of deposit and collateralized deposits is summarized in Table 6 below.

Description	Book Value 06/30/2019	Book Value 09/30/2019	Increase/ (Decrease)	% Change
Certificates of Deposit and Collateralized Business Deposit Accounts	\$17,947,342	23,303,697	5,356,355	30%

Prepared by: Marie T. Martinez Treasury Management Analyst II

Reviewed by: Charlene Sun Treasury/Debt Officer

Attachments:

- 1: Portfolio Management reports
- 2: Portfolio Composition Pie Chart
- 3: Yield Comparison Graph
- 4: Updated Q4 Investment Report



Santa Clara Valley Water Dist. Portfolio Management Portfolio Summary September 30, 2019

SANTA CLARA VALLEY WATER 5750 Almaden Expressway San Jose, San Jose, Ca 951 (408)265-2607

Investments	Par Value	Market Value	Book Value Po	% of Portfolio	YTM 365 Equiv.	Term	Days to Maturity
Treasury Securities - Coupon	20,000,000.00	20,095,505.00	20,008,501.02	3.19	- 1	1.053	750
Federal Agency Issues - Coupon	406,399,000.00	410,094,727.26	407,074,630.71	65.00		1,241	739
Negotiable CD's - Interest Bearing	1,670,000.00	1,684,999.34	1,670,000.00	0.27		804	326
LAIF	55,608,591.58	55,608,591.58	55,608,591.58	8.88		_	_
Medium Term Notes	18,003,000.00	18,220,487.58	17,804,770.04	2.84		1,402	916
Money Market Account .	37,421,183.60	37,421,183.60	37,421,183.60	5.98		_	_
TimeCD_Deposit Account	21,633,696.82	21,633,696.82	21,633,696.82	3.45			_
Supranational	15,000,000.00	15,180,558.91	14,952,021.56	2.39		1,297	733
Municipal Bonds	50,064,051.43	50,959,358.21	50,082,523.24	8.00		1,357	989
Investments	625,799,523.43	630,899,108.30	626,255,918.57	100.00%		1,022	628

Current market pricing is updated at the end of each month from data provided by Interactive Data, a securities pricing service.

Total Earnings

September 30 Month Ending

Fiscal Year To Date

3,668,080.75 **632,426,086.14**

1,190,805.66 **626,052,887.80**

Current Year

Effective Rate of Return

Average Daily Balance

Darin Taylor, Chief Financial Officer

Treasury/Debt Officer

Charlene Sun

Reporting period 09/01/2019-09/30/2019

Run Date: 10/09/2019 - 15:43

PM (PRF_PM1) 7.3.0 Report Ver. 7.3.6.1

Portfolio SCVW

Santa Clara Valley Water Dist. Portfolio Management Activity Summary September 2018 through September 2019

Page 1

				Yield t	Yield to Maturity			1		
Month End	Year	Number of Securities	Total Invested	360 Equivalent	365 Equivalent	Managed Pool Rate	of Investments Purchased	Number of Investments Redeemed	Average Term	Average Davs to Maturit
September	2018	165	569,055,571.75	1.903	1.930	1.900	50	ע	1 043	66
October	2018	166	560 607 438 86	1 034	000	3 :	. (. (1,010	90
Name of the second	2010	i 5	509,097,430.00	1.934	1.961	2.160	4	_	1,043	647
November	2018	167	563,636,142.61	1.933	1.959	2.160	2	4	1.042	644
December	2018	177	578,467,963.19	2.031	2.059	2.160	14	ဖ	1 053	SOC !
January	2019	183	604,085,951.21	2.088	2.117	2.400	15	.	1 088	606
February	2019	197	616.976.647.15	2 108	2 137	2 400	1	n -	1 070	000
Murch	3040	201	000 F000 005 A0) !		ē	ć	1,070	960
Haici.	2019	107	609,566,995.49	2.148	2.178	2.400	9	9	1,083	703
April	2019	203	625,347,308.99	2.129	2.158	2.550	1	7	1.052	676
May	2019	203	594,300,119.11	2.140	2.170	2.550	7	14	1 044	674
June	2019	206	657,570,588.96	2.127	2.157	2.550	16	7	1 025	679
July	2019	203	647,733,919.74	2.132	2.161	2.570	ורט ו	רכ. י	1 025	675
August	2019	199	635,035,241,33	2.184	2 214	2 570	٠ ·	ა (1 050	200
Contombor	3010	3	200				1	N	,,,,,,	000
September	2019	203	626,255,918.57	2.123	2.153	2.570	o	10	1,022	628
	Average	ge 190	607,517,677.46	2.075%	2.104%	2.380	9	ത	1.048	673

AC PM (PRF_PM4) 7.3.0 Report Ver. 7.3.6.1

Run Date: 10/09/2019 - 15:46

September 1, 2019 through September 30, 2019 Santa Clara Valley Water Dist. Portfolio Management Activity By Type

Page 1

Stated Transaction Purchases Redemptions

CUSIP	Investment #	Issuer	Rate	Date	or Deposits	or Withdrawals	Ralance	
Treasury Securities - Coupon	ies - Coupon							
9128286U9	5404	US Treasury Bill	2.125	09/27/2019	3,040,078.13	0.00		
9128286U9	5405	US Treasury Bill	2.125	09/27/2019	3,038,465.40	0.00		
		Subtotal			6,078,543.53	0.00	20,008,501.02	
Federal Agency Issues - Coupon	ssues - Coupon							
3133EG2D6	5084	Federal Farm Credit Bank	1.550	09/27/2019	0.00	3 000 000 00		
3133EHM34	5154	Federal Farm Credit Bank	2.230	09/04/2019	0.00	3,000,000,00		
3133EKDR4	5354	Federal Farm Credit Bank	2.730	09/19/2019	0.00	3 001 365 00		
3133EJWA3	5403	Federal Farm Credit Bank	2.900	09/27/2019	1.041.590.00	0.00		
3133ECHP2	5406	Federal Farm Credit Bank	1.900	09/27/2019	3.018.420.00	0.00		
3130AFYK7	5347	Federal Home Loan Bank	2.750	09/25/2019	0.00	3,000,000,00		
3134GSVB8	5264	Federal Home Loan Mortgage Cor	3.250	09/13/2019	0.00	5,000,000,00		
3134GSWW1	5266	Federal Home Loan Mortgage Cor	3.000	09/18/2019	0.00	5.000.000.00		
3134GTAY9	5358	Federal Home Loan Mortgage Cor	2.625	09/27/2019	0.00	3,000,175.98		4
3135G0ZG1	5078	Fed Natt Mortgage Assoc	1.750	09/12/2019	0.00	3,000,000.00		4
		Subtotal			4,060,010.00	28,001,540.98	407,074,630.71	
Negotiable CD's	Negotiable CD's - Interest Bearing							
		Subtotal					1,670,000.00	
LAIF (Monthly Summary)	ummary)							97
		Subtotal					55,608,591,58	
Medium Term Notes	ites							
		Subtotal					17,804,770.04	
Money Market Ac	Money Market Account (Monthly Summary)	iummary)						
23380W523	4102	Daily Income US Gov MIMF	0.050	Í	42,003,844.94	32,451,277.94		
		Subtotal		a	42,003,844.94	32,451,277.94	37,421,183.60	
TimeCD_Deposit Account	Account (Month)	(Monthly Summary)						
SYS5317	5317	Alliance Credit Union	2.470		495.23	0.00		
SYS5309	5309	Community Bank of the Bay	2.704		563.50	0.00		
SYS5371	5371	Community Bank of the Bay	2.440		10,025.81	0.00		
SYS5395	5395	Meriwest Credit Union	2.500		489.24	0.00		

Portfolio SCVW
AC
AC
PM (PRE_PM3) 7.3.0
Report Ver. 7.3.6.1

Santa Clara Valley Water Dist. Portfolio Management Activity By Type September 1, 2019 through September 30, 2019

Page 2

	626,255,918.57	63,302,818.92	54,462,351.97			Total		
4	50,082,523.24	2,850,000.00	2,276,389.70			Subtotal		
-5		0.00	276,389.70	09/04/2019	3.338	University of California	5400	91412GUZ6
		1,850,000.00	0.00	09/01/2019	2.657	San Jose Evergreen	5242	798189PB6
		1,000,000.00	0.00	09/01/2019	2.657	San Jose Evergreen	5218	798189PB6
		0.00	2,000,000.00	09/26/2019	1.814	Ohlone Community College	5401	677765GV5
								Municipal Bonds
	14,952,021.56					Subtotal		
	1							Supranational
	21,633,696.82	0.00	43,563.80			Subtotal		
		0.00	19,600.38		2.390	Technology Credit Union	5369	SYS5369
		0.00	1,712.07		2.776	Technology Credit Union	5310	SYS5310
		0.00	510.03		2.610	Provident Credit Union	5397	SYS5397
		0.00	10,167.54		2.500	Meriwest Credit Union	5398	SYS5398
	JUST 125.1					nly Summary)	TimeCD_Deposit Account (Monthly Summary)	TimeCD_Deposit
	Balance	Redemptions or Withdrawals	Purchases or Deposits	Transaction Date	Stated Rate	Issuer	Investment #	CUSIP

Page 1

23	1,322 05/15/2023	1,461 1	2.203	2.300	3,010,036.72	3,072,648.18	3,000,000.00	05/15/2019	Federal Farm Credit Bank	53/2	3133EKLA2
:3	542 03/26/2021	731	2.520	2.520	3,000,000.00	3,006,721.41	3,000,000.00	03/26/2019	Federal Farm Credit Bank	5355	3133EKEN2
ĸ		1,096	2.522	2.550	3,001,943.34	3,062,290.14	3,000,000.00	03/01/2019	Federal Farm Credit Bank	5348	3133EKBV7
ĸ			2,554	2.530	2,998,388.78	3,059,383.23	3,000,000.00	02/14/2019	Federal Farm Credit Bank	5339	3133EKAK2
చ	_		2.560	3.610	1,038,994.68	1,076,731.32	1,000,000.00	02/01/2019	Federal Farm Credit Bank	5333	3133ED2B7
:3			2.586	2.875	3,013,774.85	3,052,696.11	3,000,000.00	01/25/2019	Federal Farm Credit Bank	5327	3133EJW70
చ			2.672	3.000	3,033,092.88	3,144,784.86	3,000,000.00	01/23/2019	Federal Farm Credit Bank	5318	3133EJP60
చ			3.400	3.400	3,000,000.00	3,007,560.30	3,000,000.00	12/11/2018	Federal Farm Credit Bank	5292	3133EJ2J7
3		1,096	3.110	3.110	5,000,000.00	5,010,454.35	5,000,000.00	12/10/2018	Federal Farm Credit Bank	5291	3133EJ2H1
3	_	1,084	2.702	2.730	5,002,322.10	5,079,881.15	5,000,000.00	07/03/2018	Federal Farm Credit Bank	5252	3133EJSA8
		1,049	2.780	1.550	4,494,359.28	4,556,676.48	4,582,000.00	07/03/2018	Federal Farm Credit Bank	5251	3133EGAH8
ĸ		1,398	2.748	2.800	4,505,790.86	4,629,500.01	4,500,000.00	06/29/2018	Federal Farm Credit Bank	5249	3133EJTB5
ŏ		1,065	2.154	2.150	4,999,789.52	5,018,848.40	5,000,000.00	01/23/2018	Federal Farm Credit Bank	5185	3133EJAD1
ŏ	_	1,065	2.169	2.150	4,998,892.90	5,018,848.40	5,000,000.00	01/23/2018	Federal Farm Credit Bank	5184	3133EJAD1
ŏ		872	2.036	1.370	3,983,605.21	3,988,640.96	4,000,000.00	12/29/2017	Federal Farm Credit Bank	5177	3133EGBL8
ŏ		794	2.000	1.490	4,989,566.92	4,993,191.90	5,000,000.00	12/29/2017	Federal Farm Credit Bank	5176	3133EGCN3
ŏ		872	2.050	1.370	2,987,441.44	2,991,480.72	3,000,000.00	12/29/2017	Federal Farm Credit Bank	5175	3133EGBL8
ŏ		876	2.030	1.830	2,996,286.70	2,999,998.65	3,000,000.00	12/26/2017	Federal Farm Credit Bank	5172	3133EHT78
ŏ		875	2.000	1.370	2,988,364.87	2,991,480.72	3,000,000.00	12/26/2017	Federal Farm Credit Bank	5170	3133EGBL8
.7		1,461	1.840	1.840	2,000,000.00	1,993,465.94	2,000,000.00	09/20/2017	Federal Farm Credit Bank	5143	3133EHZH9
ŏ	_	967	1.490	1.550	1,850,650.99	1,846,973.46	1,850,000.00	09/14/2017	Federal Farm Credit Bank	5142	3133EHJA2
% 4(972	1.478	1.420	2,084,268.29	2,079,866.42	2,085,000.00	09/14/2017	Federal Farm Credit Bank	5141	3133ECPD0
_	-	1,089	1.670	1.670	3,000,000.00	2,996,819.40	3,000,000.00	06/29/2017	Federal Farm Credit Bank	5118	3133EHPD9
iš l		1,811	2.094	2.030	2,995,341.18	2,986,116.09	3,000,000.00	05/10/2017	Federal Farm Credit Bank	5101	3133EHGS6
ŏ		1,096	1.548	1.550	3,000,036.17	2,995,092.09	3,000,000.00	05/08/2017	Federal Farm Credit Bank	5095	3133EHJA2
9		1,056	1.509	1.500	2,999,943.86	2,997,837.00	3,000,000.00	01/27/2017	Federal Farm Credit Bank	5089	3133EGW92
ĭš	849 01/27/2022	1,826	2.030	2.030	3,000,000.00	3,023,828.04	3,000,000.00	01/27/2017	Federal Farm Credit Bank	5086	3133EG5D3
										Federal Agency Issues - Coupon	Federal Agenc
	750	1,053	2.088		20,008,501.02	20,095,505.00	20,000,000.00		Subtotal and Average 14,697,025.86	Subtot	
ĭš		961	1.625	2.125	3,061,691.84	3,039,258.00	3,000,000.00	09/27/2019	US Treasury Bill	5405	9128286U9
ĸ			1.604	2.125	3,063,297.86	3,039,258.00	3,000,000.00	09/27/2019	US Treasury Bill	5404	9128286U9
చ			1.821	1.750	2,997,429.92	3,017,460.00	3,000,000.00	06/18/2019	US Treasury Bill	5384	912828VB3
		967	2.871	2.625	2,988,521.20	3,043,242.00	3,000,000.00	09/21/2018	US Treasury Bill	5277	9128284P2
		1,056	2.642	1.250	4,900,245.99	4,963,670.00	5,000,000.00	05/10/2018	US Treasury Bill	5206	912828Q37
ŏ	243 05/31/2020	950	1.638	1.500	2,997,314.21	2,992,617.00	3,000,000.00	10/24/2017	US Treasury Bill	5155	912828XE5
1										rities - Coupon	Treasury Securities - Coupon
क द	ays to Maturity	Days to Term Maturity	YTM 365	Stated Rate	Book Value	Market Value	Par Value	Purchase Date	Average Issuer Balance	Investment #	CUSIP

Portfolio SCVW

AC PM (PRF_PM2) 7.3.0

Report Ver. 7.3.6.1

Santa Clara Valley Water Dist. **Portfolio Details - Investments** Portfolio Management September 30, 2019

Page 2

	12/08/2023	1,529 1	1,659	2.140	2.250	3,013,084.34	3,071,068.59	3,000,000.00	05/24/2019	긎	Federal Home Loan Bank	5374	3130A3VC5
	09/11/2020	346 0	526	2.400	2.875	2,008,754.51	2,018,932.98	2,000,000.00	04/04/2019	Ŗ	Federal Home Loan Bank	5360	313370US5
	05/26/2023	1,333 0	1,550	2.701	2.700	2,000,000.00	2,006,693.52	2,000,000.00	02/26/2019	R.	Federal Home Loan Bank	5342	3130AFW52
	10/30/2023	1,490 1	1,726	3.327	3.500	3,019,408.40	3,004,322.43	3,000,000.00	02/07/2019	ᆽ	Federal Home Loan Bank	5340	3130AFAP2
-	12/09/2022	1,165 1	1,404	2.585	3.000	3,037,448.84	3,120,864.54	3,000,000.00	02/04/2019	ᆽ	Federal Home Loan Bank	5336	3130AFE78
	02/06/2023	1,224 0	1,461	2.822	2.960	3,003,389.06	3,009,279.30	3,000,000.00	02/06/2019		Federal Home Loan Bank	5335	3130AFTK3
	09/08/2023	1,438 0	1,680	2.560	3.375	2,060,129.72	2,131,731.98	2,000,000.00	02/01/2019	ᆽ	Federal Home Loan Bank	5334	313383YJ4
-	12/09/2022	1,165 1	1,411	2.684	3.000	3,028,398.76	3,120,864.54	3,000,000.00	01/28/2019	ᆽ	Federal Home Loan Bank	5332	3130AFE78
	10/30/2023	1,490 1	1,740	2.634	3.500	3,016,693.18	3,004,322.43	3,000,000.00	01/24/2019	긎	Federal Home Loan Bank	5323	3130AFAP2
-	12/09/2022	1,165 1	1,416	2.699	3.000	3,027,063.52	3,120,864.54	3,000,000.00	01/23/2019	Ŗ	Federal Home Loan Bank	5319	3130AFE78
	09/28/2022	1,093 0	1,461	3.000	3.000	3,000,000.00	3,026,204.91	3,000,000.00	09/28/2018	nk	Federal Home Loan Bank	5275	3130AEWM8
	03/10/2023	1,256 0	1,723	2.848	4.750	5,304,098.29	5,524,376.15	5,000,000.00	06/21/2018	R.	Federal Home Loan Bank	5244	3133XPKG8
-	03/11/2022	892 0	1,359	2.780	2.250	4,938,856.42	5,071,589.55	5,000,000.00	06/21/2018	Ŗ	Federal Home Loan Bank	5243	313378CR0
-	03/11/2022	892 0	1,359	2.789	2.250	4,937,776.12	5,071,589.55	5,000,000.00	06/21/2018	닺	Federal Home Loan Bank	5241	313378CR0
-	03/11/2022	892 0	1,361	2.804	2.625	4,600,853.51	4,727,764.13	4,620,000.00	06/19/2018	긎	Federal Home Loan Bank	5237	3130A1B80
	06/08/2023	1,346 0	1,826	3.100	3.100	5,000,000.00	5,039,482.60	5,000,000.00	06/08/2018	R.	Federal Home Loan Bank	5223	3130AEF54
-	05/28/2020	240 0	735	2.590	2.625	5,001,106.44	5,024,335.65	5,000,000.00	05/24/2018	긎	Federal Home Loan Bank	5215	3130AECJ7
	03/12/2021	528 0	1,030	2.765	3.625	5,059,388.87	5,133,887.10	5,000,000.00	05/17/2018	ᆽ	Federal Home Loan Bank	5211	3133732Y7
	03/12/2021	528 0	1,030	2.778	2.375	2,983,245.87	3,025,571.58	3,000,000.00	05/17/2018	ᆽ	Federal Home Loan Bank	5210	3130A0XD7
-	06/12/2020	255 0	1,008	1.410	1.750	3,006,939.11	2,997,853.71	3,000,000.00	09/08/2017	긎	Federal Home Loan Bank	5139	313383HU8
	03/12/2021	528 0	1,297	1.598	1.750	3,006,391.31	2,999,792.49	3,000,000.00	08/23/2017	Ŗ	Federal Home Loan Bank	5132	313382K69
47	06/11/2021	619 0	1,388	1.657	1.875	3,010,701.75	3,006,670.71	3,000,000.00	08/23/2017	nk	Federal Home Loan Bank	5131	313379RB7
,	04/30/2020	212 0	1,186	1.670	1.670	3,500,000.00	3,496,632.86	3,500,000.00	01/30/2017	nk	Federal Home Loan Bank	5087	3130AAQV3
	03/11/2022	892 0	896	1.644	1.900	3,020,869.98	3,018,830.28	3,000,000.00	09/27/2019	nk	Federal Farm Credit Bank	5406	3133ECHP2
	02/03/2023	1,221 0	1,225	1.616	2.900	1,045,802.06	1,041,576.56	1,000,000.00	09/27/2019	PK.	Federal Farm Credit Bank	5403	3133EJWA3
-	07/01/2022	1,004 0	1,096	1.780	1.750	2,997,580.00	3,009,387.21	3,000,000.00	07/01/2019	nk	Federal Farm Credit Bank	5392	3133EKTG1
	06/26/2023	1,364 0	1,461	1.814	1.770	2,995,264.48	3,017,604.39	3,000,000.00	06/26/2019	nk	Federal Farm Credit Bank	5387	3133EKSN7
	03/01/2023	1,247 0	1,350	1.791	2.120	5,054,162.51	5,084,135.55	5,000,000.00	06/20/2019	nk	Federal Farm Credit Bank	5386	3133ECGU2
	05/15/2023	1,322 0	1,425	1.814	2.125	4,655,232.24	4,679,109.05	4,596,000.00	06/20/2019	nk	Federal Farm Credit Bank	5385	3133ECPM0
	11/08/2023	1,499 1	1,604	1.899	2.300	3,054,781.10	3,082,103.70	3,000,000.00	06/18/2019	nk	Federal Farm Credit Bank	5383	3133EKKU9
	11/01/2023	1,492 1	1,597	1.910	2.200	3,042,539.75	3,070,043.04	3,000,000.00	06/18/2019	īk	Federal Farm Credit Bank	5382	3133EHN25
	12/20/2023	1,541 1	1,654	1.887	3.500	3,194,808.62	3,225,075.45	3,000,000.00	06/10/2019	nk	Federal Farm Credit Bank	5381	3133EDBU5
	09/05/2023	1,435 0	1,548	1.903	2.125	3,025,034.75	3,059,176.59	3,000,000.00	06/10/2019	nk	Federal Farm Credit Bank	5380	3133EKPG5
	12/12/2022	1,168 1	1,279	1.906	1.875	4,995,217.87	5,041,623.40	5,000,000.00	06/12/2019	nk	Federal Farm Credit Bank	5377	3133EKQP4
	05/17/2021	594 0	714	2.022	2.250	5,023,062.78	5,036,405.95	5,000,000.00	06/03/2019	랐	Federal Farm Credit Bank	5376	3133EKLQ7
	05/15/2023	1,322 0	1,452	2.140	2.300	1,816,010.35	1,848,709.99	1,805,000.00	05/24/2019	nk	Federal Farm Credit Bank	5375	3133EKLA2
												Federal Agency Issues - Coupon	Federal Agen
	Maturity Date	Term Maturity	Term	365	Rate	Book Value	Market Value	Par Value	Date	Average Balance	issuer	Investment#	CUSIP
	Blatenifer	7916		VTN	242424				Direchasa	Account			

Portfolio SCVW AC PM (PRF_PM2) 7.3.0

Federal Agency Issues - Coupon

CUSIP

Investment #

Issuer

Average Balance

Purchase Date

Par Value

Market Value

Stated Book Value Rate

365

Days to Maturity
Term Maturity Date

Page 3

3135G0ZY2	3135G0ZY2	3135G0A78	3137EADR7	3137EAEF2	3137EAEF2	3134GTYL1	3134G1PH0	3134G1CP6	3134G1FZ1	3134GS6X8	3134G9VX2	3134GSS63	3134GSJ48	3134GSC52	3134GSMU6	3134GB4R0	3134GBV82	3134G9YJ0	3130A/1X3	3130ADUJ9	3130AD4X/	3130ACN83	3133714H6	3130A5P86	3130ACKG8	313378J77	313378J77	313378J77	3130ABPV2	3130ABEC6	3130ABEC6	3130A9V32	3130A8H48	3130AAHE1	3133834G3
4873	4872	5180	5145	5120	5119	5394	5373	5361	5359	5351	5337	5321	5313	5283	5217	5162	5153	5041	5296	5214	5183	5179	5171	5169	5148	5147	5144	5123	5122	5103	5102	5062	5024	5390	5378
Fed Natt Mortgage Assoc	Fed Natl Mortgage Assoc	FNMA Discount Note	Fed Home Loan Mort Corp-CN	Fed Home Loan Mort Corp-CN	Fed Home Loan Mort Corp-CN	Federal Home Loan Mortgage Cor	Federal Home Loan Bank-CN	Federal Home Loan Bank	Federal Home Loan Bank																										
06/25/2015	06/25/2015	01/18/2018	09/13/2017	06/30/2017	06/30/2017	06/28/2019	05/28/2019	04/17/2019	04/08/2019	03/27/2019	02/04/2019	01/30/2019	12/27/2018	11/27/2018	06/15/2018	12/15/2017	10/30/2017	06/30/2016	12/14/2018	05/24/2018	01/19/2018	12/29/2017	12/26/2017	12/26/2017	10/24/2017	10/03/2017	09/13/2017	07/14/2017	07/14/2017	05/26/2017	05/26/2017	11/15/2016	07/01/2016	06/24/2019	06/06/2019
3,000,000.00	3,000,000.00	5,000,000.00	3,000,000.00	3,000,000.00	5,000,000.00	5,000,000.00	5,000,000.00	2,000,000.00	3,000,000.00	5,000,000.00	3,000,000.00	3,000,000.00	3,000,000.00	5,000,000.00	5,000,000.00	3,000,000.00	3,000,000.00	1,615,000.00	3,000,000.00	5,000,000.00	5,000,000.00	5,000,000.00	1,000,000.00	2,500,000.00	3,000,000.00	3,000,000.00	3,000,000.00	3,000,000.00	2,000,000.00	3,000,000.00	2,000,000.00	5,000,000.00	5,000,000.00	5,000,000.00	3,000,000.00
2,999,372.58	2,999,372.58	4,995,627.90	2,991,176.22	2,991,254.97	4,985,424.95	5,006,656.55	5,015,895.95	2,000,494.92	3,000,422.43	5,021,006.90	2,998,865.70	3,009,395.16	3,008,612.13	5,009,169.60	5,035,362.25	3,001,867.53	2,999,391.63	1,614,544.15	2,998,394.43	5,012,589.85	5,005,789.85	4,993,721.20	1,005,230.48	2,499,575.73	3,000,735.21	3,000,165.60	3,000,165.60	3,000,165.60	1,999,091.48	2,995,377.78	1,996,918.52	5,036,726.25	4,973,461.05	5,182,714.50	3,056,958.84
3,000,395.54	3,000,483.28	4,993,533.89	2,999,056.33	2,997,600.18	4,995,466.35	5,000,000.00	5,000,000.00	2,000,000.00	3,000,000.00	5,000,000.00	2,970,583.72	3,000,000.00	3,006,103.81	5,000,000.00	5,000,000.00	3,000,000.00	3,000,000.00	1,615,000.00	2,930,591.22	4,996,467.58	4,989,621.40	4,990,839.81	1,004,598.16	2,497,804.22	3,000,000.00	3,003,650.52	3,005,800.95	3,004,936.02	1,999,119.25	3,000,000.00	2,000,000.00	5,000,000.00	5,000,000.00	5,130,465.57	3,019,354.01
1.750	1.750	1.625	1.375	1.375	1.375	2.250	2.400	2.625	2.625	2.800	1.500	2.800	3.100	3.000	3.000	2.250	2.000	1.750	1.940	2.375	2.000	1.700	3.000	1.800	2.200	1.875	1.875	1.875	1.690	1.600	1.600	2.000	1.150	2.500	2.125
1.660	1.640	2.059	1.430	1.523	1.543	2.250	2.400	2.625	2.625	2.800	1.557	2.800	2.834	3.000	3.000	2.250	2.000	1.525	2.890	2.520	2.180	2.002	1.981	1.981	2.200	1.598	1.436	1.500	1.751	1.600	1.600	1.715	1.150	1.875	1.942
1,615	1,615	733	961	1.025	1.025	1,825	1,280	1,279	1,827	1,827	877	1.461	1.278	912	1.461	1,826	1,369	1,826	1,230	676	1,057	868	813	825	1.826	892	912	973	1.081	1.096	1.096	1,826	1,461	1,628	1.464
																			_		-		_												1.347 06/09/2023
																					48	3													

Portfolio SCVW

PM (PRF_PM2) 7.3.0

Page 4

CUSIP 3136G3U94 3135G0F73 3136G02F7 3135G0U35 3135G0U27 3136G4NM 3135G0T29 3135G0T29 3135G0ZY2 3135G0R39 Federal Agency Issues - Coupon 880591EN8 3135G0U43 3135G0P72 3136G3TU9 3136G3MK8 3135G0T45 3135G0T45 3135G0T29 3135G0R39 5174 4963 5391 5326 5276 5182 5181 5138 5026 5312 5299 5253 5088 5082 5325 5018 investment # Subtotal and Average **FNMA Discount Notes FNMA Discount Notes FNMA Discount Notes FNMA Discount Notes FNMA Discount Notes** Fed Natl Mortgage Assoc Tennesse Valley Authority FNMA Discount Notes Issuer 419,184,091.62 Average Balance 11/30/2015 02/28/2019 01/25/2019 06/30/2016 05/25/2016 06/24/2019 01/25/2019 09/21/2018 07/03/2018 01/19/2018 01/18/2018 09/08/2017 01/27/2017 01/23/2017 01/23/2017 Purchase Date 12/29/2017 12/24/2018 12/18/2018 406,399,000.00 5,000,000.00 3,000,000.00 3,000,000.00 5,000,000.00 2,173,000.00 3,000,000.00 3,000,000.00 5,000,000.00 5,000,000.00 5,000,000.00 5,000,000.00 3,000,000.00 3,000,000.00 3,000,000.00 4,473,000.00 3,000,000.00 1,000,000.00 3,000,000.00 1,100,000.00 Par Value 410,094,727.26 Market Value 5,034,050.00 2,167,421.89 3,053,185.44 5,059,563.15 4,495,623.23 3,143,982.90 4,990,661.20 2,997,082.98 2,989,392.00 3,020,430.00 4,986,555.35 4,991,479.70 4,991,479.70 2,994,887.82 2,999,372.58 2,998,193.37 2,998,193.37 1,096,657.95 994,525.83 407,074,630.71 4,970,618.87 4,389,277.48 5,000,000.00 3,000,000.00 5,028,938.49 3,004,667.87 4,914,715.81 4,989,091.05 3,001,377.51 3,001,295.39 3,036,480.95 2,987,687.69 2,139,333.41 2,938,540.19 4,988,776.48 2,999,036.44 2,999,032.19 **Book Value** 1,096,438.32 980,864.71 Stated Rate 1.400 1.125 1.875 1.600 2.750 1.875 2.500 2.200 1.500 1.500 1.500 1.750 1.000 1.000 1.375 1.350 1.500 2.202 2.560 2.546 2.603 2.044 2.603 2.656 2.733 2.900 2.883 2.064 2.048 1.460 1.125 1.806 1.385 1.515 1.350 1.871 365 1,241 Days to Term Maturity 1,264 1,673 1,278 1,279 1,016 1,827 1,20 1,42 1,033 1,004 91 935 85 822 83 77 77 1,049 1,442 739 602 426 917 584 630 917 560 969 3 150 150 150 90 55 56 23 23 09/12/2023 05/25/2021 03/30/2020 04/05/2022 04/05/2022 05/27/2022 08/15/2022 11/25/2019 05/07/2021 06/22/2021 02/28/2020 02/28/2020 11/30/2020 04/13/2021 02/28/2020 11/26/2019 10/24/2019 12/30/2019 10/24/2019 Maturity Date 49

Summit State Bank	235,000.00 240,000.00 1,670,000.00	234,923.16 240,863.52 1,684,999.34	235,000.00 240,000.00 1,670,000.00 55 608 591 58	9 00 00 00 00 00 00 00 00 00 00 00 00 00		1.700	1.700 1.700 2.500 2.495 2.432 2.570 2.570
02/15/2019	235,000.00 240,000.00 1,670,000.00		234,923.16 240,863.52 1,684,999.34		235,000.00 240,000.00 1,670,000.00	235,000.00 1.700 240,000.00 2.500 1,670,000.00	235,000.00 1.700 1.700 240,000.00 2.500 2.495 1,670,000.00 2.432
02/15/2019	235,000.00 240,000.00 1,670,000.00		234,923.16 240,863.52 1,684,999.34	_	235,000.00 240,000.00 1,670,000.00	235,000.00 1.700 240,000.00 2.500 1,670,000.00	235,000.00 1.700 1.700 240,000.00 2.500 2.495 1,670,000.00 2.432
	235,000.00		234,923.16 240,863.52		235,000.00	235,000.00 1.700	235,000.00 1.700 1.700 2 240,000.00 2.500 2.495
	235,000.00		234,923.16	0, 1	235,000.00	235,000.00 1.700	3 235,000.00 1.700 1.700
11/24/2017				•	270,000.00	11.000	
MUFG Union Bank NA 07/03/2018 2	240 000 00		241,550.40		240 000 00	240,000,00 2,650	241,550.40 240,000.00 2.650 2.650 734
11/22/2017	235,000.00		234,961.70		235,000.00	235,000.00	235,000.00 1.800
08/31/2018	240,000.00		242,186.88	242,186.88 240,000.00		240,000.00	240,000.00 2.800
06/06/2018	240,000.00		241,082.16	0)	6 240,000.00	6 240,000.00	6 240,000.00 2.300
First Tech Fed Credit Union 07/16/2018 2	240,000.00		249,431.52	249,431.52 240,000.00		240,000.00	240,000.00 3.250

Portfolio SCVW

PM (PRF_PM2) 7.3.0

Page (

	733	1,297	2.440		14,952,021.56	15,180,558.91	15,000,000.00		Subtotal and Average 14,950,875.93	Su	
03/15/2023		1,826	2.500	2.500	2,000,000.00	2,003,945.80	2,000,000.00	03/15/2018	INTL FINANCE CORP	5193	45950VLP9
03/30/2020		1,039	1.526	1.750	3,003,256.61	2,995,733.49	3,000,000.00	05/26/2017	INTL FINANCE CORP	5111	45950KCL2
09/27/2023	-	1,759	2.955	3.000	3,004,919.17	3,157,364.13	3,000,000.00	12/03/2018	INTL BK RECON & DEVELOP	5290	459058GL1
05/24/2021		1,105	2.805	1.376	1,955,162.88	1,988,360.00	2,000,000.00	05/15/2018	INTL BK RECON & DEVELOP	5209	459058FH1
11/09/2020		1,014	2.330	2.125	2,993,426.43	3,009,275.49	3,000,000.00	01/30/2018	INTERAMERI DEV	5187	4581X0CD8
04/19/2021	566 04/1	1,070	2.785	2.625	1,995,256.47	2,025,880.00	2,000,000.00	05/15/2018	Inter-American Dev't Bank	5208	4581X0DB1
	180										Supranational
	_	_	2.438		21,633,696.82	21,633,696.82	21,633,696.82		Subtotal and Average 21,591,848.11	Su	
			2.390	2.390	10,107,216.17	10,107,216.17	10,107,216.17	ī	Technology Credit Union	5369	STS5569
	<u> </u>	_	2.776	2.776	246,396.65	246,396.65	246,396.65		Technology Credit Union	5310	SYS5310
	_	_	2.610	2.610	241,120.69	241,120.69	241,120.69	07/26/2019	Provident Credit Union	5397	SYS5397
	_	_	2.500	2.500	5,015,581.80	5,015,581.80	5,015,581.80	08/16/2019	Meriwest Credit Union	5398	SYS5398
	<u> </u>	_	2.500	2.500	241,334.90	241,334.90	241,334.90	07/11/2019	Meriwest Credit Union	5395	SYS5395
	_	_	0.005	0.005	0.00	0.00	0.00	07/01/2019	Deposit Account	4912	SYS4912
	_	_	2.440	2.440	5,047,713.01	5,047,713.01	5,047,713.01		Community Bank of the Bay	5371	SYS5371
		_	2.704	2.704	246,021.46	246,021.46	246,021.46		Community Bank of the Bay	5309	SYS5309
		_	2.250	2.250	244,118.33	244,118.33	244,118.33		Bank of San Francisco	5311	SYS5311
50		_	2.470	2.470	244,193.81	244,193.81	244,193.81		Alliance Credit Union	5317	SYS5317
`										it Account	IImeCD_Deposit Account
	_	_	0.050		37,421,183.60	37,421,183.60	37,421,103.00				!
	_		0.00	0.000	37,421,103.00	07,7£1,100:00	27 424 422 62	ī	Subtotal and Average 22 450 000 70		
					27 401 402 60	37 /21 183 60	37 421 183 60		Daily Income US Gov MMF	4102	23380W523
										Account	Money Market Account
	916	1,402	2.630		17,804,770.04	18,220,487.58	18,003,000.00		Subtotal and Average 17,802,739.10	Su	
11/15/2022		1,317	2.412	2.050	2,970,651.60	3,029,279.28	3,003,000.00	04/08/2019	Private Export Funding Corp	5367	742651DR0
11/03/2022		1,645	3.041	2.650	1,977,581.53	2,050,655.28	2,000,000.00	05/03/2018	Microsoft Corp	5203	594918BH6
10/01/2020		1,361	1.938	3.000	3,030,581.22	3,033,994.56	3,000,000.00	01/09/2017	Microsoft Corp	5075	594918AH7
03/01/2023		1.457	2.697	2.050	1,958,337.60	2,013,470.66	2,000,000.00	03/05/2019	Johnson & Johnson	5350	478160BT0
03/03/2022		1.281	2.889	2.250	2,956,130.74	3,035,230.59	3,000,000.00	08/30/2018	Johnson & Johnson	5265	478160CD4
02/23/2021		1.012	2 875	2.250	1.983.330.57	2,009,093.14	2,000,000.00	05/18/2018	Apple Inc	5213	037833BS8
01/13/2023	1.200 01/1:	1.716	2.819	2.400	2,928,156.78	3,048,764.07	3,000,000.00	05/03/2018	Apple Inc	5202	037833DE7
										lotes	Medium Term Notes
Maturity Date	Days to Ma Term Maturity	Term !	365	Stated Rate	Book Value	Market Value	Par Value	Purchase Date	Average salance	Investment #	CUSIP

Portfolio SCVW AC PM (PRF_PM2) 7.3.0

Page 6

Importment #		Purc				Stated	MIX	Day	Ma
			- 41	HIGH NOT A GING	DOOK AGING	T G G			Date
5198	County of Alameda	03/29/2018	2,305,000.00	2,439,104.90	2,376,375.90	4.000	2.832	-	35 08/01/2022
5054	CA Department Water Resources	09/28/2016	2,834,051.43	2,832,606.06	2,834,051.43	1.713	1.713	_	
5263	CA Department Water Resources	08/13/2018	2,000,000.00	2,012,440.00	1,956,474.89	2.000	2.894		
5246	City of Los Angeles CA	07/12/2018	2,500,000.00	2,575,875.00	2,500,000.00	2.900	2.899		
5247	City of Los Angeles CA	07/12/2018	2,500,000.00	2,575,875.00	2,500,000.00	2.900	2.899		
5285	City of Pasadena	12/06/2018	1,055,000.00	1,099,837.50	1,055,000.00	3.338	3.338		
5286	City of Pasadena	12/06/2018	500,000.00	513,745.00	500,000.00	3.235	3.235		
5362	Gavilan Joint Community CLG-A1	04/18/2019	2,000,000.00	2,023,940.00	2,000,000.00	2.450	2.449	-	
5363	Gavilan Joint Community CLG-A1	04/18/2019	500,000.00	509,895.00	500,000.00	2.520	2.519		
5364	Gavilan Joint Community CLG-A1	04/18/2019	400,000.00	411,316.00	400,000.00	2.620	2.619		
5368	LA County Redev Agency	04/22/2019	1,750,000.00	1,755,880.00	1,718,971.46	2.000	2.480	-	
5329	Marin CCD GO-B1	02/07/2019	600,000.00	622,368.00	600,000.00	2.895	2.895		
5330	Marin CCD GO-B1	02/07/2019	500,000.00	513,780.00	500,000.00	2.813	2.813		35 08/01/2022
5349	Marin CCD GO-B1	03/04/2019	2,080,000.00	2,123,222.40	2,078,063.41	2.566			08/01/2022
5401	Ohlone Community College	09/26/2019	2,000,000.00	1,987,860.00	2,000,000.00	1.814	1.814	1,771 1,766	66 08/01/2024 L
5393	San Bernardino County	07/02/2019	5,000,000.00	5,002,600.00	5,000,000.00	2.050	2.050	1,187 1,096	10/01/2022
5156	Cnty Santa Clara	11/09/2017	3,000,000.00	3,004,650.00	3,005,682.28	2.125	1.890	996 3	305 08/01/2020
5388	SC County Financing Auth	06/27/2019	2,000,000.00	2,001,220.00	2,003,262.05	2.050	1.944	674 5	578 05/01/2021
5343	San Francisco City & County CA	02/26/2019	455,000.00	465,128.30	455,000.00	2.623	2.622		988 06/15/2022
5294	SF Bay Area Rapid Transit Dist	12/10/2018	1,385,000.00	1,394,819.65	1,372,721.77	2.387	2.916		639 07/01/2021
5164	San Fran CY&Cnty CA PUC WTR	12/28/2017	1,000,000.00	1,021,750.00	1,000,000.00	2.619	2.619	1,769 1,127	27 11/01/2022
5165	San Fran CY&Cnty CA PUC WTR	12/28/2017	400,000.00	400,092.00	400,000.00	2.132	2.127		31 11/01/2019
5167	San Fran CY&Cnty CA PUC WTR	12/28/2017	100,000.00	100,416.00	100,000.00	2.298	2.292		397 11/01/2020
5331	San Fran CY&Cnty CA PUC WTR	01/29/2019	875,000.00	894,031.25	868,175.39	2.619	2.887	1,372 1,127	27 11/01/2022
5189	San Jose Redevelopment Ag	02/26/2018	3,000,000.00	3,056,790.00	2,984,095.67	2.630	2.830		35 08/01/2022
5190	San Jose Redevelopment Ag	02/28/2018	2,000,000.00	2,037,860.00	1,992,034.65	2.630	2.780	1,615 1,035	35 08/01/2022
5219	San Jose Evergreen	06/05/2018	285,000.00	287,659.05	285,000.00	2.827	2.828	819 3	336 09/01/2020
5220	San Jose Evergreen	06/05/2018	230,000.00	243,857.50	238,128.27	5,000	3.051		701 09/01/2021
5221	San Jose Evergreen	06/05/2018	130,000.00	141,928.80	136,257.00	5.000	3.223	1,549 1,066	66 09/01/2022
5352	University of California	03/19/2019	250,000.00	254,885.00	250,000.00	2.608	2.607	1,153 9	957 05/15/2022
5353	University of California	03/19/2019	600,000.00	615,930.00	600,000.00	2.657	2.657	1,518 1,322	22 05/15/2023
5365	University of California	05/15/2019	500,000.00	520,820.00	506,572.80	2.900	2.595	1,827 1,688	88 05/15/2024
5366	University of California	04/09/2019	1,000,000.00	1,011,600.00	1,002,757.78	2.526	2.350	•	592 05/15/2021
5370	University of California	05/01/2019	1,565,000.00	1,611,621.35	1,577,842.47	2.750	2.510	1,475 1,322	22 05/15/2023
5399	University of California	08/21/2019	500,000.00	509,290.00	514,775.78	2.570	1.680	998 9	957 05/15/2022
5400	University of California	09/04/2019	265,000.00	275,104.45	278,751.27	3.338	1.700	984 9	957 05/15/2022
	5198 5054 5263 5246 5227 5286 5362 5363 5364 5368 5393 5364 5393 5165 5393 5165 5393 5165 5393 5165 5393 5165 5393 55361 5393 55365 5388 5331 55365 5365 5365 5365 5365 5365 536	County of Alameda CA Department Water Resources CA Department Water Resources City of Los Angeles CA City of Los Angeles CA City of Pasadena Gavilan Joint Community CLG-A: Gavilan Joint	County of Alameda CA Department Water Resources City of Los Angeles CA City of Pasadena City of Pasadena City of Pasadena Gavilan Joint Community CLG-A1 Gavilan Joint Community CLG-A1 Gavilan Joint Community CLG-A1 Gavilan Joint Community CLG-A1 County Redev Agency Marin CCD GO-B1 Son Bernardino County Cnty Santa Clara SC County Financing Auth San Fran CY&Cnty CA PUC WTR San Jose Redevelopment Ag San Jose Evergreen Jose Evergreen San Jose Evergreen San Jose Evergreen Juniversity of California University of California University of California University of California University of California	Average Purchase Balance Date County of Alameda CA Department Water Resources City of Los Angeles CA City of Los Angeles CA City of Pasadena City of California University of California	### Issuer Average Purchase	### Issuer Balance Purchase Par Value Market Value County of Alameda Capaminent Water Resources 09/25/2018 2,305,000.00 2,439,104,90 CA Department Water Resources 09/25/2018 2,300,000.00 2,575,675,00 City of Los Angeles CA 07/12/2018 2,500,000.00 2,575,675,00 City of Pasaderian 12/06/2018 5,000,000.00 2,575,675,00 City of Pasaderian 12/06/2018 5,000,000.00 2,575,675,00 City of Pasaderian 2/06/2018 5,000,000.00 2,575,675,00 City of Pasaderian 2/06/2019 5,000,000.00 2,575,675,00 City of Pasaderian 2/06/2019 5,000,000.00 2,575,675,00 City of Pasaderian 2/06/2019 5,000,000.00 5,59,889,00 2,001,2019 2,000,000.00 2,001,2019 2,000,000.00 2,001,2019 2,000,000.00 2,001,2019 2,000,000.00 2,001,2019 2,000,000.00 2,001,2019 2,000,000.00 2,001,2019 2,000,000.00 2,001,2019 2,000,000.00 2,001,2019 2,000,000.00 2,001,2019 2,000,000.00 2,001,200,00	### Issuer Average Purchase	### Ibsurer Average Purchase Par Value Balance Par Value Par Value Balance Par Value Par Value Balance Par Value Par Value Balance Par Value Par Value Balance Par Value Balance Par Value Par Value	stromnt # Ibasur Average Purchase Purchase Par Value Bank Market Value Book Value Rak YTM Frem 6 County of Alameda 02/28/2019 2,295,000.00 2,489,104.90 2,276,275.00 APO 2,281,1598 6 CA Department Water Resources 09/28/2019 2,290,000.00 2,275,275.00 2,280,000.00 2,284,551.43 1,713 1,774 2,273,240.00 2,000,000.00 2,573,575.00 2,500,000.00 2,573,575.00 2,500,000.00 2,573,575.00 2,500,000.00 2,573,575.00 2,500,000.00 2,573,575.00 2,500,000.00 <td< td=""></td<>

Portfolio SCVW AC PM (PRF_PM2) 7.3.0

Page 7

		93974D5Q7	Municipal Bonds	CUSIP
		5279		Investment #
Total and Average	Subtotal and Average	Washington State GO Bond		ent# Issuer
626,052,887.80	48,388,706.81	ond		Average Balance
		10/01/2018		Purchase Date
625,799,523.43	50,064,051.43	2,000,000.00		Par Value
630,899,108.30	50,959,358.21	2,109,560.00		Market Value
626,255,918.57	50,082,523.24	1,992,528.97	- 1	Book Value
		3.030		Stated
2.153	2.499	3.136		YTM 365
2.153 1,022 628	1,357	1,765		Term
628	989	3.136 1,765 1,400 08/01/2023	J. S.	Days to Maturity Term Maturity Date

Page 8

	ı	lo
		CUSIP
Total Cash an	Av	Investment #
Total Cash and Investments	Average Balance	Issuer
626.052.887.80	0.00	Average Balance
		Date
625.799.523.43		Par Value
630.899.108.30		Market Value
626 255 918 57		Book Value
		Stated Rate
2 153		365
1.022	0	Term N
628	0	Days to Term Maturity

PM (PRF_PM2) 7.3.0

Sorted by Transaction Date - Transaction Date July 1, 2019 - September 30, 2019 Santa Clara Valley Water Dist. **Transaction Activity Report** All Funds

SANTA CLARA VALLEY WATER 5750 Almaden Expressway San Jose, San Jose, Ca 951 (408)265-2607

0.00		5,000,000.00	5,000,000.00						Totals for 07/02/2019		
5,000,000.00		5,000,000.00				07/02/2019	Redemption	Money Market Fund	23380W523	82	4102
-5,000,000.00			5,000,000.00		10/01/2022	07/02/2019	Purchase	San Bernardino Cnty	796815ZG6	8 8	5393
-98,680,177.53	213,617.24	6,026,399.17	104,920,193.94						Totals for 07/01/2019		
63,503.86	63,503.86					07/01/2019	Interest	Money Market Fund	23380W523	82	4102
0.00	-3,541.67	3,541.67			06/30/2021	07/01/2019	Accr Int	FEDERAL HOME	3134G9VX2	8 83	533/
18,750.00	18,750.00				06/30/2021	07/01/2019	Interest	FEDERAL HOME	3134G9VX2	8 83	5337
16.529.98	16.529.98				07/01/2021	07/01/2019	Interest	SFOTRN 2.387%	797669XU7	82	5294
468.82	468.82				08/28/2020	07/01/2019	Interest	FIGBCA 2.3% MAT	320337BV9	82	5233
16.900.00	16.900.00				06/29/2020	07/01/2019	Interest	FHLB-C 1.69% MAT	3130ABPV2	82	5122
14.131.25	14.131.25				06/30/2021	07/01/2019	Interest	FHLMC 1.3% MAT	3134G9YJ0	82	5041
30,000.00	30,000.00				12/30/2019	07/01/2019	Interest	FHLMC 1.% MAT	3134G9XU6	82	5027
28 125 00	28 125 00				12/30/2019	07/01/2019	Interest	FNMAD 1.125%	3136G3TU9	82	5026
28 750 00	28 750 00				07/01/2020	07/01/2019	Interest	FHLB-C 1.15% MAT	3130A8H48	82	5024
15 000 00		15.000.00				07/01/2019	Redemption	Money Market Fund	23380W523	82	4102
10.497.50		10.497.50				07/01/2019	Redemption	Money Market Fund	23380W523	·82	4102
2 997 360 00		2 997 360 00				07/01/2019	Redemption	Money Market Fund	23380W523	82	4102
3 000 000 00		3.000.000.00		Call	12/30/2019	07/01/2019	Redemption	FHLMC 1.% MAT	3134G9XU6	82	5027
-30,000,00			30,000.00			07/01/2019	Purchase	Money Market Fund	23380W523	82	4102
_ `			18,750.00			07/01/2019	Purchase	Money Market Fund	23380W523	82	4102
14 131 25 4			14.131.25			07/01/2019	Purchase	Money Market Fund	23380W523	82	4102
_			468.82			07/01/2019	Purchase	Money Market Fund	23380W523	82	4102
-5 400 000 00			5.400.000.00			07/01/2019	Purchase	Money Market Fund	23380W523	82	4102
-16 529 98			16.529.98			07/01/2019	Purchase	Money Market Fund	23380W523	82	4102
-28 750 00			28 750 00			07/01/2019	Purchase	Money Market Fund	23380W523	82	4102
-28 125 00			28.125.00			07/01/2019	Purchase	Money Market Fund	23380W523	82	4102
-15,000,00			15 000 00			07/01/2019	Purchase	Money Market Fund	23380W523	82	4102
-10,500.00			10 497 50			07/01/2019	Purchase	Money Market Fund	23380W523	82	4102
-16 900 00			16.900.00			07/01/2019	Purchase	Money Market Fund	23380W523	82	4102
-63.503.86			63,503.86			07/01/2019	Purchase	Money Market Fund	23380W523	82	4102
-3 000 000 00			3.000.000.00			07/01/2019	Purchase	Money Market Fund	23380W523	82	4102
-37 024 960 E4			37 924 860 51			07/01/2019	Purchase	Money Market Fund	23380W523	82	4102
-2,997,360.00			55 355 317 02		0110111011	07/01/2019	Purchase	LAIF 4.958%	SYS88-0237LAIF	82	88-0237LAIF
Casil	III(G) Gal	· ajaomio	2 007 360 00		07/01/2022	07/01/2019	Purchase	FEDERAL FARM CR Purchase	3133EKTG1	82	5392
Total	Interset	Principal Paydowns	New Principal	RedemptionType	MaturityDate	TransactionDate	TransactionType	Inv Descrip	CUSIP	Fund	Investment #

Run Date: 10/09/2019 - 15:47

Page 2

Principal Paried CUSIP	12,750,000.00		12,750,000.00				07/18/2019	Redemption	Money Market Fund	23380W523	82	4102
Part Culii Part Culii Part Culii Part Descrip Particulos Transaction Data Maturily Data Maturily Data Particulos Particu	-4,710,000.00	2,856.33	240,000.00	4,952,856.33						Totals for 07/17/2019		
Part Cubb Introduction Part	2,856.33	2,856.33				07/16/2019	07/17/2019	Interest	MECBK 2.4% MAT	583614BL5	82	5315
	240,000.00		240,000.00		Maturity	07/16/2019	07/17/2019	Redemption	MECBK 2.4% MAT	583614BL5	82	5315
	-4,950,000.00			4,950,000.00			07/17/2019	Purchase	Money Market Fund	23380W523	82	4102
	-2,856.33			2,856.33			07/17/2019	Purchase	Money Market Fund	23380W523	82	4102
	9,710,000.00	641.10	9,950,000.00	240,641.10						Totals for 07/16/2019		
	641.10	641.10				07/18/2022	07/16/2019	Interest	1STTCH 3.25% MAT	33715LBT6	82	5260
Frund CUSIP Inv Descrip TransactionType TransactionDate MaturityOate MaturityOate MaturityOate Principal Psychomes 1,550,000.00 3,153.86 1,550,000.0	9,950,000.00		9,950,000.00				07/16/2019	Redemption	Money Market Fund	23380W523	82	4102
Fund CUSIP Inv Descrip TransactionType TransactionType TransactionType Principal Princ	-240,000.00			240,000.00			07/16/2019	Purchase	Money Market Fund	23380W523	82	4102
Fund CUSIP Inv Descrip TransactionType TransactionDate Marver Fund Redemption Section	-641.10			641.10			07/16/2019	Purchase	Money Market Fund	23380W523	82	4102
Fund CUSIP Inv Descrip TransactionType MaturityDate Ma	150,000.00	289,767.71	150,000.00	289,767.71						Totals for 07/15/2019		
Fund CUSIP	253,274.56	253,274.56					07/15/2019	Interest	LAIF 4.958%	SYS88-0237LAIF	82	88-0237LAIF
	493.15	493.15				04/15/2020	07/15/2019	Interest	Ċ	866264DD3	82	5338
Internet # Fund CUSIP Inv Descrip TransactionTate TransactionTate TransactionTate TransactionTate TransactionType Principal Period Per	36,000.00	36,000.00				01/13/2023	07/15/2019	Interest		037833DE7	82	5202
	150,000.00		150,000.00				07/15/2019	Redemption	Money Market Fund	23380W523	82	4102
TransactionType Principal Paydowns Interest S2 23380W523 Money Market Fund Redemption 07/03/2019 07/08/2029 07/08/2029 3,153.86 18,550,000.00 3,153.86 18,5	-253,274.56			253,274.56			07/15/2019	Purchase	LAIF 4.958%	SYS88-0237LAIF	82	88-0237LAIF
Intendent # Fund CUSIP Inv Descrip TransactionType TransactionType TransactionType TransactionType Redemption RedemptionType RedemptionTy	-36,000.00			36,000.00			07/15/2019	Purchase	Money Market Fund	23380W523	82	4102
Internet # Fund CUSIP Inv Descrip IrransactionType Irransa	-493.18			493.15			07/15/2019	Purchase	Money Market Fund	23380W523	82	4102
TransactionType Transactio	-13,550,000.00			13,550,000.00						Totals for 07/12/2019		
Impurent# Fund CUSIP Inv Descrip TransactionType TransactionType TransactionDate MaturityDate Redemption MaturityDate RedemptionType Principal Paydowns Interest -3,1	-13,550,000.00			13,550,000.00			07/12/2019	Purchase	Money Market Fund	23380W523	82	4102
Fund CUSIP Inv Descrip TransactionType TransactionDate MaturityDate	200,000.00		200,000.00							Totals for 07/11/2019		
Fundt Fund CUSIP Inv Descrip TransactionType TransactionDate MaturityDate MaturityDate MaturityDate MaturityDate Principal Paydowns Interest 43,1 45,50,00.00 3,153.86	200,000.00		200,000.00				07/11/2019	Redemption	Money Market Fund	23380W523	82	4102
timent# Fund CUSIP Inv Descrip TransactionType TransactionDate MaturityDate RedemptionType Principal Paydowns Interest 43,1 82 23380W523 Money Market Fund Purchase 07/03/2019 3,153.86 16,550,000.00 3,153.86 16,550,000.00 3,153.86 3,1 82 23380W523 Money Market Fund Purchase 07/03/2019 07/06/2020 3,153.86 16,550,000.00 3,153.86 3,1 82 23380W523 Money Market Fund Purchase 07/03/2019 07/06/2020 3,300,000.00 3,153.86 16,550,000.00 3,153.86 3,1 82 23380W523 Money Market Fund Purchase 07/06/2019 3,300,000.00 3,300,000.00 3,300,000.00 3,300,000.00 3,300,000.00 3,300,000.00 3,300,000.00 3,300,000.00 3,300,000.00 3,300,000.00 3,300,000.00 3,300,000.00 3,300,000.00 3,300,000.00 3,300,000.00 3,300,000.00 3,550,00 3,550,00 3,550,00 3,550,00 3,550,00 3,550,00 </td <td>2,450,000.00</td> <td></td> <td>2,450,000.00</td> <td></td> <td></td> <td></td> <td></td> <td></td> <td></td> <td>Totals for 07/10/2019</td> <td>•</td> <td></td>	2,450,000.00		2,450,000.00							Totals for 07/10/2019	•	
triment # Fund CUSIP Inv Descrip TransactionType TransactionDate MaturityDate RedemptionType Principal Perincipal Per	2,450,000.00		2,450,000.00				07/10/2019	Redemption	Money Market Fund	23380W523	82	4102
trment# Fund CUSIP Inv Descrip TransactionType TransactionDate MaturityDate RedemptionType RedemptionType Principal 82 23380W523 Money Market Fund Purchase 07/03/2019 3,153.86 3,153.86 45,50,0 45,50,0 16,550,000.00 3,153.86 16,550,000.00 3,153.86 16,550,000.00 3,153.86 16,550,000.00 3,153.86 16,550,000.00 3,153.86 16,550,000.00 3,153.86 16,550,000.00 3,153.86 16,550,000.00 3,153.86 16,550,000.00 3,153.86 16,550,000.00 3,153.86 16,550,000.00 3,153.86 16,550,000.00 3,153.86 16,550,000.00 3,300,000.00 3,300,000.00 3,300,000.00 3,300,000.00 3,300,000.00 3,300,000.00 3,300,000.00 3,300,000.00 3,550,000.00 3	600,000.00		600,000.00							Totals for 07/09/2019		
trment # Fund CUSIP Inv Descrip TransactionType TransactionDate MaturityDate RedemptionType Principal Paydowns Principal Paydowns Interest -3,1 82 23380W523 Money Market Fund Purchase 07/03/2019 07/03/2019 3,153.86 16,550,000.00 3,300,000.00 3,300,000.00 3,300,000.00 3,300,000.00 3,300,000.00	600,000.00		600,000.00				07/09/2019	Redemption	Money Market Fund	23380W523	82	4102
fund CUSIP Inv Descrip TransactionType TransactionDate MaturityDate RedemptionType Principal Interest -3,1 82 23380W523 Money Market Fund Purchase 07/03/2019 3,153.86 16,550,000.00 16,550,000.00 16,550,000.00 3,153.86 16,550,000.00 3,153.86 3,153.86 3,153.86 16,550,000.00 3,300,000.00 3,300,000.00 3,300,000.00 3,300,000.00 3,300,000.00 3,300,000.00 3,300,000.00 3,300,000.00<	-1,550,000.00			1,550,000.00						Totals for 07/08/2019		
trnent # Fund CUSIP Inv Descrip TransactionType TransactionDate MaturityDate RedemptionType Principal Interest -3,1 82 23380W523 Money Market Fund Purchase 07/03/2019 3,153.86 16,550,000.00 16,550,000.00 16,550,000.00 3,153.86 16,550,000.00 3,153.86 3,300,000.00 3,153.86 3,300,000.00 3,300,000.00 3,300,000.00 3,300,000.00 3,300,000.00 3,300,000.00 3,300,000.00 3,300,000.00 3,300,000.00 3,300,000.00 3,300,000.00 3,300,000.00 3,300,000.00 3,300,000.00 3,300,000.00 <td< td=""><td>-1,550,000.00</td><td></td><td></td><td>1,550,000.00</td><td></td><td></td><td>07/08/2019</td><td>Purchase</td><td>Money Market Fund</td><td>23380W523</td><td>82</td><td>4102</td></td<>	-1,550,000.00			1,550,000.00			07/08/2019	Purchase	Money Market Fund	23380W523	82	4102
tment # Fund CUSIP Inv Descrip TransactionType TransactionDate MaturityDate RedemptionType RedemptionType Principal Interest -3,1 82 23380W523 Money Market Fund Purchase 07/03/2019 07/03/2019 3,153.86 16,550,000.00 16,550,000.00 3,153.86 3,153.86 3,153.86 3,153.86 3,153.86 3,153.86 16,550,000.00 3,153.86 16,550,0	-3,300,000.00			3,300,000.00						Totals for 07/05/2019		
trnent # Fund CUSIP Inv Descrip TransactionType TransactionDate MaturityDate RedemptionType Principal Paydowns Interest -3,1 82 23380W523 Money Market Fund Purchase 07/03/2019 3,153.86 16,550,000.00 16,550,000.00 3,153.86 3,153.86 3,153.86 16,550,000.00 3,153.86 16,55	-3,300,000.00			3,300,000.00			07/05/2019	Purchase	- 1	23380W523	82	4102
trnent # Fund CUSIP Inv Descrip TransactionType TransactionDate MaturityDate RedemptionType Principal Paydowns Interest -3,1 82 23380W523 Money Market Fund Purchase 07/03/2019 3,153.86 3,153.86 16,550,000.00 16,550,000.00 16,550,000.00 3,153.86	16,550,000.00	3,153.86	16,550,000.00							Totals for 07/03/2019		
tment# Fund CUSIP Inv Descrip TransactionType TransactionDate MaturityDate RedemptionType Principal Paydowns Interest 82 23380W523 Money Market Fund Purchase 07/03/2019 3,153.86 3,153.86 82 23380W523 Money Market Fund Redemption 07/03/2019 16,550,000.00 16,550,000.00	3,153.86	3,153.86				07/06/2020	07/03/2019	Interest	MUFG 2.65% MAT	624786CU1	82	5250
New Principal Inv Descrip TransactionType TransactionDate MaturityDate RedemptionType Principal Paydowns Interest 3.153.86 -3.1	16,550,000.00		16,550,000.00				07/03/2019	Redemption	Money Market Fund	23380W523	82	4102
New Principal Fund CUSIP Inv Descrip TransactionType TransactionDate MaturityDate RedemptionType Principal Paydowns Interest	-3,153.86						07/03/2019	Purchase	Money Market Fund	23380W523	82	4102
	Total Cash	Interest	Principal Paydowns	Prin	RedemptionType	MaturityDate	TransactionDate	TransactionType	Inv Descrip	CUSIP	Fund	Investment #

Page 3

estment #	Fund	CUSIP	Inv Descrip	TransactionType	TransactionDate	MaturityDate	RedemptionType	New	Principal	ntorpet	Total
						and the second		Finicipai	Fayuowiis	Interest	Casn
		Totals for 07/18/2019	19						12,750,000.00	1	12,750,000.00
02	82	23380W523	Money Market Fund Purchase	Purchase	07/19/2019			39 375 00			20 375 00
3	3	23380W523	Money Market Find	Displace	0714010010			00,000			-39,379,00
)		10000	INICITED INICITATION	nu ruicilase	6107/81//0			9,000,000.00			9.000.000.00
02	82	23380W523	Money Market Fund	ind Purchase	07/19/2019			4 700 000 00			4 700 000 00
56	82	3137EAEB1	FMAC-C 0.875%	Redemption	07/10/2010	07/10/2010		1,1 00,000.00		,	4,100,000.00
	1	0.00.00	LINE C.		8L0Z/8L//0	0//19/2019	Maturity		3 000 000 00		3 000 000

-42,000.00 -29,225.00 -30,000.00		71	42,000.00 29,225.00 30,000.00			07/30/2019 07/30/2019 07/30/2019	Purchase Purchase Purchase	Money Market Fund Money Market Fund Money Market Fund	23380W523 23380W523 23380W523	8 8 8	4102 4102 4102
9,700,000.00	30,450.00	9,700,000.00	30,450.00						lotals for 07/29/2019		
30,450.00	30,450.00				01/27/2022	07/29/2019	Interest	FFCB 2.03% MAT	3133EG5D3	82	5086
9.700.000.00		9,700,000.00	3,700.00			07/29/2019	Redemption	Money Market Fund	23380W523	82	4102
20 450			30 450 00			07/29/2019	Purchase	Money Market Fund	23380W523	82	4102
-1,350,000.00			1,350,000.00					9	Totals for 07/26/2019		
-1,350,000.00			1,350,000.00			07/26/2019	Purchase	Money Market Fund	23380W523	82	4102
210,000.00		210,000.00						9	Totals for 07/25/2019		
210,000.00		210,000.00				07/25/2019	Redemption	Money Market Fund	23380W523	82	4102
1,800,000.00	328.36	1,800,000.00	328.36					9	Totals for 07/24/2019		
328.36	328.36				11/25/2019	07/24/2019	Interest	PCB 1.7% MAT	69406PCQ0	82	5160
1.800.000.00		1,800,000,00				07/24/2019	Redemption	Money Market Fund	23380W523	82	4102
-328-36			328.36			07/24/2019	Purchase	Money Market Fund	23380W523	82	4102
1,100,000.00		11,100,000.00	10,000,000.00				120	9	Totals for 07/23/2019		
1,100,000.00		1,100,000.00				07/23/2019	Redemption	Money Market Fund	23380W523	82	4102
10.000.000.00		10,000,000.00		Maturity	07/23/2019	07/23/2019	Redemption	UNITED STATES	912796VM8	82	5389
-9 983 848 61			9.983.848.61			07/23/2019	Purchase	Money Market Fund	23380W523	82	4102
10 10			16 151 39			07/23/2019	Purchase	Money Market Fund	23380W523	82	4102
-1.150.000.00	40,972.67	1	1,190,972.67					9	Totals for 07/22/2019		
40.625.00	40.625.00				01/21/2020	07/22/2019	Interest	FNDN 1.625% MAT	3135G0A78	82	5180
34767	347 67				11/22/2019	07/22/2019	Interest	HANMI 1.8% MAT	410493CN8	82	5161
-1 150 000 00			1 150 000 00			07/22/2019	Purchase	Money Market Fund	23380W523	82	4102
-347.67			347.57			07/22/2019	Purchase	Money Market Fund	23380W523	82	4102
7,100,000			247			07/22/2019	Purchase	Money Market Fund	23380W523	82	4102
4.700.000.00	39.375.00	9.000.000.00	13,739,375.00					9	Totals for 07/19/2019		
42 426	13 135 00				07/19/2019	07/19/2019	Interest	FMAC-C 0.875%	3137EAEB1	82	5083
13,125.00	13 125 00				07/19/2019	07/19/2019	Interest	FMAC-C 0.875%	3137EAEB1	82	5080
43 435	13 125 00			•	07/19/2019	07/19/2019	Interest	FMAC-C 0.875%	3137EAEB1	82	5056
3 000 000 00		3,000,000,00		Maturity	07/19/2019	07/19/2019	Redemption	FMAC-C 0.875%	3137EAEB1	82	5083
3 000 000 00		3.000.000.00		Maturity	07/19/2019	07/19/2019	Redemption	FMAC-C 0.875%	3137EAEB1	82	5080
3,000,000.00		3 000 000 00		Maturity	07/19/2019	07/19/2019	Redemption	FMAC-C 0.875%	3137EAEB1	82	5056
-9,000,000.00			4 700 000 00			07/19/2019	Purchase	Money Market Fund	23380W523	82	4102
-39,375.00			9 000 000 00			07/19/2019	Purchase	Money Market Fund	23380W523	82	4102
1,100,000						07/19/2019	Purchase	Money Market Fund	23380W523	82	4102
12 750 000 00		12.750.000.00	- 1					9	Totals for 07/18/2019		
Cash	Interest	Paydowns	Principal	RedemptionType	MaturityDate	TransactionDate	TransactionType	Inv Descrip	CUSIP	Fund	Investment #
T-40		DAINCING	Maw							1	

Portfolio SCVW
AC
TA (PRE_TA) 7.1.1
Report Ver. 7.3.6.1

Page 4

3,000,000.00		3,000,000.00		Maturity	08/02/2019	08/02/2019	Redemption	FNMA 0.875% MAT	3135G0N33	82	5081
-200,000.00			200,000.00			08/02/2019	Purchase	Money Market Fund	23380W523	82	4102
-3,000,000.00			3,000,000.00			08/02/2019	Purchase	Money Market Fund	23380W523	82	4102
-13,125.00			13,125.00			08/02/2019	Purchase	Money Market Fund	23380W523	82	4102
3,100,000.00	288,204.60	3,104,892.51	293,097.11					019	Totals for 08/01/2019		
56,569.25	56,569.25					08/01/2019	Interest	Money Market Fund	23380W523	82	4102
2,998.44	2,998.44				08/01/2023	08/01/2019	Interest	GAVILAN CALIF JT	368079HT9	82	5364
3,605.00	3,605.00				08/01/2022	08/01/2019	Interest	GAVILA 2.52% MAT	368079HS1	82	5363
14,019.44	14,019.44				08/01/2021	08/01/2019	Interest	GAVILA 2.45% MAT	368079HR3	82	5362
0.00	-4,892.51	4,892.51			08/01/2022	08/01/2019	Accr Int	MARIN CALIF	56781RGP6	82	5349
26,686.40	26,686.40				08/01/2022	08/01/2019	Interest	MARIN CALIF	56781RGP6	82	5349
6,798.08	6,798.08				08/01/2022	08/01/2019	Interest	MARIN CALIF	56781RJF5	82	5330
8,395.50	8,395.50				08/01/2023	08/01/2019	Interest	MARIN 2.895% MAT	56781RJG3	82	5329
30,300.00	30,300.00				08/01/2023	08/01/2019	Interest	WA GO 3.03% MAT	93974D5Q7	82	5279
46,100.00	46,100.00				08/01/2022	08/01/2019	Interest	ACNTY 4.% MAT	010878AN6	82	5198
26,300.00	26,300.00				08/01/2022	08/01/2019	Interest	SJSDEV 2.63% MAT	798170AE6	82	5190
39,450.00	39,450.00				08/01/2022	08/01/2019	Interest	SJSDEV 2.63% MAT	798170AE6	82	5189
31,875.00	31,875.00				08/01/2020	08/01/2019	Interest	SCC 2.125% MAT	801546PE6	82	5156
3,100,000.00		3,100,000.00				08/01/2019	Redemption	Money Market Fund	23380W523	82	4102
-30,300.00			30,300.00			08/01/2019	Purchase	Money Market Fund	23380W523	82	4102
-31,875.00 15			31,875.00			08/01/2019	Purchase	Money Market Fund	23380W523	82	4102
-65,750.00			65,750.00			08/01/2019	Purchase	Money Market Fund	23380W523	82	4102
-8,395.50			8,395.50			08/01/2019	Purchase	Money Market Fund	23380W523	82	4102
-6,798.08			6,798.08			08/01/2019	Purchase	Money Market Fund	23380W523	82	4102
-26,686.40			26,686.40			08/01/2019	Purchase	Money Market Fund	23380W523	82	4102
-2,998.44			2,998.44			08/01/2019	Purchase	Money Market Fund	23380W523	82	4102
-3,605.00			3,605.00			08/01/2019	Purchase	Money Market Fund	23380W523	82	4102
-14,019.44			14,019.44			08/01/2019	Purchase	Money Market Fund	23380W523	82	4102
-46,100.00			46,100.00			08/01/2019	Purchase	Money Market Fund	23380W523	82	4102
-56,569.25			56,569.25			08/01/2019	Purchase	Money Market Fund	23380W523	82	4102
-6,200,000.00			6,200,000.00					019	Totals for 07/31/2019		
-6,200,000.00			6,200,000.00			07/31/2019	Purchase	Money Market Fund	23380W523	82	4102
-2,200,000.00	101,678.70		2,301,678.70					019	Totals for 07/30/2019		
42,000.00	42,000.00	1			01/30/2023	07/30/2019	Interest	FEDERAL HOME	3134GSS63	82	5321
453.70	453.70				08/28/2020	07/30/2019	Interest	FIGBCA 2.3% MAT	320337BV9	82	5233
30,000.00	30,000.00				07/30/2021	07/30/2019	Interest	FHLMC 2.% MAT	3134GBV82	82	5153
29,225.00	29,225.00				04/30/2020	07/30/2019	Interest	FHLB 1.67% MAT	3130AAQV3	82	5087
-453.70			453.70			07/30/2019	Purchase	Money Market Fund	23380W523	82	4102
-2,200,000.00			2,200,000.00			07/30/2019	Purchase	Money Market Fund	23380W523	82	4102
Total Cash	Interest	Principal Paydowns	New Principal	RedemptionType	MaturityDate	TransactionDate	TransactionType	Inv Descrip	CUSIP	Fund	Investment #

Portfolio SCVW

AC TA (PRF_TA) 7.1.1 Report Ver. 7.3.6.1

Page 5

8,000,000.00											
20 000 000 00		9,800,000.00				08/19/2019	Redemption	Money Market Fund Redemption	23380W523	82	4102
-1,950,000.00	662.47		1,950,662.47						Totals for 08/16/2019		
662.47	662.47				07/18/2022	08/16/2019	Interest	1911 CT 3.23% IMAI	007 1010	Š	
-1,950,000.00			1,950,000.00			08/16/2019	Furciase		33745I DT6	æ 6	5080
-662.47			002.4/			00/10/2010		Money Market Eural	23380W/523	83	4102
			200			08/18/2019	Purchase	Money Market Fund	23380W523	8	4102
4.150.000.00	50,834.13	5,728,028.59	1,628,862.72	Na.					Totals for 08/15/2019		
0.00	-3,028.59	3,028.59			08/15/2022	08/15/2019	Accr Int	TENNESSEE	880591EN8	82	5344
41,934.38	41,934.38				08/15/2022	08/15/2019	Interest	TENNESSEE	880591EN8	8	5344
509.59	509.59				04/15/2020	08/15/2019	Interest	SUMMIT 2.5% MAI	866264UU3	8 8	5344
11,418.75	11,418.75				08/15/2019	08/15/2019	Interest	PEFCO 1.45% MAI	74203 IDQZ	8 8	5000
4,150,000.00		4,150,000.00				08/15/2019	Redemption	PETEO 1 (FO) TANK	740654000	3 8	5080 F
1,575,000.00		1,575,000.00		Matunty	R107/C1/90	00/15/2019	Podometion	Money Market Eural	233801/523	8	4102
-1,5/5,000.00			1,979,000.00		00/45/00/10	08/15/2010	Redemption	PEECO 1 45% MAT	742651DO2	82	5068
67.014,111-			1 575 000 00			08/15/2019	Purchase	Money Market Fund	23380W523	82	4102
44 440 75			11 418 75			08/15/2019	Purchase	Money Market Fund	23380W523	82	4102
41 934 38			41.934.38			08/15/2019	Purchase	Money Market Fund	23380W523	82	4102
-509.59			509.59			08/15/2019	Purchase	Money Market Fund	23380W523	82	4102
2,600,000.00	37,950.00	2,600,000.00	37,950.00						Totals for 08/14/2019		
37,950.00	37,950.00				02/14/2022	08/14/2019	Interest	FFCB 2.53% MAI	STASENANZ	02	2008
2,600,000.00		2,600,000.00				08/14/2019	Redemption	Money Market Fund	23380VV523	8 8	4702
-37,950.00			37,950.00			08/14/2019	Purchase	Money Market Fund	23380W523	8 8	4102
4,200,000.00		4,200,000.00							RINZICI ION IOI SIDIOI		
4,200,000.00		4,200,000.00	Î			08/13/2019	Redemption	Money Market Fund	Z3380VV5Z3	20	4102
-1,200,000.00			1,200,000.00						CONTRACTOR OF CONTRACTOR	3	100
-1,200,000.00			1,200,000.00				er.		Totals for 08/08/2019		
			1 200 000 00			08/08/2019	Purchase	Money Market Fund	23380W523	82	4102
2,800,000.00		2,800,000.00	î						Totals for 08/07/2019		
2,800,000.00		2,800,000.00				08/07/2019	Redemption	Money Market Fund	23380W523	82	4102
300,000.00	44,400.00	300,000.00	44,400.00						Totals for 08/06/2019		
44,400.00	44,400.00				02/06/2023	08/06/2019	Interest	FEDERAL HOME	3130AFTK3	82	3000
300,000.00		300,000.00				08/06/2019	Redemption	Money Market Fund	2338UV23	8 8	3553
-44,400.00			44,400.00			08/06/2019	Purchase	Money Market Fund	CZCAAOOCCZ	9 6	4102
-450,000.00			450,000.00						22360WE22	3	100
450,000.00			450,000.00			08/05/2019	Purchase	Money Market Fund	Zatala 6 - 200 - 2	20	102
-200,000.00	13,125.00	3,000,000.00	3,213,125.00						222001/522	3	1103
13,125.00	13,125.00				08/02/2019	08/02/2019	Interest	FNMA 0.875% MAT	3135G0N33	82	5081
Cash	TOP ISSUE	- wywwwww	a sumplement	od freeholders	The same of the sa		The same of the sa				

Part Califor Part Califor		468 83	2 250 70	468.82					9	Totals for 08/29/2019		
Imment# Fund CUISP	468.82	468.82				08/28/2020	08/29/2019	Interest		320337BV9	82	5233
Imment# Fund CUSP Imm Chescrip Imm Chescrip	3,350.79		3,350.79				08/29/2019	Redemption		23380W523	82	4102
Interest Fund CLUSP Intro Beachy Intro Beachy Interest CAUSP Intro Beachy Interest CAUSP Interest CAUSP	-468.82			468.82			08/29/2019	Purchase		23380W523	82	4102
Intendet Part Couls Couls Part Intendet Couls Part Par	5,246,649.21	97,500.00	5,250,000.00	100,850.79					9	Totals for 08/28/2019		
	37,500.00	37,500.00				02/28/2020	08/28/2019	Interest		3135G0T29	82	5182
	37,500.00	37,500.00				02/28/2020	08/28/2019	Interest		3135G0T29	82	5181
	22,500.00	22,500.00				02/28/2020	08/28/2019	Interest	FNMA 1.5% MAT	3135G0T29	82	5138
	5,250,000.00		5,250,000.00				08/28/2019	Redemption	Money Market Fund	23380W523	82	4102
	-97,500.00			97,500.00			08/28/2019	Purchase	Money Market Fund	23380W523	82	4102
	-3,350.79			3,350.79			08/28/2019	Purchase	Money Market Fund	23380W523	82	4102
Interest Fund CUSIP	1,000,000.00		1,000,000.00						9	Totals for 08/27/201:		
	1,000,000.00		1,000,000.00				08/27/2019	Redemption		23380W523	82	4102
Imment # Fund CUSIP Inv Descrip TransactionType TransactionType MaturityDate RedemptionType Principal Paydowins Interest 82 23380W523 Money Market Fund Purchase 092712019 05/152022 2,960,000.00 3,962,256.87 7,962,256.87 7,962,256.87 7,962,256.87 7,962,256.87 7,962,256.87 7,962,256.87 7,962,256.87 7,962,256.87 7,962,256.87 7,962,256.87 7,962,256.87 7,962,256.87 7,962,256.87	-1,750,000.00	34,339.30		1,784,339.30					9	Totals for 08/26/201:		
	27,000.00	27,000.00				05/26/2023	08/26/2019	Interest	FEDERAL HOME	3130AFW52	82	5342
Intment # Fund CUSIP Inv Descrip TransactionType TransactionDate MaturityDate RedemptionType Principal Paydiowins Intreest 82 23380W523 Money Market Fund 9820/2019 08/21/2019 2,050,000.00 2,000,000.00 2,000,000.00 2,000,000.00 2,000,000.00 2,000,000.00 2,000,000.00 2,000,000.00 2,000,000.00 2,000,000.00 3,428.67 2,000,000.00 3,428.67 2,000,000.00 2,000,000.00 2,000,000.00 2,000,000.00 2,000,000.00 3,428.67 2,000,000.00 3,428.67 2,000,000.00 2,000,000.00 3,428.67 2,000,000.00 3,428.67 2,000,000.00 3,528.67 2,000,000.00 3,528.67 <td< td=""><td>7,000.00</td><td>7,000.00</td><td></td><td></td><td></td><td>05/25/2021</td><td>08/26/2019</td><td>Interest</td><td>FEDERAL NATL</td><td>3136G3U94</td><td>82</td><td>5325</td></td<>	7,000.00	7,000.00				05/25/2021	08/26/2019	Interest	FEDERAL NATL	3136G3U94	82	5325
Idment# Fund CUSIP Inv Descrip TransactionType TransactionDate MaturityDate RedemptionType Principal Paydowns Interest 82 23380W233 Money Market Fund Purchase 08/20/2019 05/15/2022 2,550,000.00 2,250,000.00 2,050,000.00 2,050,000.00 2,050,000.00 2,050,000.00 2,050,000.00 2,050,000.00 2,050,000.00 3,426.67 3,426.67 3,426.67 3,426.67 3,426.67 3,426.67 3,426.67 3,426.67 3,426.67 270,000.00	339.30	339.30				11/25/2019	08/26/2019	Interest	PCB 1.7% MAT	69406PCQ0	82	5160
Intment # Fund CUSIP Inv Descrip TransactionType TransactionDate MaturityDate RedemptionType Principal Paydowns Interest 2.250,000.00 2.250	-1,750,000.00			1,750,000.00			08/26/2019	Purchase	Money Market Fund	23380W523	82	4102
Intment # Fund CUSIP Inv Descrip TransactionType TransactionDate MaturityDate RedemptionType Principal Paydowins Interest 82 23380W523 Money Market Fund Purchase 08/20/2019 2,050,000.00 2,050,000.00 2,250,000.00 2,250,000.00 2,250,000.00 2,250,000.00 2,250,000.00 2,250,000.00 2,250,000.00 2,250,000.00 2,250,000.00 2,250,000.00 2,250,000.00 2,250,000.00 2,250,000.00 2,250,000.00 2,250,000.00 2,250,000.00 2,250,000.00 3,426.67 3,426.67 3,426.67 2,250,000.00 2,250,000.00 2,250,000.00 2,250,000.00 2,250,000.00 2,250,000.00 2,250,000.00 2,250,000.00 2,250,000.00 2,250,000.00 2,250,000.00 2,250,000.00 2,250,000.00 2,250,000.00 3,426.67 2,250,000.00 3,426.67 2,250,000.00 3,426.67 2,250,000.00 3,226.67 2,250,000.00 3,226.67 2,250,000.00 3,226.67 2,250,000.00 3,226.67 2,250,000.00 3,226.67 2,250,000.00 3,226.67 2,250,000.00	-27,000.00			27,000.00			08/26/2019	Purchase	Money Market Fund	23380W523	82	4102
Idment# Fund CUSIP Inv Descrip TransactionType MaturityDate RedemptionType Principal Paydowns Interest 056 82 23380W523 Money Market Fund Purchase 08/20/2019 2,050,000.00 2,050,000.00 -2,050 82 91412GQDD UNIVERSITY CALIF Purchase 08/21/2019 05/15/2022 515,256.67 3426.67 3 82 23380W523 Money Market Fund Redemption 08/21/2019 05/15/2022 515,256.67 3426.67 270,000.00 270 82 23380W523 Money Market Fund Redemption 08/21/2019 05/15/2022 515,256.67 7765,266.67 270 82 23380W523 Money Market Fund Purchasse 08/21/2019 08/21/2019 515,266.67 7785,266.67 7785,266.67 270 82 23380W523 Money Market Fund Purchasse 08/22/2019 08/22/2019 359.26 200,000.00 359.26 200 82 23380W523 Money Market Fund Purchase <td>-7,000.00</td> <td></td> <td></td> <td>7,000.00</td> <td></td> <td></td> <td>08/26/2019</td> <td>Purchase</td> <td>Money Market Fund</td> <td>23380W523</td> <td>82</td> <td>4102</td>	-7,000.00			7,000.00			08/26/2019	Purchase	Money Market Fund	23380W523	82	4102
tment# Fund CUSIP Inv Descrip TransactionType TransactionDate MeturityDate RedemptionType Principal Paydowins -2,060 82 23380W523 Money Market Fund Purchase 08/20/2019 05/15/2022 515,256.67 2,060,000.00 -5/15/200.00 2,060,000.00 -5/15/20	-339.30			339.30			08/26/2019	Purchase	Money Market Fund	23380W523	82	4102
trment# Fund CUSIP Inv Descrip TransactionType TransactionDate MaturityDate RedemptionType Principal Paydowns Interest -2,056 82 23380W523 Money Market Fund Purchase 08/20/2019 05/15/2022 2,050,000.00 2,050,000.00 -2,065 82 91412GQD0 UNIVERSITY CALIF Purchase 08/21/2019 05/15/2022 515,256.67 3,428.67 3,428.67 2,050,000.00 2,050,000.00 2,050,000.00 -51t 82 91412GQD0 UNIVERSITY CALIF Purchase 08/21/2019 05/15/2022 515,256.67 3,428.67 3,428.67 3,428.67 3 82 23380W523 Money Market Fund Redemption 08/21/2019 515,256.67 785,256.67 785,256.67 785,256.67 785,256.67 270,000.00 271 82 23380W523 Money Market Fund Purchase 08/22/2019 11/22/2019 359,26 200,000.00 359,26 200 359,26 200 359,26 200 359,26 200 </td <td>-10,900,000.00</td> <td></td> <td></td> <td>10,922,500.00</td> <td></td> <td></td> <td></td> <td></td> <td>9</td> <td>Totals for 08/23/2013</td> <td></td> <td></td>	-10,900,000.00			10,922,500.00					9	Totals for 08/23/2013		
trment# Fund CUSIP Inv Descrip TransactionType TransactionType MaturityDate RedemptionType Principal Paydowns Interest -2,056 82 23380W5233 Money Market Fund Purchase 08/20/2019 05/15/2022 2,050,000.00 -2,050,000.00	22,500.00					02/23/2021	08/23/2019	Interest	APPLE INC, SR	037833BS8	82	5213
tmment # Fund CUSIP Inv Descrip TransactionType TransactionDate MaturityDate RedemptionType Principal Paydown Interest -2,056 82 23380W523 Money Market Fund Purchase 08/20/2019 2,050,000.00 2,050,000.00 -2,056 82 91412GQDD UNIVERSITY CALIF Purchase 08/21/2019 05/15/2022 515,256.67 3,428.67 3 82 91412GQDD UNIVERSITY CALIF Purchase 08/21/2019 05/15/2022 515,256.67 3,428.67 3 82 91432GQDD Money Market Fund Redemption 08/21/2019 05/15/2022 515,256.67 70,00.00 270,000.00 82 23380W523 Money Market Fund Redemption 08/21/2019 515,256.67 785,256.67 785,256.67 270,000.00 270 82 23380W523 Money Market Fund Purchase 08/22/2019 515,256.67 785,256.67 785,256.67 276,000.00 270 82 23380W523 Money Market Fund <t< td=""><td>-10,900,000.00</td><td></td><td></td><td>10,900,000.00</td><td></td><td></td><td>08/23/2019</td><td>Purchase</td><td>Money Market Fund</td><td>23380W523</td><td>82</td><td>4102</td></t<>	-10,900,000.00			10,900,000.00			08/23/2019	Purchase	Money Market Fund	23380W523	82	4102
tmment# Fund CUSIP Inv Descrip TransactionType TransactionType MaturityDate RedemptionType Principal Paydowns Interest -2,056 82 23380W523 Money Market Fund Purchase 08/20/2019 2,050,000.00 2,050,000.00 -2,050	-22,500.00			22,500.00			08/23/2019	Purchase	Money Market Fund	23380W523	82	4102
tment# Fund CUSIP Inv Descrip TransactionType TransactionDate MaturityDate RedemptionType Principal Paydowns Interest -2,050 82 23380W523 Money Market Fund Purchase 08/20/2019 2,050,000.00 2,050,000	200,000.00	359.26	200,000.00	359.26					9	Totals for 08/22/201		
tmment # Fund CUSIP Inv Descrip TransactionType TransactionDate MaturityDate RedemptionType Principal Paydowns Interest -2,050,000.00 2,050,000.00 -2,050,000.0	359.26	359.26				11/22/2019	08/22/2019	Interest	HANMI 1.8% MAT	410493CN8	82	5161
trment # Fund CUSIP Inv Descrip TransactionType TransactionDate MaturityDate RedemptionType Principal Paydowns Interest 82 23380W523 Money Market Fund Purchase 08/20/2019 2,050,000.00 3,428.67 3,428.67 3,428.67 3,428.67 3,428.67 3,428.67 3,428.67 3,428.67 3,428.67 270,000.00 270,00 270,00 270,00 270,00 270,00 270,00 270,00 270,00 270,00 270,00 270,00 270,00 270,00 <	200,000.00		200,000.00				08/22/2019	Redemption		23380W523	82	4102
trment # Fund CUSIP Inv Descrip TransactionType TransactionDate MaturityDate RedemptionType Principal Paydowns Interest -2,050,0 82 23380W523 Money Market Fund Purchase 08/20/2019 2,050,000.00 2,050,000.00 -2,050,0 -2,050,0 -2,050,000.00 <	-359.26			359.26			08/22/2019	Purchase	Money Market Fund	23380W523	82	4102
tment # Fund CUSIP Inv Descrip TransactionType TransactionDate MaturityDate RedemptionType Principal Paydowns Interest 82 23380W523 Money Market Fund Purchase 08/20/2019 2,050,000.00 2,	270,000.00		785,256.67	515,256.67					9	Totals for 08/21/201		
tment # Fund CUSIP Inv Descrip TransactionType TransactionDate MaturityDate RedemptionType Principal Paydowns Interest -2,050,000.00 2,050,000.00 -2,050,000.00	511,830.00		511,830.00				08/21/2019	Redemption	Money Market Fund	23380W523	82	4102
tment # Fund CUSIP Inv Descrip TransactionType TransactionDate MaturityDate RedemptionType Principal Paydowns Interest -2,050,000.00 2,050,000.00 -2,050,000.00 <th< td=""><td>270,000.00</td><td></td><td>270,000.00</td><td></td><td></td><td></td><td>08/21/2019</td><td>Redemption</td><td>Money Market Fund</td><td>23380W523</td><td>82</td><td>4102</td></th<>	270,000.00		270,000.00				08/21/2019	Redemption	Money Market Fund	23380W523	82	4102
tment # Fund CUSIP Inv Descrip TransactionType TransactionDate MaturityDate RedemptionType Principal Paydowns Interest -2,050,000.00 <t< td=""><td>3,426.67</td><td></td><td>3,426.67</td><td></td><td></td><td></td><td>08/21/2019</td><td>Redemption</td><td>Money Market Fund</td><td>23380W523</td><td>82</td><td>4102</td></t<>	3,426.67		3,426.67				08/21/2019	Redemption	Money Market Fund	23380W523	82	4102
tment # Fund CUSIP Inv Descrip TransactionType TransactionDate MaturityDate RedemptionType Principal Paydowns Interest 82 23380W523 Money Market Fund Purchase 08/20/2019 2,050,000.00 2,050,000.00 -2,050,000.00 Totals for 08/20/2019	-515,256.67			515,256.67		05/15/2022	08/21/2019	Purchase	UNIVERSITY CALIF	91412GQD0	82	5399
tment# Fund CUSIP Inv Descrip TransactionType TransactionDate MaturityDate RedemptionType Principal Paydowns Interest 82 23380W523 Money Market Fund Purchase 08/20/2019 2,050,000.00 2,050,000.00 -2,050,0	-2,050,000.00			2,050,000.00					9	Totals for 08/20/201		
Fund CUSIP Inv Descrip TransactionType TransactionDate MaturityDate RedemptionType Principal Paydowns Interest	-2,050,000.00		The second second	2,050,000.00			08/20/2019	Purchase		23380W523	82	4102
	Cash	Interest	Paydowns	Principal	RedemptionType	MaturityDate	TransactionDate	TransactionType	Inv Descrip	CUSIP	Fund	Investment #

Transaction Activity Report Sorted by Transaction Date - Transaction Date Santa Clara Valley Water Dist.

Page 7

-279,067.98						00/04/2010	Purchase	Money Market Fund	23380W523	82 23	4102
			279,067.98		05/15/2022	09/04/2019	Purchase	UNIVERSITY CALIF	91412GUZ6	8 83	5400
-1,150,000.00	342,770.99	2,887,508.33	4,380,279.32					-	lotals for 09/03/2019		
53,250.97	53,250.97					A102/20/80	illerest	INICIACY INICIACLI CITY	-4-1-5-22-0-1	i	i
0.00	-32,094.44	32,094.44			02/01/2023	00/03/2019	Internet	Money Market Fund	23380W523	83	4102
53,000.00	53,000.00				03/01/2023	09/09/2019	Accr Int	FEDERAL FARM CR	3133FCG112	88	5386
0.00	4,958.33	4,900.33			03/01/2023	09/03/2019	interest	FEDERAL FARM CR	3133ECGU2	82	5386
17,500.00	7,000.00	000			09/01/2023	09/03/2019	Accr Int	LA CNY 2.% MAT	54465AGP1	82	5368
17 500 00	17 500 00				09/01/2023	09/03/2019	Interest	LA CNY 2.% MAT	54465AGP1	82	5368
000	455 56	455 56			03/01/2023	09/03/2019	Accr Int	\$ NOSNHOL	478160BT0	82	5350
20,500.00	20.500.00				03/01/2023	09/03/2019	Interest	JOHNSON &	478160BT0	82	5350
38.250.00	38.250.00				03/01/2022	09/03/2019	Interest	FEDERAL FARM CR	3133EKBV7	82	5348
3,387.62	3,387.62				08/28/2020	09/03/2019	Interest	FRB 2.8% MAT	33616CBL3	82	52/2
33,750.00	33,750.00				03/03/2022	09/03/2019	Interest	JOHNSON &	478160CD4	82	5265
36,250.00	36,250.00				09/01/2022	09/03/2019	Interest	CY LA 2.9% MAT	544351MN6	8 8	524/
36,250.00	36,250.00				09/01/2022	09/03/2019	Interest	CY LA 2.9% MAT	544351MN6	82	5246
24.577.25	24,577.25				09/01/2019	09/03/2019	Interest	SJSHGR 100.%	798189PB6	82	5242
3.250.00	3.250.00				09/01/2022	09/03/2019	Interest	SAN JOSE	798189PE0	82	5221
5.750.00	5,750.00				09/01/2021	09/03/2019	Interest	SAN JOSE	798189PD2	82	5220
4.028.48	4.028.48				09/01/2020	09/03/2019	Interest	SAN JOSE	798189PC4	82	5219
13.285.00	13.285.00				09/01/2019	09/03/2019	Interest	SJSHGR 100.%	798189PB6	82	5218
37,250.00	37.250.00				03/02/2020	09/03/2019	Interest	FFCB 1.49% MAT	3133EGCN3	82	5176
1,850,000.00		1.850.000.00		Maturity	09/01/2019	09/03/2019	Redemption	SJSHGR 100.%	798189PB6	82	5242
1,000,000,00		1.000.000.00		Maturity	09/01/2019	09/03/2019	Redemption	SJSHGR 100.%	798189PB6	82	5218
-1 150 000 00			1.150.000.00			09/03/2019	Purchase	Money Market Fund	23380W523	82	4102
-3 387 62			3.387.62			09/03/2019	Purchase	Money Market Fund	23380W523	82	4102
-2 850 000 00			2.850.000.00			09/03/2019	Purchase	Money Market Fund	23380W523	82	4102
-33 750 00			33.750.00			09/03/2019	Purchase	Money Market Fund	23380W523	82	4102
-20 500 00			20 500 00			09/03/2019	Purchase	Money Market Fund	23380W523	82	4102
-3,750.00			3.250.00			09/03/2019	Purchase	Money Market Fund	23380W523	82	4102
-5 750 00			5.750.00			09/03/2019	Purchase	Money Market Fund	23380W523	82	4102
-4 028 48			4.028.48			09/03/2019	Purchase	Money Market Fund	23380W523	82	4102
-37 962 25			37 862 25			09/03/2019	Purchase	Money Market Fund	23380W523	82	4102
-17 500.00			17.500.00			09/03/2019	Purchase	Money Market Fund	23380W523	82	4102
-72 500.00			72.500.00			09/03/2019	Purchase	Money Market Fund	23380W523	82	4102
-37 250 00			37,250.00			09/03/2019	Purchase	Money Market Fund	23380W523	82	4102
-53 000 00			53,000,00			09/03/2019	Purchase	Money Market Fund	23380W523	82	4102
-38 250 00			38.250.00			09/03/2019	Purchase	Money Market Fund	23380W523	82	4102
-53 250 97			53,250,97			09/03/2019	Purchase	Money Market Fund	23380W523	82	4102
3,150,000.00		3,150,000.00						9	Totals for 08/30/2019		
3,150,000.00		3,150,000.00				08/30/2019	Redemption	Money Market Fund	23380W523	82	4102
Cash	Interest	r ayaverio	- Indiana								

Portfolio SCVW
AC
TA (PRF_TA) 7.1.1
Report Ver. 7.3.6.1

Page 8

TransactionType TransactionDate MaturityDate RedemptionType New Principal P	4102 82 23380W523		82
TransactionType TransactionDate MaturityDate RedemptionType New Principal P		Money Market Fund	
New Principal 9 22,857.50 9 11/01/2022 Call 22 2,857.50 25 2,678.28 25 2,678.28 26 2,678.28 276,389.70		Redemption	
New Principal RedemptionType Principal Paydowns Interest 22,857.50 3,000,000.00 2,678.28 276,389.70 276,389.70		09/04/2019	
New Principal Principal Principal Paydowns Interest			
Principal Interest Paydowns Interest 3,000,000.00 2,678.28 276,389.70			
Interest			
		276,389.70	
Total Cash -22,857.50 3,000,000.00 2,678.28 276,389.70			
	200000	276,389.70	200000

-3,000,000.00	ě		3,000,000.00			61.02/21./60	Purchase	Money Market Fund	2338044523	α×	4102
-26,250.00			26,250.00			09/12/2019	Purchase	Money Market Fund	23380W523	8 8	4102
-35,625.00			35,625.00			09/12/2019	Purchase	Money Market Fund	23380W523	82	4102
-26,250.00			26,250.00			09/12/2019	Purchase	Money Market Fund	23380W523	82	4102
-43,125.00			43,125.00			09/12/2019	Purchase	Money Market Fund	23380W523	82	4102
-90,625.00			90,625.00			09/12/2019	Purchase	Money Market Fund	23380W523	82	4102
5,200,000.00	198,213.89	5,203,673.61	201,887.50					9	Totals for 09/11/2019		
0.00	-3,673.61	3,673.61			09/11/2020	09/11/2019	Accr Int	FEDERAL HOME	313370US5	82	5360
28,750.00	28,750.00				09/11/2020	09/11/2019	Interest	FEDERAL HOME	313370US5	82	5360
56,250.00	56,250.00				03/11/2022	09/11/2019	Interest	FEDERAL HOME	313378CR0	82	5243
56,250.00	56,250.00				03/11/2022	09/11/2019	Interest	FEDERAL HOME	313378CR0	82	5241
60,637.50	60,637.50				03/11/2022	09/11/2019	Interest	FEDERAL HOME	3130A1B80	82	5237
5,200,000.00		5,200,000.00				09/11/2019	Redemption	Money Market Fund	23380W523	82	4102
-28,750.00			28,750.00			09/11/2019	Purchase	Money Market Fund	23380W523	82	4102
-60,637.50			60,637.50			09/11/2019	Purchase	Money Market Fund	23380W523	82	4102
-112,500.00			112,500.00			09/11/2019	Purchase	Money Market Fund	23380W523	82	4102
4,300,000.00	118,750.00	4,300,000.00	118,750.00					19	Totals for 09/10/2019		
118,750.00	118,750.00				03/10/2023	09/10/2019	Interest	FEDERAL HOME	3133XPKG8	82	5244
4,300,000.00		4,300,000.00				09/10/2019	Redemption	Money Market Fund	23380W523	82	4102
-118,750.00			118,750.00			09/10/2019	Purchase	Money Market Fund	23380W523	82	4102
150,000.00 61	33,750.00	150,000.00	33,750.00					19	Totals for 09/09/2019		
33,750.00	33,750.00				09/08/2023	09/09/2019	Interest	FEDERAL HOME	313383YJ4	82	5334
150,000.00		150,000.00				09/09/2019	Redemption	Money Market Fund	23380W523	82	4102
-33,750.00			33,750.00			09/09/2019	Purchase	Money Market Fund	23380W523	82	4102
1,950,000.00		1,950,000.00						19	Totals for 09/06/2019		
1,950,000.00		1,950,000.00				09/06/2019	Redemption	Money Market Fund	23380W523	82	4102
3,500,000.00	15,052.08	3,500,885.42	15,937.50					19	Totals for 09/05/2019		
0.00	-885.42	885.42			09/05/2023	09/05/2019	Accr Int	FEDERAL FARM CR	3133EKPG5	82	5380
15,937.50	15,937.50				09/05/2023	09/05/2019	Interest	FEDERAL FARM CR	3133EKPG5	82	5380
3,500,000.00		3,500,000.00				09/05/2019	Redemption	Money Market Fund	23380W523	82	4102
-15,937.50			15,937.50			09/05/2019	Purchase	Money Market Fund	23380W523	82	4102
1,850,000.00	22,857.50	5,129,067.98	3,301,925.48					19	Totals for 09/04/2019		
22,857.50	22,857.50				11/01/2022	09/04/2019	Interest	FFCB 2.23% MAT	3133EHM34	82	5154
1,850,000.00		1,850,000.00				09/04/2019	Redemption	Money Market Fund	23380W523	82	4102
276,389.70		276,389.70				09/04/2019	Redemption	Money Market Fund	23380W523	82	4102
2,678.28		2,678.28				09/04/2019	Redemption	Money Market Fund	23380W523	82	4102
3,000,000.00		3,000,000.00		Call	11/01/2022	09/04/2019	Redemption	FFCB 2.23% MAT	3133EHM34	82	5154
-22,857.50			22,857.50			09/04/2019	Purchase	Money Market Fund	23380W523	82	4102

Page 9

nvestment#	Fund	CUSIP	ny Descrip	TransactionType	TransactionDate	Maturity Date	DodomaticaTimo	New	Principal		Total
100							- veacuipacii ypc	icipai	: ayuowiia	inter eat	Casii
1102	82	23380W523	Money Market Fund	Purchase	09/12/2019			4.150.000.00			4.150.000.00
079	3	34350304	TABLE 4 750/ 1147								.,
5070	20	313360261	FNWA 1.75% IVIAI	Redemption	09/12/2019	09/12/2019	Maturity		3,000,000.00		3.000.000.00
5078	83	3135G0ZG1	ENMA 1 75% MAT	Interest	00/42/2010	00/40/00/40			•		
	; ;			IIIICICOL	09/12/2019	A107/71/60				26,250.00	26,250.00
5132	82	313382K69	FHLB 1.75% MAT	Interest	09/12/2019	03/12/2021	•			28 250 00	26 250 00
	8									100.00	10,100.00

450.000.00	108.050.00	5,450,000.00	5,108,050.00					19	Totals for 09/18/2019		
18,050.00	18,050.00				09/18/2023	09/18/2019	Interest	FEDERAL FARM CK Interest	3133EDZB/	20	J
75,000.00	/5,000.00				7207101100	00/10/2010	inkcicot		010000	3	F222
10,000.00	75,000.00				03/18/2022	00/18/2010	Interest	FEDERAL HOME	3134GSWW1	82	5266
4E 000 00	15 000 00				03/18/2020	09/18/2019	Interest	FHLB-C 3.% MAT	3133714H6	8 2 2	5171
450,000,00		450.000.00				09/18/2019	Redemption	Money Market Fund	23380W523	82	4102
5.000.000.00		5,000,000.00		Call	03/18/2022	09/18/2019	Redemption	FEDERAL HOME	3134GSWW1	82	5266
-15,000.00			15,000.00			09/18/2019	Purchase	Money Market Fund	23380W523	82	4102
-75,000.00			75,000.00			09/18/2019	Purchase	Money Market Fund	23380W523	82	4102
-18,050.00			18,050.00			09/18/2019	Purchase	Money Market Fund	23380W523	82	4102
-5,000,000.00			5,000,000.00			09/18/2019	Purchase	Money Market Fund	23380W523	82	4102
630,000.00		630,000.00		× ×				18	TOTAL TOT US/1//2019		
630,000.00		630,000:00				09/17/2019	Redemption	Money Market Fund	23380W523	82	4102
300,000.00	20,172.00	000,000.00	10, :: 1:00							8	100
300 000 00	26 172 06	300,000,00	26.172.06	2				19	Totals for 09/16/2019		
509.59	509.59				04/15/2020	09/16/2019	Interest	SUMMIT 2.5% MAT	866264DD3	82	5338
662.47	662.47				07/18/2022	09/16/2019	Interest	1STTCH 3.25% MAT	33715LBT6	82	5260
25.000.00	25,000.00				03/15/2023	09/16/2019	Interest	IFC 2.5% MAT	45950VLP9	82	5193
300,000.00		300,000.00				09/16/2019	Redemption	Money Market Fund	23380W523	82	4102
-25,000.00			25,000.00			09/16/2019	Purchase	Money Market Fund	23380W523	82	4102
-662.47			662.47			09/16/2019	Purchase	Money Market Fund	23380W523	82	4102
-509.59			509.59			09/16/2019	Purchase	Money Market Fund	23380W523	82	4102
	165,625.00	6,100,000.00	5,165,625.00					19	Totals for 09/13/2019		
81,250.00	81,250.00				09/13/2023	09/13/2019	Interest	FEDERAL HOME	3134GSVB8	82	5264
28,125.00	28,125.00				03/13/2020	09/13/2019	Interest	FHLB-C 1.875%	313378J77	8 83	5147
28,125.00	28,125.00				03/13/2020	09/13/2019	Interest	FHLB-C 1.875%	313378J77	82	5144
28,125.00	28,125.00	•			03/13/2020	09/13/2019	Interest	FHLB-C 1.875%	313378J77	82	5123
1.100.000.00		1,100,000.00				09/13/2019	Redemption	Money Market Fund	23380W523	82	4102
5.000.000.00		5,000,000.00		Call	09/13/2023	09/13/2019	Redemption	FEDERAL HOME	3134GSVB8	82	5264
-84.375.00			84,375.00			09/13/2019	Purchase	Money Market Fund	23380W523	82	4102
-81.250.00			81,250.00			09/13/2019	Purchase	Money Market Fund	23380W523	82	4102
-5.000.000.00			5,000,000.00			09/13/2019	Purchase	Money Market Fund	23380W523	82	4102
4,150,000.00	221,875.00	3,000,000.00	7,371,875.00					19	Totals for 09/12/2019		
43,125.00	43,125.00				09/12/2023	09/12/2019	Interest	FNMAD 2.875%	3135G0U43	82	5341
90.625.00	90,625.00				03/12/2021	09/12/2019	Interest	FEDERAL HOME	3133732Y7	82	5211
35,625,00	35,625.00				03/12/2021	09/12/2019	Interest	FEDERAL HOME	3130A0XD7	82	5210
26,250.00	26,250.00				03/12/2021	09/12/2019	Interest	FHLB 1.75% MAT	313382K69	82	5132
26,250.00	26,250.00				09/12/2019	09/12/2019	Interest	FNMA 1.75% MAT	3135G0ZG1	82	5078
3,000,000.00		3,000,000.00		Maturity	09/12/2019	09/12/2019	Redemption	FNMA 1.75% MAT	3135G0ZG1	82	5078
4,150,000.00			4,150,000.00			09/12/2019	Purchase	Money Market Fund	23380W523	82	4102
Total Cash	Interest	Principal Paydowns	New Principal	RedemptionType	MaturityDate	TransactionDate	TransactionType	Inv Descrip	CUSIP	Fund	Investment #

Page 10

-3,000,000.00			3,000,000.00			09/27/2019	Purchase	Money Market Fund	23380W523	82	4102
-23,250.00			23,250.00			09/27/2019	Purchase	Money Market Fund	23380W523	82	4102
-70,000.00			70,000.00			09/27/2019	Purchase	Money Market Fund	23380W523	82	4102
-45,000.00			45,000.00			09/27/2019	Purchase	Money Market Fund	23380W523	82	4102
-3,000,000.00			3,000,000.00			09/27/2019	Purchase	Money Market Fund	23380W523	82	4102
-3,061,851.95			3,061,851.95		05/15/2022	09/27/2019	Purchase	UNITED STATES	9128286U9	82	5405
-3,063,464.68			3,063,464.68		05/15/2022	09/27/2019	Purchase	UNITED STATES	9128286U9	82	5404
-3,020,953.33			3,020,953.33		03/11/2022	09/27/2019	Purchase	FEDERAL FARM CR	3133ECHP2	82	5406
-1,045,940.00	6 (a)		1,045,940.00		02/03/2023	09/27/2019	Purchase	FEDERAL FARM CR	3133EJWA3	82	5403
0.00	37,800.00	2,000,000.00	2,037,800.00					19	Totals for 09/26/2019		
37,800.00	37,800.00				03/26/2021	09/26/2019	Interest	FEDERAL FARM CR	3133EKEN2	82	5355
2,000,000.00		2,000,000.00				09/26/2019	Redemption	Money Market Fund	23380W523	82	4102
-37,800.00			37,800.00			09/26/2019	Purchase	Money Market Fund	23380W523	82	4102
-2,000,000.00			2,000,000.00		08/01/2024	09/26/2019	Purchase	OHLONE 1.814%	677765GV5	82	5401
200,000.00	41,250.00	3,200,000.00	3,041,250.00					19	Totals for 09/25/2019		
41,250.00	41,250.00				03/25/2022	09/25/2019	Interest	FEDERAL HOME	3130AFYK7	82	5347
200,000.00		200,000.00				09/25/2019	Redemption	Money Market Fund	23380W523	82	4102
3,000,000.00		3,000,000.00		Call	03/25/2022	09/25/2019	Redemption	FEDERAL HOME	3130AFYK7	82	5347
-41,250.00			41,250.00			09/25/2019	Purchase	Money Market Fund	23380W523	82	4102
-3,000,000.00			3,000,000.00			09/25/2019	Purchase	Money Market Fund	23380W523	82	4102
-800,000.00	339.30		800,339.30					19	Totals for 09/24/2019		
339.30	339.30	ı		ı	11/25/2019	09/24/2019	Interest	PCB 1.7% MAT	69406PCQ0	82	5160
-800,000.00			800,000.00			09/24/2019	Purchase	Money Market Fund	23380W523	82	4102
-339.30			339.30			09/24/2019	Purchase	Money Market Fund	23380W523	82	4102
0.00	359.26		359.26					19	Totals for 09/23/2019		
359.26	359.26	ı			11/22/2019	09/23/2019	Interest	HANMI 1.8% MAT	410493CN8	82	5161
-359.26			359.26			09/23/2019	Purchase	Money Market Fund	23380W523	82	4102
-1,800,000.00	18,400.00		1,818,400.00					19	Totals for 09/20/2019		
18,400.00	18,400.00				09/20/2021	09/20/2019	Interest	FFCB 1.84% MAT	3133EHZH9	82	5143
-1,800,000.00			1,800,000.00			09/20/2019	Purchase	Money Market Fund	23380W523	82	4102
-18,400.00			18,400.00			09/20/2019	Purchase	Money Market Fund	23380W523	82	4102
350,000.00	39,585.00	3,351,365.00	3,040,950.00					19	Totals for 09/19/2019		
0.00	-1,365.00	1,365.00		ı.	09/19/2022	09/19/2019	Accr Int	FEDERAL FARM CR	3133EKDR4	82	5354
40,950.00	40,950.00				09/19/2022	09/19/2019	Interest	FEDERAL FARM CR	3133EKDR4	82	5354
350,000.00		350,000.00				09/19/2019	Redemption	Money Market Fund	23380W523	82	4102
3,000,000.00		3,000,000.00		Call	09/19/2022	09/19/2019	Redemption	FEDERAL FARM CR	3133EKDR4	82	5354
-40,950.00			40,950.00			09/19/2019	Purchase	Money Market Fund	23380W523	82	4102
-3,000,000.00			3,000,000.00			09/19/2019	Purchase	Money Market Fund	23380W523	82	4102
Total Cash	Interest	Principal Paydowns	New Principal	RedemptionType	MaturityDate	TransactionDate	TransactionType	Inv Descrip	CUSIP	Fund	Investment #

Portfolio SCVW

AC
TA (PRF_TA) 7.1.1
Report Ver. 7.3.6.1

Page 11

Z

-53,219,708.71	3,072,534.70		247,286,412.69 190,994,169.28						Grand Total		
468.82	468.82	1						19	lotals for 10/02/2019		
468.82	468.82				08/28/2020	10/02/2019	Interest	FIGBCA 2.3% MAT	320337BV9	82	5233
-1,450,000.00	191,937.50	ı	1,641,937.50					-	lotals for 09/30/2019	3	7000
45,000.00	45,000.00			Ĩ	09/28/2022	09/30/2019	Interest	HEDERAL HOME	313UAEVVM8	8	07120
59,375.00	59,375.00				03/30/2020	09/30/2019	Interest	FEDERAL HOME	3130ADUJ9	8 8	5214
31.250.00	31,250.00				03/31/2021	09/30/2019	Interest	UNITED STATES	912828Q37	82	5206
7.562.50	7.562.50				03/30/2020	09/30/2019	Interest	FNMAD 2.044228%	3135G0P72	82	5174
22 500 00	22,500,00				03/30/2020	09/30/2019	Interest	FHLB-C 1.8% MAT	3130A5P86	82	5169
26 250 00	26 250 00				03/30/2020	09/30/2019	Interest	IFC 1.75% MAT	45950KCL2	82	5111
-1.450 000 00			1:450.000.00			09/30/2019	Purchase	Money Market Fund	23380W523	82	4102
-7.562.50			7,562.50			09/30/2019	Purchase	Money Market Fund	23380W523	82	4102
-59 375 00			59.375.00			09/30/2019	Purchase	Money Market Fund	23380W523	82	4102
-22 500 00			22.500.00			09/30/2019	Purchase	Money Market Fund	23380W523	82	4102
45 000 00			45,000.00			09/30/2019	Purchase	Money Market Fund	23380W523	83	4102
			26,250.00			09/30/2019	Purchase	Money Market Fund	23380W523	82	4102
-31 250 m 64			31,250.00			09/30/2019	Purchase	Money Market Fund	23380W523	82	4102
	176,093.75	16,193,741.21	16,369,834.96					19	Totals for 09/27/2019		
0.00	-1,531.25	1,531.25			03/27/2024	09/27/2019	Accr Int	FEDERAL HOME	3134GTAY9	82	5358
39.375.00	39.375.00				03/27/2024	09/27/2019	Interest	FEDERAL HOME	3134GTAY9	8 83	5358
70,000.00	70,000,00				03/27/2024	09/27/2019	Interest	FEDERAL HOME	3134GS6X8	82	5351
45 000 00	45.000.00				09/27/2023	09/27/2019	Interest	IBRD 3.% MAT	459058GL1	82	5290
23 250 00	23 250 00				09/27/2019	09/27/2019	Interest	FFCB 1.55% MAT	3133EG2D6	82	5084
32 206 55		23 386 55				09/27/2019	Redemption	Money Market Fund	23380W523	82	4102
3 040 078 43		3.040.078.13				09/27/2019	Redemption	Money Market Fund	23380W523	82	4102
3 018 420 00		3 018 420 00				09/27/2019	Redemption	Money Market Fund	23380W523	82	4102
3 039 465 40		3 038 465 40				09/27/2019	Redemption	Money Market Fund	23380W523	82	4102
4 044 590 00		1 041 590 00				09/27/2019	Redemption	Money Market Fund	23380W523	82	4102
3 F33 33		2 533 33				09/27/2019	Redemption	Money Market Fund	23380W523	82	4102
4 350 00		4.350.00				09/27/2019	Redemption	Money Market Fund	23380W523	82	4102
23 386 55		23 386 55				09/27/2019	Redemption	Money Market Fund	23380W523	82	4102
1 500 00		1,500.00			03/27/2024	09/27/2019	Cap G/L	FEDERAL HOME	3134GTAY9	82	5358
2 998 500 00		2 998 500 00		Call	03/27/2024	09/27/2019	Redemption	FEDERAL HOME	3134GTAY9	82	5358
3 000 000 00		3 000 000 00		Maturity	09/27/2019	09/27/2019	Redemption	FFCB 1.55% MAT	3133EG2D6	82	5084
-39 375 00			39.375.00			09/27/2019	Purchase	Money Market Fund	23380W523	82	4102
Total Cash	Interest	Principal Paydowns	New Principal	RedemptionType	MaturityDate	TransactionDate	TransactionType	Inv Descrip	CUSIP	Fund	Investment #

Portfolio SCVW

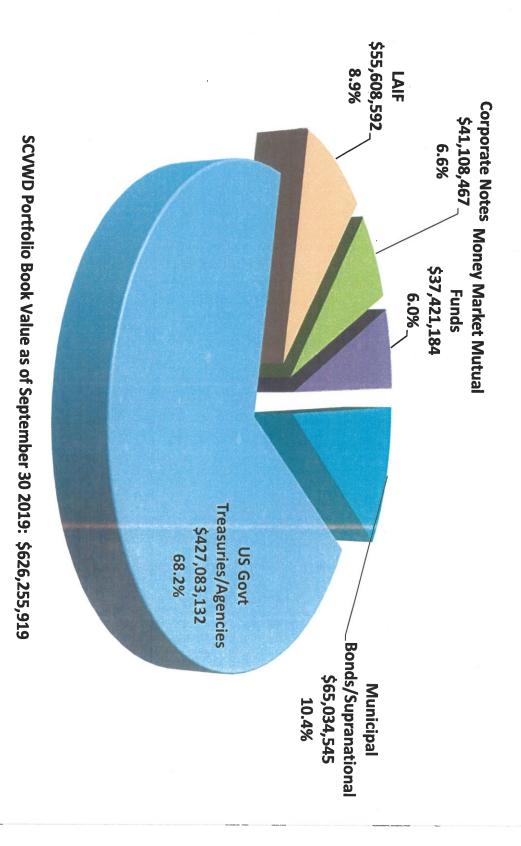


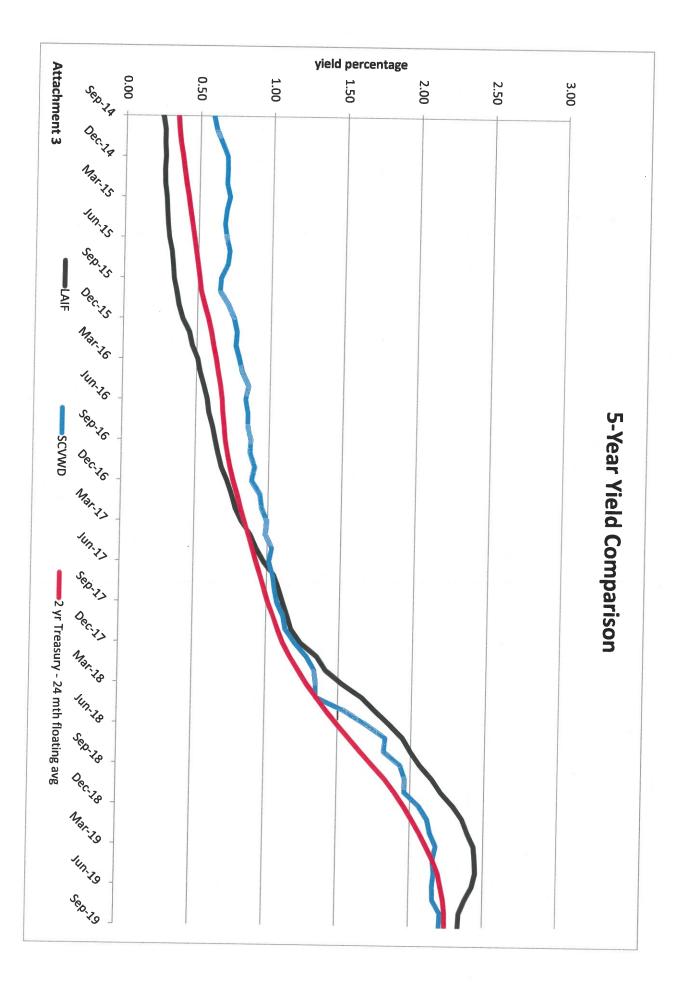
Santa Clara Valley Water Dist. Purchases Report Sorted by Fund - Fund July 1, 2019 - September 30, 2019

SANTA CLARA VALLEY WATER 5750 Almaden Expressway San Jose, San Jose, Ca 951 (408)265-2607

26,480,806.18		- K - 31 -		59,761.38	26,404,133.23	26,245,000.00	Total Purchases			
26,480,806.180				59,761.38	26,404,133.23	26,245,000.00	Subtotal			
3,061,691.84	1.625	05/15/2022	2.125	23,386.55	3,038,465.40	3,000,000.00 09/27/2019 11/15 - 05/15	TRC T-BILL	82	5405	9128286U9
3,063,297.86	1.604	05/15/2022	2.125	23,386.55	3,040,078.13	3,000,000.00 09/27/2019 11/15 - 05/15	TRC T-BILL	82	5404	9128286U9
3,020,869.98	1.644	03/11/2022	1.900	2,533.33	3,018,420.00	3,000,000.00 09/27/2019 03/11 - 09/11	FAC FFCB	82	5406	3133ECHP2
1,045,802.06	1.616	02/03/2023	2.900	4,350.00	1,041,590.00	1,000,000.00 09/27/2019 02/03 - 08/03	FAC FFCB	82	5403	3133EJWA3
2,000,000.00	1.814	08/01/2024	1.814		2,000,000.00	2,000,000.00 09/26/2019 02/01 - 08/01	MUN OHLONE	82	5401	677765GV5
278,751.27	1.700	05/15/2022	3.338	2,678.28	276,389.70	265,000.00 09/04/2019 11/15 - 05/15	MUN UC	83	5400	91412GUZ6
514,775.78	1.680	05/15/2022	2.570	3,426.67	511,830.00	500,000.00 08/21/2019 11/15 - 05/15	MUN UC	82	5399	91412GQD0
5,015,581.80	2.500		2.500		5,000,000.00	5,000,000.00 08/16/2019 08/30 - Monthly	PA3 MERI	82	5398	SYS5398
241,120.69	2.610		2.610		240,000.00	240,000.00 07/26/2019 07/31 - Monthly	PA3 PROVI	82	5397	SYS5397
241,334.90	2.500		2.500		240,000.00	240,000.00 07/11/2019 07/31 - Monthly		82	5395	SYS5395
5,000,000.00	2.050	10/01/2022	2.050		5,000,000.00	5,000,000.00 07/02/2019 10/01 - 04/01	MUN SB CNY	82	5393	796815ZG6
2,997,580.00	1.780	07/01/2022	1.750		2,997,360.00	3,000,000.00 07/01/2019 01/01 - 07/01	FAC FFCB	82	5392	3133EKTG1
0.00	0.005		0.005		0.00	0.00 07/01/2019 07/01 - Monthly	PA3 DEPOSI	82	4912	SYS4912
									ment Fund	Treasury Management Fund
Ending Book Value	YTM	Maturity Date	Rate at Purchas	Accrued Rate at at Purchase Purchas	Principal Purchase	Original Purchase Par Value Date Payment	Type Issuer	Fund	investment #	CUSIP

SCVWD Investment Portfolio Composition







Portfolio Management **Portfolio Summary** June 30, 2019 FY 2019 Data

SANTA CLARA VALLEY WATER 5750 Almaden Expressway San Jose, San Jose, Ca 951 (408)285-2607

Investments	Value	Value	Value	Portfolio	365 Equiv.	Term	Matur
Treasury Securities - Coupon	14,000,000.00	13,987,229.00	13,863,416.56	2.11	2.297	1.094	75
Treasury Discounts - Amortizing	10,000,000.00	9,987,380.00	9,987,747.22	1.52	2.064	29	
Federal Agency Issues - Coupon	442,399,000.00	445,285,141.81	443,030,088.91	67.37	2.201	1.247	30
Negotiable CD's - Interest Bearing	1,910,000.00	1.919.845.46	1 910 000 00	200	2 428	706	20
LAIF	7 2 2 2 2 2 2 2 2 2 2 2 2 2 2 2 2 2 2 2	7					5
	00,000,017.02	20,300,317.02	00,356,317.02	8.42	2.550	sob	
Medium Jerm Notes	19,578,000.00	19,718,366.12	19,367,074.09	2.95	2.549	1,366	92
Money Market Account	37,924,880.51	37,924,860.51	37,924,860.51	5,77	0.060	_	
TimeCD_Deposit Account	16,037,341.84	16,037,341.84	16,037,341.84	2.44	2.484		
Supranational	15,000,000,00	15,136,626.00	14,944,910.73	2.27	2,439	1,297	
Municipal Bonds	45,149,051.43	45,880,922.17	45,149,832.08	6.87	2.597	1,306	97
Investments	657,363,570.80	661,252,028.93	667,670,688.96	100.00%	2.167	1,026	678

Current market pricing is updated at the end of each month from data provided by Interactive Data, a securities pricing service.

Total Earnings
Current Year

June 30 Month Ending

Fiscal Year To Date

Fiscal Year Ending 12,798,391.68

590,875,131.95 12,798,391.68

2.17%

614,667,402.84 1,182,110.73

2.34%

Effective Rate of Return Average Daily Balance

Treasury/Debt Officer Charlene Sun

Darin Taylor, Chief Financial Officer

Reporting period 06/01/2019-06/30/2019

Run Date: 09/18/2019 - 13:13

PM (PRF_PM1)-7.3.0 Report Ver. 7.3.6.1 Portfolio FY19

Portfolio Management Portfolio Details - Investments June 30, 2019 FY 2019 Data

Page 1

	3133EJVV/0 5327			3133EJ2H1 5291	-	w		3133EJAD1 5185						•		3133EHZH9 5143	3133EHJA2 5142	3133ECPD0 5141	3133EHPD9 5118	3133EHGS6 5101	3133EHJA2 5095	3133EGW92 5089	3133EG5D3 5086	3133EG2D6 5084	Federal Agency Issues - Coupon	Ch. Addisona and commercements A. Mar. Ya. State Sta	912796VM8 5389	Treasury Discounts -Amortizing	Andrews Control of the Control of th	912828VB3 5384	9128284P2 5277	Ĭ	ş L	Treasury Securities - Coupon	CUSIP Invest
	Federal Farm Credit Bank	Coupon	Subtotal and Average	US Treasury Bill	rtizing	Subtotal and Average	US Treasury Bill	US Treasury Bill	US Treasury Bill	US Treasury Bill	pon	investment# issuer																							
	*	*	*	*	*	*	<i>x</i>	*	*	*	*	*	7	*	*	*	*	*	7	*	*	*	*	*		2,330,084.49			12,162,065.26						Balance
	01/25/2019	01/23/2019	12/11/2018	12/10/2018	07/03/2018	07/03/2018	06/29/2018	01/23/2018	01/23/2018	12/29/2017	12/29/2017	12/29/2017	12/26/2017	12/26/2017	11/01/2017	09/20/2017	09/14/2017	09/14/2017	06/29/2017	05/10/2017	05/08/2017	01/27/2017	01/27/2017	01/24/2017			06/24/2019			06/18/2019	09/21/2018	05/10/2018	10/24/2017		Date
	3,000,000.00	3,000,000.00	3,000,000.00	5,000,000.00	5,000,000.00	4,582,000.00	4,500,000.00	5,000,000.00	5,000,000.00	4,000,000.00	5,000,000.00	3,000,000.00	3,000,000.00	3,000,000.00	3,000,000.00	2,000,000.00	1,850,000.00	2,085,000.00	3,000,000.00	3,000,000.00	3,000,000.00	3,000,000.00	3,000,000.00	3,000,000.00		10,000,000.00	10,000,000.00		14,000,000.00	3,000,000.00	3,000,000.00	5,000,000.00	3,000,000.00		Par Value
	3,060,900.00	3,121,461.00	3,014,337.00	5,023,295.00	5,090,885.00	4,543,172.13	4,621,369.50	5,020,950.00	5,020,950.00	3,977,352.00	4,983,680.00	2,983,014.00	2,996,223.00	2,983,014.00	3,000,045.00	2,000,002.00	1,843,238.25	2,073,939.08	2,994,582.00	3,000,039.00	2,989,035.00	2,991,198.00	3,016,944.00	2,996,907.00		9,987,380.00	9,987,380.00		13,987,229.00	3,001,641.00	3,046,290.00	4,953,125.00	2,986,173.00		Market Value
	3,015,858.44	3,035,399.90	3,000,000.00	5,000,000.00	5,002,659.18	4,480,899.10	4,506,353.69	4,999,746.67	4,998,667.47	3,977,133.58	4,983,348.53	2,982,484.12	2,984,827.33	2,983,772.05	3,000,000.00	2,000,000.00	1,850,920.98	2,083,971.65	3,000,000.00	2,994,887.39	3,000,051.17	2,999,879.08	3,000,000.00	3,000,814.45		9,987,747.22	9,987,747.22		13,863,416.56	2,996,913.51	2,986,737.33	4,883,468.35	2,996,297.37		Book Value
	2.875	3,000	3.400	3.110	2.730	1.550	2.800	2.150	2.150	1.370	1.490	1.370	1.830	1.370	2.230	1.840	1.550	1.420	1.670	2.030	1.550	1.500	2.030	1.550			2.005	i		1.750	2.625	1.250	1.500		Rate
	2.586	2.672	3.400	3.110	2.702	2.780	2.748	2.154	2.169	2.036	2.000	2.050	2.030	2.000	2.230	1.840	1.490	1.478	1.670	2.094	1.548	1.509	2.030	1.434		2.064	2.064	A Comment of the Comm	2.297	1.821	2.871	2.642	1.638		365
	852			1,096	1,084	1,049	1,398	1,065	1,065	872	794	872	876	875	1,826	1,461	967	972			1,096	1,056	1,826	976		29	28		1,094	1,427	967	1,056	950		Term Maturity
Portfolio FY19																812 09/20/2021								88 09/27/2019	Company Market - Party and a contract of	22	22 07/23/2019	COS CIMAL II amendamente amendamente esta	751	1,414 05/15/2023			335 05/31/2020		Maturity Date

AC PM (PRF_PMZ) 7.3.0

Portfolio Management Portfolio Details - Investments June 30, 2019 FY 2019 Data

Page 2

1,257 12/09/2022	1,404	2.585	3,000	3,040,384.72	3,119,091.00	3,000,000.00	02/04/2019	¥ ;	Federal Home Loan Bank	5336	3130AFE78
	1,000	2007	3.00	2,000,940.02	2,127,040.00	2,000,000.00	02/06/2019	¥ 3	Federal Home Loan Bank	5335	3130AFTK3
	1 - T	2 100	2 275	0,000,020.10	2 127 040 00	2,000,000,00	02/01/2019	¥ ;	Federal Home Loan Bank	5334	313383YJ4
	1,740	2,024	2 000	2 D20 C1, 1 10.01	3 110 001 00	3 000 000 00	01/28/2019	₹ }	Federal Home Loan Bank	5332	3130AFE78
	1 740	3 0 0 0	2 500	3 047 746 04	3015 200	3 000 000 00	01/24/2019	,	Federal Home Loan Bank	5323	3130AFAP2
	1416	2 699	3 000	3 029 185 23	3.119.091.00	3.000.000.00	01/23/2019	≠	Federal Home Loan Bank	5319	3130AFE78
	1,461	3.000	3.000	3,000,000.00	3,031,992.00	3,000,000.00	09/28/2018	*	Federal Home Loan Bank	5275	3130AEVM8
	1,723	2.848	4.750	5,326,187.76	5,524,085.00	5,000,000.00	06/21/2018	*	Federal Home Loan Bank	5244	3133XPKG8
	1,359	2.780	2.250	4,932,603.10	5,061,625.00	5,000,000.00	06/21/2018	*	Federal Home Loan Bank	5243	313378CR0
	1,359	2.789	2.250	4,931,412.31	5,061,625.00	5,000,000.00	06/21/2018	×	Federal Home Loan Bank	5241	313378CR0
984 03/11/2022	1,361	2.804	2.625	4,598,895.34	4,717,939.38	4,620,000.00	06/19/2018	*	Federal Home Loan Bank	5237	3130A1B80
1,438 06/08/2023	1,826	3.100	3.100	5,000,000.00	5,043,665.00	5,000,000.00	06/08/2018	×	Federal Home Loan Bank	5223	3130AEF54
332 05/28/2020	735	2.590	2.625	5,001,526.60	5,026,530.00	5,000,000.00	05/24/2018	*	Federal Home Loan Bank	5215	3130AECJ7
620 03/12/2021	1,030	2.765	3.625	5,069,647.98	5,145,275.00	5,000,000.00	05/17/2018	*	Federal Home Loan Bank	5211	3133732Y7
620 03/12/2021	1,030	2.778	2.375	2,980,351.68	3,022,992.00	3,000,000.00	05/17/2018	*	Federal Home Loan Bank	5210	3130A0XD7
	1,008	1.410	1.750	3,009,427.24	2,992,440.00	3,000,000.00	09/08/2017	×	Federal Home Loan Bank	5139	313383HU8
620 03/12/2021	1,297	1.598	1.750	3,007,495.38	2,994,057.00	3,000,000.00	08/23/2017	*	Federal Home Loan Bank	5132	313382K69
711 06/11/2021	1,388	1.657	1.875	3,012,280.70	3,000,795.00	3,000,000.00	08/23/2017	*	Federal Home Loan Bank	5131	313379RB7
	1,186	1.670	1.670	3,500,000.00	3,488,646.00	3,500,000.00	01/30/2017	关	Federal Home Loan Bank	5087	3130AAQV3
1,456 06/26/2023	1,461	1.814	1.770	2,994,947.60	2,990,631.00	3,000,000.00	06/26/2019	nk	Federal Farm Credit Bank	5387	3133EKSN7
	1,350	1.791	2.120	5,090,220.06	5,040,765.00	5,000,000.00	06/20/2019	롰	Federal Farm Credit Bank	5386	3133ECGU2
	1,425	1.814	2.125	4,658,665.01	4,633,462.00	4,596,000.00	06/20/2019	3k	Federal Farm Credit Bank	5385	3133ECPM0
	1,604	1.899	2.300	3,057,651.99	3,053,064.00	3,000,000.00	06/18/2019	*	Federal Farm Credit Bank	5383	3133EKKU9
	1,597	1.910	2.200	3,044,616.67	3,031,989,00	3,000,000,00	06/18/2019	*	Federal Farm Credit Bank	5382	3133EHN25
	1,654	1.887	3.500	3,206,350.93	3,207,660.00	3,000,000.00	06/10/2019	×	Federal Farm Credit Bank	5381	3133EDBU5
	1,548	1.903	2.125	3,027,513.62	3,023,490.00	3,000,000.00	06/10/2019	랐	Federal Farm Credit Bank	5380	3133EKPG5
	1,279	1.906	1.875	4,994,843.94	5,008,555.00	5,000,000.00	06/12/2019	*	Federal Farm Credit Bank	5377	3133EKQP4
	714	2.022	2.250	5,025,836.93	5,035,555.00	5,000,000.00	06/03/2019	ᆽ	Federal Farm Credit Bank	5376	3133EKLQ7
	1,452	2.140	2.300	1,816,698,64	1,831,567.80	1,805,000.00	05/24/2019	ᆽ	Federal Farm Credit Bank	5375	3133EKLA2
	1,461	2.203	2.300	3,010,729,44	3,044,157.00	3,000,000.00	05/15/2019	关	Federal Farm Credit Bank	5372	3133EKLA2
	731	2.520	2.520	3,000,000.00	3,008,916.00	3,000,000.00	03/26/2019	*	Federal Farm Credit Bank	5355	3133EKEN2
	1,274	2.729	2.730	3,001,365.00	3,003,243.00	3,000,000.00	03/25/2019	*	Federal Farm Credit Bank	5354	3133EKDR4
	1,096	2.522	2.550	3,002,144.37	3,057,660.00	3,000,000.00	03/01/2019	*	Federal Farm Credit Bank	5348	3133EKBV7
	1,096	2.554	2.530	2,998,218.78	3,055,278.00	3,000,000.00	02/14/2019	*	Federal Farm Credit Bank	5339	3133EKAK2
1,540 09/18/2023	1,690	2.560	3.610	1,041,454.05	1,067,537.00	1,000,000.00	02/01/2019	*	Federal Farm Credit Bank	5333	3133ED2B7
										Federal Agency Issues - Coupon	Federal Agency
Days to Maturity Maturity Date	Term	365	Stated Rate	Book Value	Market Value	Par Value	Purchase	Average Balance	issuer	investment #	CUSIP
		1					1	B. C.			

Portfolio FY19 AC

PM (PRF_PM2) 7.3.0

Portfolio Details - Investments Portfolio Management FY 2019 Data June 30, 2019

Page 3

Stated Rate 386 Term Maturity Date

Market Value

Book Value

Federal Agency Issues - Coupon

investment #

3134GTAY9	3134GS6X8	3134G9VX2	3134GSS63	313463348	313405140	SASAGSCEO!	3134GSVB8	3134GSMU6	3134GB4R0	3134GBV82	3134G9YJ0	3134G9XU6	3130A7TX3	3130ADUJ8	3130AD4X7	3130ACN83	3133714H6	3130A5P86	3130ACKG8	313378J77	313378J77	313378J77	3130ABPV2	3130ABEC6	3130ABEC6	3130A9V32	3130A8H48	3130AAHE1	3133834G3	3130A3VC5	3133/0US5	3130AFYK7	ZCAAJMOCIC	3130AFAF2
5358	5351	5337	5321	5313	5283	5266	5264	521/	5162	5153	5041	>5027	5296	5214	5183	5179	5171	5169	5148	5147	5144	5123	5122	5103	5102	5062	5024	5390	5378	5374	5360	5347	5342	5340
Federal Home Loan Mortgage Cor	Federal Home Loan Mortgage Cor	Federal Home Loan Mortgage Cor	Federal Home Loan Montgage Cor	Federal Home Loan Mortgage Cor	Federal Home Loan Mortgage Cor	Federal Home Loan Montgage Cor	Federal Home Loan Montgage Cor	Federal Home Loan Mortgage Cor	Federal Home Loan Bank-CN	Federal Home Loan Bank	rederal Home Loan Bank	Federal Home Loan Bank																						
04/04/2019	03/27/2019	02/04/2019	01/30/2019	12/27/2018	11/27/2018	09/18/2018	09/13/2018	08/15/2018	12/15/2017	10/30/2017	06/30/2016	06/30/2016	12/14/2018	05/24/2018	01/19/2018	12/29/2017	12/26/2017	12/26/2017	10/24/2017	10/03/2017	09/13/2017	07/14/2017	07/14/2017	05/26/2017	05/26/2017	11/15/2018	07/01/2016	06/24/2019	06/06/2019	05/24/2019	04/04/2019	03/25/2019	02/26/2019	02/07/2019
3,000,000.00	5,000,000.00	3,000,000.00	3,000,000.00	3,000,000.00	5,000,000.00	5,000,000.00	5,000,000.00	5,000,000.00	3,000,000.00	3,000,000.00	1,615,000.00	3,000,000.00	3,000,000.00	5,000,000.00	5,000,000.00	5,000,000.00	1,000,000.00	2,500,000.00	3,000,000.00	3,000,000.00	3,000,000.00	3,000,000.00	2,000,000.00	3,000,000.00	2,000,000.00	5,000,000.00	5,000,000.00	5,000,000.00	3,000,000.00	3,000,000.00	2,000,000.00	3,000,000.00	2,000,000.00	3,000,000.00
3,003,447.00	5,023,655.00	2,993,841.00	3,012,837.00	3,015,969.00	5,022,590.00	5,011,040.00	5,008,230.00	5,042,510.00	3,001,203.00	2,996,277.00	1,613,748.99	2,999,226,00	2,987,622,00	5,014,520.00	5,006,895.00	4,985,450.00	1,006,232.00	2,494,100.00	3,000,528.00	2,995,335.00	2,995,335.00	2,995,335.00	1,995,894.00	2,989,185.00	1,992,790.00	5,021,285.00	4,957,510.00	5,128,845.00	3,036,117.00	3,049,737.00	2,022,072.00	3,003,318.00	2,008,214.00	3,015,234.00
3,000,104,03	5,000,000.00	2,969,916.38	3,000,000.00	3,006,660.95	5,000,000.00	5,000,000.00	5,000,000.00	5,000,000.00	3,000,000.00	3,000,000.00	1,615,000.00	3,000,000.00	2.923.845.23	4,994,691,51	4,987,449,14	4.987,159.38	1,007,076,22	2,496,700.20	3,000,000.00	3,005,678,59	3,009,023.70	3,007,678.25	1,998,823,47	3,000,000,00	2.000.000.00	5,000,000.00	5,000,000.00	5,137,925.35	3,020,665.65	3,013,865.75	2,014,745.49	3,000,000.00	2,000,000.00	3,020,597.48
2.625	2.800	1.500	2800	3.100	3,000	3.000	3.250	3.000	2.250	2.000	1.750	3.000	1.940	2.375	2.000	1.700	3.000	1.800	2.200	1.875	1.875	1.875	1.690	1.600	1.600	2.000	1.150	2.500	2.125	2.250	2.875	2.750	2,700	3.500
2.646	2.800	1.557	2.800	2.834	3.000	3.000	3.250	3.000	2.250	2.000	1.525	1.571	2.890	2.520	2.180	2 002	1.981	1.981	2.200	1.598	1.436	1.500	1.751	1.600	1.600	1.715	1.150	1.875	1.842	2.140	2.400	2.750	2.701	3.327
1819	1.827	877	1,461	1,278	912	1,277	1,826	1,461	1,826	1,369	1,826	1,278	1.230	676	1.057	80 8	<u>ထ</u>	825	1.826	892	912	973	1.081	1.096	1.096	1.826	1.461	1,628	1,464	1,659	526	1,096	1,550	1,726
	-		_	_	686 05/27/2021	991 03/18/2022	1,535 09/13/2023	1,080 06/15/2022	1,263 12/15/2022																						-		1,425 05/26/2023	1,582 10/30/2023

AC PM (PRF_PM2) 7.3.0 Portfolio FY19

FY 2019 Data Portfolio Management Portfolio Details - Investments June 30, 2019

Page 4

09/12/2023	1,141	1,673	2.546	1.875	3,038,791.49 4,385,018.81	3,124,479.00 4,475,983.49	4,473,000.00	02/28/2019	Tennesse Valley Authority	5344	880591EN8
05/25/2021		851	2.603	1.400	977,965.43	991,720.00	1,000,000.00	01/25/2019	ENMA Discount Notes	5325	3136G3U94
03/30/2020	273	822	2.044	1.375	1,094,647.53	1,094,007.20	1,100,000.00	12/29/2017	FNMA Discount Notes	5174	3135G0P72
12/30/2019	182	1,278	1.125	1.125	5,000,000.00	4,975,595.00	5,000,000.00	06/30/2016	FNMA Discount Notes	5026	3136G3TU9
11/25/2019		1,279	1.350	1.350	3,000,000.00	2,988,042.00	3,000,000.00	05/25/2016	FNMA Discount Notes	5018	3136G3MK8
11/30/2020		1,827	1.871	1.500	2,985,043.03	2,985,285.00	3,000,000.00	11/30/2015	FNMA Discount Notes	4963	3135G0F73
04/05/2022	1,009	1,016	1.806	1.875	5,029,771.34	5,008,960.00	5,000,000.00	06/24/2019	Fed Natl Mortgage Assoc	5391	3135G0T45
05/07/2021	676	833	2.603	1.600	2,134,073.00	2,162,473.99	2,173,000.00	01/25/2019	Fed Natl Mortgage Assoc	5326	3136G02F7
06/22/2021	_	911	2.656	2.750	3,005,344.38	3,054,171.00	3,000,000.00	12/24/2018	Fed Natl Mortgage Assoc	5312	3135G0U35
04/05/2022	1,009	1,204	2.733	1.875	2,932,421.40	3,005,376.00	3,000,000.00	12/18/2018	Fed Natl Mortgage Assoc	5299	3135G0T45
04/13/2021	652	935	2.900	2.500	4,985,828.47	5,058,325.00	5,000,000.00	09/21/2018	Fed Natl Mortgage Assoc	5276	3135G0U27
05/27/2022	1,061	1,424	2.883	2.200	4,906,686.97	5,002,360.00	5,000,000.00	07/03/2018	Fed Natl Mortgage Assoc	5253	3136G4NM1
02/28/2020	242	770	2.064	1.500	4,981,904.94	4,980,785.00	5,000,000.00	01/19/2018	Fed Nati Mortgage Assoc	5182	3135G0T29
02/28/2020	242	771	2,048	1.500	4,982,412.11	4,980,785.00	5,000,000.00	01/18/2018	Fed Natl Mortgage Assoc	5181	3135G0T29
02/28/2020	242	903	1.385	1.500	3,002,220.88	2,988,471.00	3,000,000.00	09/08/2017	Fed Nati Mortgage Assoc	5138	3135G0T29
11/26/2019	148	1,033	1.460	1.750	3,003,415.11	2,995,617.00	3,000,000.00	01/27/2017	Fed Natl Mortgage Assoc	5088	3135G0ZY2
10/24/2019		1,004	1.515	1.000	2,995,265.97	2,988,927.00	3,000,000.00	01/23/2017	Fed Natl Mortgage Assoc	5082	3135G0R39
08/02/2019	32	921	1.436	0.875	2,998,580.96	2,996,364.00	3,000,000.00	01/23/2017	Fed Natl Mortgage Assoc	5081	3135G0N33
09/12/2019	73	962	1.400	1.750	3,002,024.51	2,996,910.00	3,000,000.00	01/23/2017	Fed Natl Mortgage Assoc	5078	3135G0ZG1
10/24/2019	115	1,004	1.517	1.000	2,995,245.11	2,988,927.00	3,000,000.00	01/23/2017	Fed Nati Mortgage Assoc	5077	3135G0R39
11/26/2019	148	1,615	1.660	1.750	3,001,042.80	2,995,617.00	3,000,000.00	06/25/2015	Fed Natl Wortgage Assoc	4873	3135G0ZY2
11/26/2019	148	1,615	1.640	1.750	3,001,274.10	2,995,617.00	3,000,000.00	06/25/2015	Fed Natl Mortgage Assoc	4872	3135G0ZY2
01/21/2020	204	733	2.059	1.625	4,988,243.43	4,987,070.00	5,000,000.00	01/18/2018	FNMA Discount Note	5180	3135G0A78
05/01/2020	305	961	1.430	1.375	2,998,651.90	2,982,870.00	3,000,000.00	09/13/2017	Fed Home Loan Mort Corp-CN	5145	3137EADR7
04/20/2020		1,025	1.523	1.375	2,996,514.83	2,984,766.00	3,000,000.00	06/30/2017	Fed Home Loan Mort Corp-CN	5120	3137EAEF2
04/20/2020		1,026	1.543	1.375	4,993,415.95	4,974,610.00	5,000,000.00	06/30/2017	Fed Home Loan Mort Corp-CN	5119	3137EAEF2
07/19/2019		907	1.361	0.875	2,999,285.22	2,997,573.00	3,000,000.00	01/23/2017	Fed Home Loan Mort Corp-CN	5083	3137EAEB1
07/19/2019		907	1.360	0.875	2,999,287.03	2,997,573.00	3,000,000.00	01/23/2017	Fed Home Loan Mort Corp-CN	5080	3137EAEB1
07/19/2019		1,031	0.981	0.875	2,999,843.52	2,997,573.00	3,000,000.00	09/21/2016	Fed Home Loan Mort Corp-CN	5056	3137EAEB1
06/26/2024	1,822	1,825	2.250	2.250	5,000,000.00	4,996,270.00	5,000,000.00	06/28/2019	Federal Home Loan Mortgage Cor	5394	3134GTYL1
11/28/2022		1,280	2,400	2.400	5,000,000.00	5,015,855.00	5,000,000.00	05/28/2019	Federal Home Loan Mortgage Cor	6373	3134GTPH0
10/17/2022		1,279	2.625	2,625	2,000,000.00	2,003,410.00	2,000,000.00	04/17/2019	Federal Home Loan Mortgage Cor	5361	3134GTCP6
04/08/2024	1,743	1,827	2.625	2.625	3,000,000.00	3,004,146.00	3,000,000.00	04/08/2019	Federal Home Loan Mortgage Cor	5359	3134GTFZ1
			7							Federal Agency Issues - Coupon	Federal Agency
Maturity Date	Days to Term Maturity	Term	365	Stated Rate	Book Value	Market Value	Par Value	Purchase Date	Average Issuer Balance	investment #	CUSIP

Portfolio FY19 AC

PM (PRF_PM2) 7.3.0

Portfolio Details - Investments June 30, 2019 Portfolio Management FY 2019 Data

Page 5

Stated Rate 365 Days to Maturity
Term Maturity Date

Par Value

Market Value

Book Value

CUSIP

issuer

	Sut	Subtotal and Average	428,106,621.43		442,399,000.00	445,285,141.81	443,030,088.91		2.201	1,247	813
Negotiable CD's - Interest Bearing	- Interest Bearin	6	107/107/						At 300 delight, all have a result		
33715LBT6	5260	First Tech Fed Credit Union	nion	07/16/2018	240,000.00	246,880.80	240,000.00	3.250	3.253	1,463	1,113 07/18/2022
320337BV9	5233	First General Bank		06/06/2018	240,000.00	240,332.40	240,000.00	2.300	2.300	814	424 08/28/2020
33616CBL3	5272	First Republic Bank		08/31/2018	240,000.00	241,717.44	240,000.00	2.800	2.800	728	424 08/28/2020
410493CN8	5161	Hanmi Bank		11/22/2017	235,000.00	234,675.00	235,000.00	1.800	1.800	730	144 11/22/2019
583614BL5	5315	Mechanics Bank		01/16/2019	240,000.00	240,013.68	240,000.00	2.400	2.400	181	15 07/16/2019
624786CU1	5250	MUFG Union Bank NA		07/03/2018	240,000.00	241,144.56	240,000.00	2.650	2.650	734	371 07/06/2020
69406PCQ0	5160	Pacific City Bank		11/24/2017	235,000.00	234,576.06	235,000.00	1.700	1.700	731	147 11/25/2019
866264DD3	5338	Summit State Bank		02/15/2019	240,000.00	240,605.52	240,000.00	2.500	2.495	425	289 04/15/2020
	Sul	Subtotal and Average	2,006,000.00		1,910,000.00	1,919,945.46	1,910,000.00		2.428	726	367
LAIF											
SYS88-0237LAIF	88-0237LAIF	Local Agency Investment Fund	nt Fund		55,355,317.02	55,355,317.02	55,355,317.02	2.550	2.550		_
	Sul	Subtotal and Average	38,021,983.69		55,365,317.02	55,355,317.02	55,355,317.02		2.550	-	-
Medium Term Notes	otes										
037833DE7	5202	Apple Inc		05/03/2018	3,000,000.00	3,025,884.00	2,922,686.49	2.400	2.819	1,716	1,292 01/13/2023
037833BS8	5213	Apple inc		05/18/2018	2,000,000.00	2,007,144.00	1,980,342.03	2.250	2.875	1,012	603 02/23/2021
478160CD4	5265	Johnson & Johnson		08/30/2018	3,000,000.00	3,020,364.00	2,951,602.95	2.250	2.889	1,281	976 03/03/2022
478160BT0	5350	Johnson & Johnson		03/05/2019	2,000,000.00	1,995,122.00	1,955,744.70	2.050	2.697	1,457	1,339 03/01/2023
594918AH7	5075	Microsoft Corp		01/09/2017	3,000,000.00	3,037,131.00	3,038,226.53	3.000	1.938	1,361	458 10/01/2020
594918BH6	5203	Microsoft Corp		05/03/2018	2,000,000.00	2,044,440.00	1,975,767.09	2.650	3.041	1,645	1,221 11/03/2022
742651DQ2	5068	Private Export Funding Corp	Corp	12/30/2016	1,575,000.00	1,573,527.38	1,574,642.87	1.450	1.640	958	45 08/15/2019
742651DR0	5367	Private Export Funding Corp	Corp	04/08/2019	3,003,000.00	3,014,753.74	2,968,061.43	2.050	2.412	1,317	1,233 11/15/2022
	Sul	Subtotal and Average	19,364,895.05		19,578,000.00	19,718,366.12	19,367,074.09		2.549	1,366	930
Money Market Account	ccount	and the second s				epi-constraint of the second					
23380W523	4102	Daily Income US Gov MIMF	MME		37,924,860.51	37,924,860.51	37,924,860.51	0.050	0.050	_	_
	Sul	Subtotal and Average	38,301,821,69		37,924,860.51	37,924,860.51	37,924,860.51		0.050	1	-
TimeCD_Deposit Account	Account										
SYS5317	5317	Alliance Credit Union		01/18/2019	242,678.29	242,678.29	242,678.29	2.470	2.470		
SYS5311	5311	Bank of San Francisco		10/24/2018	242,737.76	242,737.76	242,737.76	2.250	2.250		_
SYS5309	5309	Community Bank of the Bay	Bay	10/17/2018	244,352.92	244,352.92	244,352.92	2.704	2.704	_	1

Portfolio FY19

AC PM (PRF_PM2) 7.3.0

Run Date: 09/18/2019 - 13:13

Portfolio Details - Investments June 30, 2019 Portfolio Management FY 2019 Data

Page 6

0.00 0.00 0.00 0.00 0.006 1 1 244,694,58 244,694,58 244,694,58 274,694,58 274,694,58 274,694,58 274,694,58 274,694,58 2776 2,776 1 1 10,046,148.56 10,046,148.56 27,60 2,500 1 1 14,945,341.44 16,057,341.44 17,046,148.56 2,786 1,076 688 04/19/2021 3,000,000.00 2,026,028.00 1,944,357,92 1,376 2,805 1,004 487 1/108/2022 3,000,000.00 1,944,20.00 3,004,894.01 1,750 1,526 1,036 05/24/2021 3,000,000.00 2,991,698.00 3,004,894.01 1,750 1,526 1,036 05/24/2021 3,000,000.00 2,991,698.00 3,004,894.01 1,750 1,526 1,036 1,737 03/90/2022 2,990,000.00 2,991,698.00 3,004,894.01 1,750 1,526 1,036 1,737 03/90/2022 2,990,000.00 2,991,698.00 3,004,894.01 1,750 1,526 1,036 1,737 03/90/2022 2,990,000.00 2,991,698.00 2,000,000.00 2,500 1,626 1,353 03/15/2023 15,000,000.00 2,991,698.00 1,944,391,73 1,793 1,793 1,795 1,7	03/04/2019 11/09/2017 06/27/2019 02/26/2019 12/10/2018 12/10/2018 12/28/2017	City of Pasadena City of Pasadena City of Pasadena Gavilan Joint Community CLG-A1 Gavilan Joint Community CLG-A1 Gavilan Joint Community CLG-A1 LA County Redev Agency Marin CCD GO-B1 Marin CCD GO-B1 Marin CCD GO-B1 Cnty Santa Clara SC County Financing Auth San Francisco City & County CA SF Bay Area Rapid Transit Dist San Fran CY&Cnty CA PUC WTR	5285 5286 5362 5363 5364 5368 5329 5330 5156 5349 5156 5349 5349 5349	13066YTZ2 544351MN6 544351MN6 702274CN9 702274CM1 388079HR3 388079HT9 54485AGP1 58781RJG3 56781RJF5 56781RJF6 801546PE6 80157NR4 797669XU7 79765R3U1
0.00 0.00 0.005 0.005 0.005 1 1 10.046,148.56 244,684.58 2776 2.776 2.776 1 1 110.046,148.56 10.046,148.56 2.500 2.500 1 1 1 1 110.046,148.56 2.500 2.500 1 1 1 1 1 110.046,148.56 2.500 2.500 1 1 1 1 1 1 110.046,148.56 2.500 2.500 1 1 1 1 1 1 1 1 1 1 1 1 1 1 1 1 1 1	03/04/2019 11/08/2017 06/27/2019 02/26/2019 12/10/2018 12/28/2017	City of Pasadena City of Pasadena City of Pasadena City of Pasadena Gavilan Joint Community CLG-A1 Gavilan Joint Community CLG-A1 Gavilan Joint Community CLG-A1 LA County Redev Agency Marin CCD GO-B1 Marin CCD GO-B1 Cnty Santa Clara SC County Financing Auth San Francisco City & County CA SF Bay Area Rapid Transit Dist San Fran CY&Cnty CA PUC WTR	5285 5286 5382 5383 5384 5388 5329 5330 5349 5156 5388 5349 5156 5388	130667172 130667172 544351MN6 544351MN6 544351MN6 702274CM1 388079HR3 388079HR3 388079HF9 54485AGP1 56781RJG3 56781RJG3 56781RJG3 56781RJF5 56781RJF5 56781RJF5 56781RJF5 56781RJF5 56781RJF5 66781RJF5 56781RJF5 56781RJF5 56781RJF5 56781RJF5 56781RJF5 56781RJF5 56781RJF5 56781RJF5 56781RJF5 56781RJF5 56781RJF5 56781RJF5 797669XU7 797669XU7
0.00 0.00 0.00 0.005 0.005 1 1 244,884.58 244,884.58 244,884.58 2.776 2.776 1 1 10,046,148.56 10,046,148.56 2.500 2.500 1 1 1 110,046,148.56 2.00 2.500 1 1 1 1 110,046,148.56 2.00 2.500 1 1 1 1 110,046,148.56 2.00 2.500 2.500 1 1 1 2,026,028.00 1,944,949.39 2.625 2.785 1,056 683 3,144,420.00 2,981,939.44 2.125 2.330 1,014 497 1,981,848.00 1,948,357.92 1.376 2.805 1,039 273 2,991,889.00 2,500,000.00 2.900 2.895 1,526 1,539 1,512,5255.00 1,4944,910.73 2.250 2.530 1,126 1,353 15,155,5255.00 1,923,6573.78 4.000 2.832 1,2	03/04/2019 11/09/2017 06/27/2019 02/28/2019 12/10/2018	City of Pasadena City of Pasadena City of Pasadena City of Pasadena Gavilan Joint Community CLG-A1 Gavilan Joint Community CLG-A1 Gavilan Joint Community CLG-A1 LA County Redev Agency Marin CCD GO-B1 Marin CCD GO-B1 Marin CCD GO-B1 Cnty Santa Clara SC County Financing Auth San Francisco City & County CA SF Bay Area Rapid Transit Dist	5285 5286 5382 5363 5384 5388 5319 5156 5388 5349 5349	13066YTZ2 544351MN6 544351MN6 502274CN9 502274CM1 588079HR3 588079HT9 54485AGP1 56781RJG3 56781RJG3 56781RJG3 56781RJG3 56781RJG3 56781RJG3 56781RJG3 56781RJG3 56781RJG3
0.00 0.00 0.00 0.005 0.005 1 1 244,684.58 244,684.58 2776 2776 2776 1 1 10,046,148.56 10,046,148.56 2500 2500 1 1 1 110,046,148.56 10,046,148.56 2500 2500 1 1 1 146,037,344.84 116,037,344.84 22,600 2500 1 1 1 2,026,028.00 1,994,491.39 2,625 2785 1,070 658 3,007,440.00 2,891,939.94 2,125 2,330 1,014 497 1,984,940.00 2,991,939.94 2,125 2,330 1,014 497 1,984,940.00 3,004,894.01 1,750 1,526 1,539 273 2,991,990.00 3,004,894.01 1,750 1,526 1,539 273 2,004,290.00 3,004,894.01 1,750 1,526 1,339 273 2,004,290.00 3,004,894.01 1,750 2,832 1,586	03/04/2019 11/09/2017 06/27/2019 02/26/2019	City of Pasadena City of Pasadena City of Pasadena City of Pasadena Gavilan Joint Community CLG-A1 Gavilan Joint Community CLG-A1 Gavilan Joint Community CLG-A1 LA County Redev Agency Marin CCD GO-B1 Marin CCD GO-B1 Marin CCD GO-B1 Cnty Santa Clara SC County Financing Auth San Francisco City & County CA	5285 5286 5362 5363 5364 5368 5329 5330 5156 5388 5343	13066YTZ2 544351MN6 544351MN6 702274CN9 702274CM1 368079HR3 368079HT9 368079HT9 36465AGP1 56781RJG3 56781RJG3 56781RJG3 56781RJG3 56781RJG3 56781RJG3
0.00 244,884.58 244,884.58 2.776 2.776 1 1 10,046,148.56 10,046,148.56 2.776 2.776 1 1 1 10,046,148.56 10,046,148.56 2.776 2.776 1 1 1 16,037,344.84 16,037,344.84 2.891 2.992 2.200 1 1 1 2,026,028.00 1,994,491.39 2.625 2.785 1,070 658 3,007,440.00 2,891,939.94 2.125 2.330 1,014 497 1,881,648.00 1,948,387.92 1.376 2.885 1,759 1,549 2,991,699.00 2,991,699.00 2,991,699.00 2,991,699.00 2,991,699.00 2,994,894.01 1,750 1.526 1,039 273 2,004,290.00 2,999,499.07 2,999,499.07 2,999,499.07 2,999,499.07 2,999,499.07 2,999,499.07 1,952,395.73 4,000 2,832 1,586 1,127 2,834,991.73 1,713 1,576 670 2,999 1,512 1,586 1,277 2,035 2	03/04/2019 11/09/2017 06/27/2019	City of Pasadena City of Pasadena City of Pasadena City of Pasadena Gavilan Joint Community CLG-A1 Gavilan Joint Community CLG-A1 Gavilan Joint Community CLG-A1 LA County Redev Agency Marin CCD GO-B1 Marin CCD GO-B1 Cnty Santa Clara SC County Financing Auth	5285 5286 5382 5363 5384 5388 5310 5315 5315 5316	13066YTZ2 544351MN6 544351MN6 542274CN9 702274CM1 588079HR3 588079HT9 54465AGP1 56781RJG3 56781RJG3 56781RJF5 56781RJF5 56781RJF5 56781RJF6 56781RJF6
0.00 0.00 0.00 0.005 0.005 1 1 244,684.58 244,684.58 244,684.58 2.776 2.776 1 1 10,046,148.56 10,046,148.56 2.500 2.500 1 1 1 110,046,148.56 2.500 2.500 1 1 1 1 110,046,148.56 2.500 2.500 2.500 1 1 1 110,046,148.56 2.500 2.500 2.500 2.500 1<	03/04/2019 11/09/2017	City of Pasadena City of Pasadena City of Pasadena City of Pasadena Gavilan Joint Community CLG-A1 Gavilan Joint Community CLG-A1 Gavilan Joint Community CLG-A1 LA County Redev Agency Marin CCD GO-B1 Marin CCD GO-B1 Cnty Santa Clara	5285 5286 5382 5363 5364 5388 5329 5330 5349	13066YTZ2 13066YTZ2 144351MN6 144351MN6 102274CN9 102274CN1 102274CN1 1088079HR3 168079HT9 1688079H
0.00 0.00 0.005 0.005 1 1 244,684.58 244,684.58 2.776 2.776 1 1 10,046,148.56 10,046,148.56 2.500 2.500 1 1 1 11,046,148.56 10,046,148.56 2.500 2.500 1 1 1 14,037,341.84 16,037,341.84 2.500 2.500 1 1 1 14,037,341.84 16,037,341.84 2.500 2.500 1 1 1 14,037,341.84 16,037,341.84 2.500 2.500 1 1 1 14,037,341.84 16,037,341.84 2.500 2.500 1,070 658 2,026,028.00 1,948,357.92 1.376 2.805 1,070 658 3,144,420.00 3,005,227.7 3,000 2.955 1,759 1,549 2,991,898.00 2,005,227.7 3,000 2.955 1,759 1,549 2,991,898.00 3,048,840.1 1.750 1,556 1,038 273 2,004,290.00 2,000,000 2.500 2.855 1,596 1,127 2,824,217.27 2,834,910.73 2,439 1,297 825 145,145,525.00 1,4,944,910.73 2,439 1,297 825 2,526,450.00 2,832,673.78 4,000 2,832 1,596 1,127 2,824,217.27 2,834,051.43 1,713 1,676 670 2,001,700.00 1,952,262.78 2,000 2,894 1,357 1,035 2,556,450.00 2,500,000.00 2,900 2,894 1,357 1,035 2,556,450.00 2,500,000.00 2,900 2,899 1,512 1,158 2,556,450.00 2,500,000.00 3,338 3,338 1,456 1,249 2,1047,980.70 1,055,000.00 3,235 3,235 1,596 1,249 2,1047,980.70 1,055,000.00 3,235 3,235 1,496 1,249 2,1047,980.70 2,000,000.00 2,450 2,449 1,127 4,082,200.00 4,000,000 2,250 2,519 1,201 1,127 4,082,200.00 4,000,000 2,250 2,519 1,201 1,127 4,082,200.00 4,000,000 2,250 2,489 1,512 1,158 6,221,700.00 6,000,000 2,280 2,895 1,536 1,492 513,910.00 500,000.00 2,895 2,895 1,836 1,492 513,910.00 500,000.00 2,895 2,895 1,836 1,492 513,910.00 500,000.00 2,895 2,895 1,836 1,492 2,122,556.80 2,082,785.05 2,566 2,800 1,248 1,127	03/04/2019	City of Pasadena City of Pasadena City of Pasadena City of Pasadena Gavilan Joint Community CLG-A1 Gavilan Joint Community CLG-A1 Gavilan Joint Community CLG-A1 LA County Redev Agency Marin CCD GO-B1 Marin CCD GO-B1 Marin CCD GO-B1	5285 5286 5362 5363 5364 5388 5329 5330	13066YTZ2 544351MN6 544351MN6 702274CN9 702274CN1 7022744CN1 702274CN1 702274CN1 702274CN1 702274CN1 702274CN1 702274CN1 702274CN1 702274CN1 702274CN1 702274CN1 702274CN1 702274CN1 702274CN1 702274CN1 702274CN1 702274CN1 702274CN1 702274CN1 70227
0.00 0.00 0.00 0.005 0.005 1 1 244,684.58 244,684.58 244,684.58 2.776 2.776 1 1 10,046,148.56 10,046,148.56 2.500 2.500 1 1 1 10,046,148.56 2.500 2.500 1 1 1 1 16,037,341.84 16,037,341.84 2.500 2.500 1 1 1 2,026,028.00 1,994,491.39 2.625 2.785 1,070 658 683 3,007,440.00 2,991,939.94 2.125 2.330 1,014 497 1,981,648.00 1,948,357.92 1.376 2.805 1,759 1,549 3,044,44,20.00 3,005,227.47 3.000 2.955 1,759 1,549 2,991,999.00 3,004,894.01 1.750 1.826 1,353 1,549 2,901,700.00 2,900,000.00 2.500 1,826 1,357 1,035 2,442,101.40 2,382,673.78 4.000 <td< td=""><td></td><td>City of Pasadena City of Pasadena City of Pasadena City of Pasadena Gavilan Joint Community CLG-A1 Gavilan Joint Community CLG-A1 Gavilan Joint Community CLG-A1 LA County Redev Agency Marin CCD GO-B1 Marin CCD GO-B1</td><td>5285 5286 5362 5363 5364 5388 5329</td><td>13066YTZ2 544351MN6 544351MN6 702274CN9 702274CM1 702274</td></td<>		City of Pasadena City of Pasadena City of Pasadena City of Pasadena Gavilan Joint Community CLG-A1 Gavilan Joint Community CLG-A1 Gavilan Joint Community CLG-A1 LA County Redev Agency Marin CCD GO-B1 Marin CCD GO-B1	5285 5286 5362 5363 5364 5388 5329	13066YTZ2 544351MN6 544351MN6 702274CN9 702274CM1 702274
0.00 0.005 0.005 1 1 244,684.58 244,684.58 2.776 2.776 1 1 10,046,148.56 10,046,148.56 2.500 2.500 1 1 16,037,341.84 16,037,341.84 2.125 2.300 1,014 497 1,981,648.00 1,994,491.39 2.625 2.785 1,070 658 2,026,028.00 1,994,491.39 2.625 2.785 1,070 658 3,007,440.00 2,991,939.94 2.125 2.330 1,014 497 1,981,648.00 1,948,357.92 1,376 2.805 1,759 1,549 2,094,290.00 2,000,000.00 2.955 1,759 1,549 2,094,290.00 2,000,000.00 2.500 1,826 1,339 2,004,290.00 2,000,000.00 2.500 1,826 1,353 15,155,525.00 1,4944,910.73 2.500 2.832 1,596 1,127 2,824,217.27 2,834,051.43 1,713 1,713 1,676 670 2,001,700.00 1,952,262.78 2.000 2.894 1,357 1,035 2,564,450.00 2,500,000.00 2.900 2.899 1,512 1,158 2,556,450.00 2,500,000.00 2.900 2.899 1,512 1,158 2,556,450.00 2,500,000.00 3.338 3.338 1,456 1,249 513,725.00 500,000.00 3.235 3.235 1,091 884 2,022,080.00 500,000.00 2.620 2.619 1,566 1,492 406,220.00 400,000.00 2.620 2.619 1,566 1,492 622,170.00 600,000.00 2.895 2.895 1,636 1,492	02/07/2019	City of Pasadena City of Pasadena City of Pasadena Gavilan Joint Community CLG-A1 Gavilan Joint Community CLG-A1 Gavilan Joint Community CLG-A1 LA County Redev Agency Marin CCD GO-B1	5285 5286 5362 5363 5364 5388 5329	13066YTZ2 544351MN6 544351MN6 702274CN9 702274CM1 702274
0.00 0.00 0.00 0.005 0.005 1 1 244,684.58 244,684.58 2.776 2.776 1 1 10,046,148.56 10,046,148.56 2.500 2.500 1 1 16,037,344.84 18,037,341.84 2.500 2.500 1 1 2,026,028.00 1,994,491.39 2.625 2.785 1,070 658 2,026,028.00 1,994,491.39 2.625 2.785 1,070 658 3,007,440.00 2,991,939.94 2.125 2.330 1,014 497 1,981,648.00 1,948,357.92 1.376 2.905 1,105 693 3,144,420.00 2,991,939.94 2.125 2.330 1,014 497 1,981,648.00 1,948,357.92 1.376 2.905 1,759 1,549 2,991,899.00 3,004,894.01 1.750 1.526 1,039 273 2,991,899.00 3,004,894.01 1.750 1.526 1,039 273 2,991,899.00 2,382,673.78 4.000 2.832 1,526 1,353 15,155,528.00 14,944,910.73 2.500 2.832 1,586 1,127 2,824,217.27 2,834,051.43 1.713 <t< td=""><td>02/07/2019</td><td>City of Pasadena City of Pasadena City of Pasadena Gavilan Joint Community CLG-A1 Gavilan Joint Community CLG-A1 Gavilan Joint Community CLG-A1 LA County Redev Agency</td><td>5285 5286 5382 5363 5384</td><td>13066YTZ2 544351MN6 544351MN6 702274CN9 702274CM1 702274CM1 988079HR3 988079HS1 988079HS1 988079HT9</td></t<>	02/07/2019	City of Pasadena City of Pasadena City of Pasadena Gavilan Joint Community CLG-A1 Gavilan Joint Community CLG-A1 Gavilan Joint Community CLG-A1 LA County Redev Agency	5285 5286 5382 5363 5384	13066YTZ2 544351MN6 544351MN6 702274CN9 702274CM1 702274CM1 988079HR3 988079HS1 988079HS1 988079HT9
0.00 0.00 0.00 0.005 0.005 1 1 244,684.58 244,684.58 2.776 2.776 1 1 10,046,148.56 10,046,148.56 2.500 2.500 1 1 16,037,344.84 18,037,341.84 2.500 2.500 1 1 2,026,028.00 1,994,491.39 2.625 2.785 1,070 658 2,026,028.00 1,994,491.39 2.625 2.785 1,070 658 3,007,440.00 2,991,939.94 2.125 2.330 1,014 497 1,981,648.00 1,948,357.92 1.376 2.805 1,759 1,549 2,991,899.00 3,004,894.01 1.750 2.955 1,759 1,549 2,991,899.00 3,004,894.01 1.750 1.526 1,039 273 2,991,899.00 2,000,000.00 2.500 1,826 1,353 15,155,528.00 14,944,910.73 2.500 2.500 1,826 1,353 2,824,217.27 2,832,673.78 4.000 2.832 1,586 1,127 2,824,217.27 2,834,051.43 1.713 1.713 1,576 870 2,824,217.27 2,834,051.43 1.713 1.713	04/22/2019	City of Pasadena City of Pasadena City of Pasadena Gavilan Joint Community CLG-A1 Gavilan Joint Community CLG-A1 Gavilan Joint Community CLG-A1	5285 5286 5382 5363 5364	13066YTZ2 544351MN6 544351MN6 702274CN9 702274CM1 702274CM1 702274CM1 702274CM1 88079HR3 88079HS1
0.00 0.00 0.00 0.005 0.005 1 1 244,684.58 244,684.58 2.776 2.776 1 1 10,046,148.56 10,046,148.56 2.500 2.500 1 1 16,037,344.84 16,037,341.84 2.500 2.500 1 1 2,026,028.00 1,994,491.39 2.625 2.785 1,070 658 2,026,028.00 1,994,491.39 2.625 2.785 1,070 658 3,007,440.00 2,991,939.94 2.125 2.330 1,014 497 1,981,648.00 1,948,357.92 1.376 2.905 1,05 693 3,144,420.00 3,005,227.47 3.000 2.955 1,759 1,549 2,991,899.00 3,004,894.01 1.750 1.526 1,039 273 2,991,899.00 2,000,000.00 2.500 1,826 1,039 273 2,991,899.00 3,004,894.01 1.750 1.526 1,039 273 2,991,899.00 2,382,673.78 4.000 2.832 1,297 825 2,422,101.40 2,382,673.78 4.000 2.832 1,586 1,127 2,824,217.27 2,834,051.43 1.713 1.7	04/18/2019	City of Pasadena City of Pasadena City of Pasadena Gavilan Joint Community CLG-A1 Gavilan Joint Community CLG-A1	5285 5286 5362 5363	13066YTZ2 544351MN6 544351MN6 702274CN9 702274CM1 368079HR3
0.00 0.00 0.00 0.005 0.005 1 1 244,884.58 2244,884.58 2.776 2.776 1 1 10,046,148.56 10,046,148.56 2.500 2.500 1 1 16,037,341.84 18,037,341.84 2.500 2.500 1 1 2,026,028.00 1,994,491.39 2.625 2.785 1,070 658 3,007,440.00 2,991,939.94 2.125 2.330 1,014 497 1,981,648.00 1,948,357.92 1.376 2.805 1,759 1,549 2,991,899.00 3,004,894.01 1.750 1.526 1,039 273 2,991,899.00 3,004,894.01 1.750 1.526 1,039 273 2,991,899.00 2,000,000.00 2.500 1,826 1,353 15,155,528.00 14,944,910.73 2.500 2.500 1,826 1,353 15,155,528.00 14,944,910.73 2.500 2.832 1,596 1,127 2,824,217.27 2,832,673.76 4.000 2.832 1,596 1,127 2,824,217.27 2,834,051.43 1.713 1.713 1,576 670 2,506,450.00 2,800,000.00 2.800 2.899	04/18/2019	City of Pasadena City of Pasadena City of Pasadena Gavilan Joint Community CLG-A1	5285 5286 5362	13066YTZ2 544351MN6 544351MN6 702274CN9 702274CM1 568079HR3
0.00 0.00 0.00 0.005 0.005 1 1 244,884.58 2244,884.58 2.776 2.776 1 1 10,046,148.56 10,046,148.56 2.500 2.500 1 1 16,037,341.84 18,037,341.84 2.500 2.500 1 1 2,026,028.00 1,994,491.39 2.625 2.785 1,070 658 3,007,440.00 2,991,939.94 2.125 2.330 1,014 497 1,981,648.00 1,948,357.92 1.376 2.805 1,759 1,549 2,991,899.00 3,004,894.01 1.750 1.526 1,039 273 2,991,899.00 3,004,894.01 1.750 1.526 1,039 273 2,991,899.00 2,000,000.00 2.500 1,826 1,353 15,155,528.00 14,944,910.73 2.500 2.500 1,826 1,353 15,155,528.00 14,944,910.73 2.500 2.832 1,596 1,127 2,824,217.27 2,882,673.76 4.000 2.832 1,596 1,127 2,856,450.00 2,500,000.00 2.900 2.899 1,512 1,158 2,556,450.00 2,500,000.00 2.900 2.899 <td>04/18/2019</td> <td>City of Pasadena City of Pasadena</td> <td>5285 5286</td> <td>13066YTZ2 544351MN6 544351MN6 702274CN9 702274CM1</td>	04/18/2019	City of Pasadena City of Pasadena	5285 5286	13066YTZ2 544351MN6 544351MN6 702274CN9 702274CM1
0.00 0.00 0.00 0.005 0.005 1 1 244,884.58 2244,884.58 2.776 2.776 1 1 10,046,148.56 10,046,148.56 2.500 2.500 1 1 16,037,341.84 18,037,341.84 2.500 2.500 1 1 2,026,028.00 1,994,491.39 2.625 2.785 1,070 658 3,007,440.00 2,991,939.94 2.125 2.330 1,014 497 1,981,648.00 1,948,357.92 1.376 2.805 1,759 1,549 2,991,899.00 3,004,894.01 1.750 1.526 1,039 273 2,991,899.00 3,004,894.01 1.750 1.526 1,039 273 2,991,899.00 2,000,000.00 2.500 1,826 1,353 15,155,528.00 14,944,910.73 2.500 2.500 1,826 1,353 15,155,528.00 14,944,910.73 2.500 2.832 1,596 1,127 2,824,217.27 2,382,673.76 4.000 2.832 1,596 1,127 2,824,217.27 2,834,051.43 1.713 1.713 1,576 670 2,560,450.00 2,500,000.00 2.900 2.899	12/06/2018	City of Pasadena	5285	13066YTZ2 544351MN6 544351MN6 702274CN9
0.00 0.00 0.00 0.005 0.005 1 1 244,884.58 2244,884.58 2.776 2.776 1 1 10,046,148.56 10,046,148.56 2.500 2.500 1 1 16,037,341.84 18,037,341.84 2.500 2.625 2.785 1,070 658 2,026,028.00 1,994,491.39 2.625 2.785 1,070 658 3,007,440.00 2,991,939.94 2.125 2.330 1,014 497 1,981,648.00 1,948,357.92 1.376 2.805 1,759 1,549 2,991,899.00 3,004,894.01 1.750 1.526 1,039 273 2,991,899.00 3,004,894.01 1.750 1.526 1,353 15,155,525.00 1,826 1,353 15,155,525.00 14,944,910.73 2.500 2.500 1,826 1,353 2,442,101.40 2,382,673.76 4.000 2.832 1,566 1,127 2,824,217.27 2,834,051.43 1.713 1.713 1,576 670 2,566,450.00 2,500,000.00 2,900 2,899 1,512 1,158 2,566,450.00 2,500,000.00 2,900 2,899 1,512 1,158	12/06/2018	Oily of the Aligades wa		13066YTZ2 544351MN6 544351MN6
0.00 0.00 0.00 0.005 0.005 1 1 244,684.58 2244,684.58 2.776 2.776 1 1 10,046,148.56 10,046,148.56 2.500 2.500 1 1 16,037,341.84 18,037,341.84 2.500 2.625 2.785 1,070 658 2,026,028.00 1,994,491.39 2.625 2.785 1,070 658 3,007,440.00 2,991,939.94 2.125 2.330 1,014 497 1,981,648.00 1,948,357.92 1.376 2.805 1,759 1,549 2,991,699.00 3,004,894.01 1.750 1.526 1,039 273 2,094,290.00 2,000,000.00 2.500 2.500 1,826 1,353 15,155,525.00 14,944,910.73 2.500 2.500 1,826 1,353 15,155,525.00 14,944,910.73 2.500 2.832 1,596 1,127 2,824,217.27 2,832,673.76 4.000 2.832 1,596 1,127 2,824,217.27 2,834,051.43 1.713 1.713 1,576 670 2,566,450.00 2,500,000.00 2,900 2,899 1,512 1,158	07/12/2018	City of Los Annales CA	5247	3066YTZ2
0.00 0.00 0.00 0.005 0.005 1 1 244,684.58 2244,684.58 2.776 2.776 1 1 10,046,148.56 10,046,148.56 2.500 2.500 1 1 16,037,341.84 18,037,341.84 2.500 2.625 2.785 1,070 658 2,026,028.00 1,994,491.39 2.625 2.785 1,070 658 3,007,440.00 2,991,939.94 2.125 2.330 1,014 497 1,981,648.00 1,948,357.92 1.376 2.805 1,759 1,549 2,991,899.00 3,004,894.01 1.750 1.526 1,039 273 2,991,899.00 2,000,000.00 2.500 1,826 1,353 15,185,525.00 14,944,910.73 2.500 2.500 1,826 1,353 15,185,525.00 14,944,910.73 2.500 2.832 1,596 1,127 2,824,217.27 2,832,673.76 4.000 2.832 1,596 1,127 2,824,217.27 2,834,051.43 1.713 1,576 670 2,001,700.00 1,952,262.78 2.000 2.894 1,357 1,035	07/12/2018	City of Los Angeles CA	5246	3066YTZ2
0.00 0.00 0.00 0.005 0.005 1 1 244,884.58 2244,884.58 2.776 2.776 1 1 10,046,148.56 10,046,148.56 2.500 2.500 1 1 16,037,341.84 18,037,341.84 2.500 2.284 1 1 2,026,028.00 1,994.491.39 2.625 2.785 1,070 658 3,007,440.00 2,991,939.94 2.125 2.330 1,014 497 1,981,648.00 1,948,357.92 1.376 2.805 1,759 1,549 2,991,899.00 3,004,894.01 1.750 1.526 1,039 273 2,991,899.00 3,004,894.01 1.750 1.526 1,353 15,185,525.00 14,944,910.73 2.500 2.500 1,826 1,353 15,185,525.00 14,944,910.73 2.500 2.832 1,596 1,127 2,824,217.27 2,832,673.76 4.000 2.832 1,596 1,127 2,824,217.27 2,834,051.43 1.713 1,713 1,676 670	08/13/2018	CA Department Water Resources	5263	
0.00 0.00 0.00 0.005 0.005 1 1 244,684.58 2244,684.58 2.776 2.776 1 1 10,046,148.56 10,046,148.56 2.500 2.500 1 1 16,037,341.84 18,037,341.84 2.500 2.000 1 1 2,026,028.00 1,994,491.39 2.625 2.785 1,070 658 3,007,440.00 2,991,939.94 2.125 2.330 1,014 497 1,981,648.00 1,948,357.92 1.376 2.805 1,759 1,549 2,991,698.00 3,004,894.01 1.750 1.526 1,039 273 2,094,290.00 2,000,000.00 2.500 1,826 1,353 15,185,525.00 14,944,910.73 2.500 2.832 1,586 1,127 2,442,101.40 2,382,673.76 4.000 2.832 1,586 1,127	09/28/2016	CA Department Water Resources	5054	130667775
0.00 0.00 0.00 0.005 0.005 1 1 244,884.58 2244,884.58 2.776 2.776 1 1 10,046,148.56 10,046,148.56 2.500 2.500 1 1 16,037,341.84 16,037,341.84 2.500 2.285 1.070 658 2,026,028.00 1,994,491.39 2.625 2.785 1,070 658 3,007,440.00 2,991,939.94 2.125 2.330 1,014 497 1,981,648.00 1,948,357.92 1.376 2.805 1,759 1,549 2,991,899.00 3,004,894.01 1.750 1.526 1,039 273 2,904,290.00 2,000,000.00 2.500 1,826 1,353 15,155,525.00 14,944,910.73 2.439 1,297 825	03/29/2018	County of Alameda	5198	010878AN6
0.00 0.00 0.005 0.005 1 1 244,684.58 224,684.58 2.776 2.776 1 1 10,046,148.56 10,046,148.56 2.500 2.500 1 1 16,037,341.84 16,037,341.84 2.500 2.484 1 1 2,026,028.00 1,994,491.39 2.625 2.785 1,070 658 3,007,440.00 2,991,938.94 2.125 2.330 1,014 497 1,981,648.00 1,948,357.92 1.376 2.805 1,105 683 3,144,420.00 3,005,227.47 3.000 2,955 1,759 1,549 2,991,698.00 3,004,894.01 1,750 1,526 1,039 273 2,004,290.00 2,000,000.00 2,500 1,826 1,353 15,185,525.00 14,944,910.73 2,439 1,297 825			ds	Municipal Bonds
0.00 0.00 0.00 0.005 0.005 1 1 244,684.58 2244,684.58 2.776 2.776 1 1 10,046,148.56 10,046,148.56 2.500 2.500 1 1 16,037,341.84 18,037,341.84 2.500 2.884 1 1 2,026,028.00 1,994,491.39 2.625 2.785 1,070 658 3,007,440.00 2,991,939.94 2.125 2.330 1,014 497 1,981,648.00 1,948,357.92 1.376 2.805 1,759 1,549 2,991,698.00 3,004,894.01 1.750 1.526 1,039 273 2,904,290.00 2,000,000.00 2.500 1,826 1,353	10	Subtotal and Average 14,943,765.10	S	
0.00 0.00 0.00 0.005 0.005 1 1 244,684.58 2244,684.58 2.776 2.776 1 1 10,046,148.56 10,046,148.56 2.500 2.500 1 1 16,037,341.84 18,037,341.84 2.484 1 1 2,026,028.00 1,994,491.39 2.625 2.785 1,070 658 3,007,440.00 2,991,939.94 2.125 2.330 1,014 497 1,981,648.00 1,948,357.92 1.376 2.805 1,759 1,549 2,991,698.00 3,004,894.01 1.750 1.526 1,039 273	03/15/2018	INTL FINANCE CORP	5193	45950VLP9
0.00 0.00 0.005 0.005 1 1 244,684.58 2244,684.58 2.776 2.776 1 1 10,046,148.56 10,046,148.56 2.500 2.500 1 1 16,037,341.84 18,037,341.84 2.484 1 1 2,026,028.00 1,994,491.39 2.625 2.785 1,070 658 3,007,440.00 2,991,939.94 2.125 2.330 1,014 497 1,981,648.00 1,948,357.92 1.376 2.805 1,759 1,549 3,144,420.00 3,005,227.47 3.000 2.955 1,759 1,549	05/26/2017	INTL FINANCE CORP	5111	45950KCL2
0.00 0.00 0.00 0.005 0.005 1 1 244,984,58 2244,684,58 2.776 2.776 1 1 10,046,148,56 10,046,148,56 2.500 2.500 1 1 16,037,341,84 18,037,341,84 2.484 1 1 2,026,028,00 1,994,491,39 2,625 2,785 1,070 658 3,007,440,00 2,991,939,94 2,125 2,330 1,014 497 1,981,648,00 1,948,357,92 1,376 2,805 1,105 693	12/03/2018	INTL BK RECON & DEVELOP	5290	459058GL1
0.00 0.005 0.005 1 1 244,884.58 244,884.58 2.776 2.776 1 1 10,046,148.56 10,046,148.56 2.500 2.500 1 1 16,037,341.84 18,037,341.84 2.484 1 1 2,026,028.00 1,994,491.39 2.625 2.785 1,070 658 3,007,440.00 2,991,939.94 2.125 2.330 1,014 497	05/15/2018	INTL BK RECON & DEVELOP	5209	459058FH1
0.00 0.005 0.005 1 1 244,684.58 244,684.58 2.776 2.776 1 1 10,046,148.56 10,046,148.56 2.500 2.500 1 1 16,037,341.84 18,037,341.84 2.484 1 1 2,026,028.00 1,994,491.39 2.625 2.785 1,070 658	01/30/2018	INTERAMERI DEV	5187	4581X0CD8
0.00 0.005 0.005 1 244,684.58 244,684.58 2.776 2.776 1 10,046,148.56 10,046,148.56 2.500 1 16,037,341.84 18,037,341.84 2.484 1	05/15/2018	Inter-American Dev't Bank	5208	4581X0DB1
0.00 0.005 0.005 1 244,684.58 244,684.58 2.776 2.776 1 10,046,148.56 10,046,148.56 2.500 2.500 1 16,037,341.84 16,037,341.84 2.484 1				Supranational
0.00 0.005 244,684.58 244,684.58 2.776 10,046,148.56 10,046,148.56 2.500		Subtotal and Average 16,006,826.30	Sı	
0.00 0.00 0.00 0.005 244,684.58 244,684.58 2.776	04/24/2019	Technology Credit Union	5369	SYS5369
0.00 0.00 0.005	10/19/2018	Technology Credit Union	5310	SYS5310
	07/01/2018	Deposit Account	4912	SYS4912
5,016,739.73 5,016,739.73 5,016,739.73 2,440 2,440 1 1	05/10/2019	Community Bank of the Bay	5371	SYS5371
			sit Account	TimeCD_Deposit Account
Par Value Market Value Book Value Rate 365 Term Maturity Date	ce Date	Issuer Balance	Investment #	CUSIP

74

FY 2019 Data Portfolio Management Portfolio Details - Investments June 30, 2019

Page 7

	-	1 225	2 4 5 7		657 570 588 96	661 252 028 93	667 282 670 00		614.657.402.84	Total and Augusta		
77)6 97-	7 1,306	2.597		45,149,832.08	45,880,922.17	45,149,051.43		43,413,339.83	Subtotal and Average	Sut	
92 08/01/2023	5 1,492	3 1,765	3.136	3.030	1,992,041.72	2,078,840.00	2,000,000.00	10/01/2018	O Bond	Washington State GO Bond	8/79	838/4D0U/
14 05/15/2023	75 1,414	1,47) 2.510	2.750	1,578,728.84	1,606,034.30	1,565,000.00	05/01/2019	ā	University of California	53/0	914125458
684 05/15/2021	17 68	76	3 2.350	2.526	1,003,182.78	1,010,890.00	1,000,000.00	04/09/2019	85	University of California	5366	91412GWX9
80 05/15/2024	27 1,780	5 1,827	2.595	2.900	506,928.30	517,535.00	500,000.00	05/15/2019	8	University of California	5365	91412GQF5
	18 1,414	7 1,518	7 2.657	2.657	600,000.00	613,662.00	600,000.00	03/19/2019	Š	University of California	5353	91412HEX7
	3 1,049	7 1,153	3 2.607	2.608	250,000.00	254,240.00	250,000.00	03/19/2019	8	University of California	5352	91412HEW9
62 09/01/2019		_		2.657	1,850,468.32	1,850,684.50	1,850,000.00	06/22/2018		San Jose Evergreen	5242	798189PB6
58 09/01/2022				5,000	136,793.31	141,281.40	130,000.00	06/05/2018		San Jose Evergreen	5221	798189PE0
	-	_		5.000	239,188.48	243,880.50	230,000.00	06/05/2018		San Jose Evergreen	5220	/98189PD2
428 09/01/2020		8 819	7 2.828	2.827	285,000.00	287,191.65	285,000,00	06/05/2018		San Jose Evergreen	5219	/98189PC4
62 09/01/2019		9 453	7 2,659	2.657	1,000,000.00	1,000,370.00	1,000,000.00	06/05/2018		San Jose Evergreen	5218	08-J80196
27 08/01/2022	15 1,127	0 1,615	2.780	2.630	1,991,331.83	2,033,300.00	2,000,000.00	02/28/2018	ment Ag	San Jose Redevelopment Ag	5190	798170AE6
27 08/01/2022		0 1,617	2,830	2.630	2,982,692.35	3,049,950.00	3,000,000.00	02/26/2018	ment Ag	San Jose Redevelopment Ag	5189	790170AE6
,219 11/01/2022		7 1,372	9 2.887	2.619	867,622.04	891,362.50	875,000.00	01/29/2019	CA PUC WIR	San Fran CY&Cnty CA PUC WIR	5001	ZORAZOA TO
489 11/01/2020		2 1,039	8 2.292	2.298	100,000.00	100,389.00	100,000.00	12/28/2017	CA PUC WIR	San Fran CY&Cnty CA PUC WIR	510/	7076503114
123 11/01/2019		7 673	2 2.127	2.132	400,000.00	400,004.00	400,000.00	12/28/2017	CA PUC WTR	San Fran CY&Cnty CA PUC WTR	5165	79765R3R8
												Municipal Bonds
s to Maturity Irity Date	Term Maturity		365	Stated Rate	Book Value	Market Value	Par Value	Date	Balance	Issuer	investment #	CUSIP

Portfolio Management Portfolio Details - Cash FY 2019 Data

Page 8

June 30, 2019

CUSIP

investment #

Issuer

Average Balance

Purchase Date

Par Value

Market Value

Stated Book Value Rate

365

Days to Term Maturity

Total Cash and investments

614,657,402.84

657,353,570.80

661,252,028.93

657,570,588.96

2.157

1,025

678 0

0.00

Average Balance

Portfolio FY19 AC

PM (PRF_PM2) 7.3.0